# Oracle® Database Workspace Manager Developer's Guide





Oracle Database Workspace Manager Developer's Guide, 19c

E94792-03

Copyright © 2000, 2023, Oracle and/or its affiliates.

Primary Author: Lavanya Jayapalan

Contributors: Chuck Murray, Bill Beauregard, Ben Speckhard

This software and related documentation are provided under a license agreement containing restrictions on use and disclosure and are protected by intellectual property laws. Except as expressly permitted in your license agreement or allowed by law, you may not use, copy, reproduce, translate, broadcast, modify, license, transmit, distribute, exhibit, perform, publish, or display any part, in any form, or by any means. Reverse engineering, disassembly, or decompilation of this software, unless required by law for interoperability, is prohibited.

The information contained herein is subject to change without notice and is not warranted to be error-free. If you find any errors, please report them to us in writing.

If this is software, software documentation, data (as defined in the Federal Acquisition Regulation), or related documentation that is delivered to the U.S. Government or anyone licensing it on behalf of the U.S. Government, then the following notice is applicable:

U.S. GOVERNMENT END USERS: Oracle programs (including any operating system, integrated software, any programs embedded, installed, or activated on delivered hardware, and modifications of such programs) and Oracle computer documentation or other Oracle data delivered to or accessed by U.S. Government end users are "commercial computer software," "commercial computer software documentation," or "limited rights data" pursuant to the applicable Federal Acquisition Regulation and agency-specific supplemental regulations. As such, the use, reproduction, duplication, release, display, disclosure, modification, preparation of derivative works, and/or adaptation of i) Oracle programs (including any operating system, integrated software, any programs embedded, installed, or activated on delivered hardware, and modifications of such programs), ii) Oracle computer documentation and/or iii) other Oracle data, is subject to the rights and limitations specified in the license contained in the applicable contract. The terms governing the U.S. Government's use of Oracle cloud services are defined by the applicable contract for such services. No other rights are granted to the U.S. Government.

This software or hardware is developed for general use in a variety of information management applications. It is not developed or intended for use in any inherently dangerous applications, including applications that may create a risk of personal injury. If you use this software or hardware in dangerous applications, then you shall be responsible to take all appropriate fail-safe, backup, redundancy, and other measures to ensure its safe use. Oracle Corporation and its affiliates disclaim any liability for any damages caused by use of this software or hardware in dangerous applications.

Oracle®, Java, and MySQL are registered trademarks of Oracle and/or its affiliates. Other names may be trademarks of their respective owners.

Intel and Intel Inside are trademarks or registered trademarks of Intel Corporation. All SPARC trademarks are used under license and are trademarks or registered trademarks of SPARC International, Inc. AMD, Epyc, and the AMD logo are trademarks or registered trademarks of Advanced Micro Devices. UNIX is a registered trademark of The Open Group.

This software or hardware and documentation may provide access to or information about content, products, and services from third parties. Oracle Corporation and its affiliates are not responsible for and expressly disclaim all warranties of any kind with respect to third-party content, products, and services unless otherwise set forth in an applicable agreement between you and Oracle. Oracle Corporation and its affiliates will not be responsible for any loss, costs, or damages incurred due to your access to or use of third-party content, products, or services, except as set forth in an applicable agreement between you and Oracle.

# Contents

| _      |    | _  |   |               |
|--------|----|----|---|---------------|
| $\Box$ | rΔ | t۵ | 0 | $\overline{}$ |
|        |    | ıa | C | _             |

|      | Audience   |  | xvi  |
|------|------------|--|------|
|      | Documenta  | ation Accessibility  | xvi  |
|      | Related Do | ocuments   | xvi  |
|      | Convention | าร   | xvii |
| Part | : Con      | ceptual and Usage Information  |      |
| 1    | Introduc   | ction to Workspace Manager   |      |
|      | 1.1 Work   | kspace Manager Overview  | 1-3  |
|      | 1.1.1      | Workspace Hierarchy  | 1-4  |
|      | 1.1.2      | Using Savepoints   | 1-5  |
|      |            | 1.2.1 Design Issue: Savepoint or Child Workspace?  | 1-6  |
|      | 1.1.3      | Merging and Rolling Back Workspace Changes   | 1-7  |
|      | 1.1.4      | Resolving Conflicts Before a Merge or Refresh Operation  | 1-7  |
|      | 1.1.5      | Freezing and Unfreezing Workspaces   | 1-8  |
|      | 1.1.6      | Removing Workspaces  | 1-9  |
|      | 1.1.7      | Using Workspace Manager Events   | 1-9  |
|      | 1.1.8      | Autocommitting of Workspace Manager Operations   | 1-9  |
|      | 1.1.9      | Continually Refreshed Workspaces   | 1-10 |
|      | 1.1.10     | ·  | 1-11 |
|      | 1.1.11     | The state of the s | 1-12 |
|      | 1.1.12     | •  | 1-13 |
|      | 1.1.13     |  | 1-15 |
|      |            | sion Context Information for Workspace Manager   | 1-15 |
|      | 1.3 Lock   | Management with Workspace Manager  | 1-16 |
|      | 1.3.1      | Exclusive Locking and Row Versions   | 1-18 |
|      | 1.3.2      | Locks Taken for Workspace Manager Operations   | 1-18 |
|      |            | lege Management with Workspace Manager   | 1-24 |
|      | 1.5 Syste  | em Parameters for Workspace Manager  | 1-25 |
|      | 1.6 Impo   | ort and Export Considerations  | 1-31 |



|   | 1.7 Bulk | Loading into Version-Enabled Tables                                    | 1-33 |
|---|----------|--|------|
|   | 1.8 DDL  | Operations Related to Version-Enabled Tables                           | 1-34 |
|   | 1.9 Con  | straint Support with Workspace Manager                                 | 1-36 |
|   | 1.9.1    | Referential Integrity Support  | 1-36 |
|   | 1.9      | 9.1.1 Locking with DML Operations on Tables with Referential Integrity |      |
|   |          | Constraints  | 1-38 |
|   | 1.9.2    | Unique Constraints   | 1-39 |
|   | 1.9.3    | SET NULL Constraints   | 1-40 |
|   |          | ggers on Version-Enabled Tables  | 1-40 |
|   |          | tual Private Database Considerations                                   | 1-40 |
|   |          | pport for Table Synonyms   | 1-40 |
|   |          | aterialized View Support   | 1-41 |
|   | •        | atial and Graph Topology Support                                       | 1-41 |
|   | 1.14.1   | 1 3  | 1-42 |
|   | 1.14.2   |  | 1-42 |
|   |          | orkspace Manager Reserved Words and Characters                         | 1-42 |
|   |          | SMS_WM Subprogram Categories   | 1-43 |
|   | 1.16.1   |  | 1-43 |
|   | 1.16.2   |  | 1-44 |
|   | 1.16.3   |  | 1-46 |
|   | 1.16.4   |  | 1-46 |
|   | 1.16.5   |  | 1-46 |
|   | 1.16.6   |  | 1-47 |
|   | 1.16.7   |  | 1-47 |
|   | 1.17 Sin | nplified Examples Using Workspace Manager                              | 1-48 |
|   | 1.17.1   | Example: Marketing Budget Options                                      | 1-48 |
|   | 1.17.2   | Example: Warehouse Expansion Options                                   | 1-52 |
|   |          |  |      |
| 2 | Worksp   | pace Manager Events  |      |
|   | 2.1 List | of Workspace Manager Events  | 2-2  |
|   | 2.2 Eve  | nt Parameters  | 2-2  |
|   | 2.3 ALL  | OW_CAPTURE_EVENTS System Parameter                                     | 2-3  |
|   | 2.4 AQ   | Operations and Workspace Manager Events                                | 2-4  |
|   | 2.4.1    | Workspace Manager Event Queue Administration                           | 2-4  |
|   | 2.4.2    | Privileges and Access Control for Queues                               | 2-4  |
|   | 2.4.3    | Rule-Based Subscription  | 2-5  |
|   | 2.4.4    | Listening for Events   | 2-6  |
|   | 2.4.5    | Asynchronous Notification  | 2-6  |
|   |          |  |      |



# 3 Workspace Manager Valid Time Support

| 3.1  | Valid     | Time Support: Introduction and Example                            | 3-2  |
|------|-----------|---|------|
| 3.2  | $WM_{\_}$ | PERIOD Data Type  | 3-3  |
| 3.3  | Valid     | Time Constants  | 3-4  |
| 3.4  | API F     | Features for Valid Time Support                                   | 3-4  |
| 3.5  | Oper      | ators for Valid Time Support                                      | 3-5  |
| 3    | 3.5.1     | WM_CONTAINS   | 3-6  |
| 3    | 3.5.2     | WM_EQUALS   | 3-7  |
| 3    | 3.5.3     | WM_GREATERTHAN  | 3-8  |
| 3    | 3.5.4     | WM_INTERSECTION   | 3-8  |
| 3    | 3.5.5     | WM_LDIFF  | 3-9  |
| 3    | 3.5.6     | WM_LESSTHAN   | 3-10 |
| 3    | 3.5.7     | WM_MEETS  | 3-11 |
| 3    | 3.5.8     | WM_OVERLAPS   | 3-12 |
| 3    | 3.5.9     | WM_RDIFF  | 3-12 |
| 3.6  | Quer      | ies and DML Operations with Valid Time Support                    | 3-13 |
| 3    | 3.6.1     | Queries   | 3-13 |
| 3    | 3.6.2     | Data Manipulation (DML) Operations                                | 3-14 |
|      | 3.6       | .2.1 Update Operations  | 3-14 |
|      | 3.6       | .2.2 Insert Operations  | 3-15 |
| 3.7  | Cons      | traint Management for Valid Time Support                          | 3-16 |
| 3    | 3.7.1     | Referential Integrity Constraints                                 | 3-16 |
| 3    | 3.7.2     | Unique Constraints  | 3-16 |
| 3.8  | Lock      | ng with Valid Time Support  | 3-17 |
| 3.9  | Statio    | Data Dictionary Views Affected by Valid Time Support              | 3-17 |
| 3    | 3.9.1     | xxx_CONF Views and Valid Time Support                             | 3-17 |
| 3    | 3.9.2     | xxx_DIFF Views and Valid Time Support                             | 3-17 |
| 3    | 3.9.3     | xxx_HIST Views and Valid Time Support                             | 3-18 |
| 3    | 3.9.4     | xxx_LOCK Views and Valid Time Support                             | 3-18 |
| 3    | 3.9.5     | xxx_MW Views and Valid Time Support                               | 3-18 |
| 3.10 | Add       | ing Valid Time Support to an Existing Table                       | 3-18 |
| 3.11 | Mer       | ging and Refreshing Workspaces for Tables with Valid Time Support | 3-19 |
| П    | Ref       | erence Information  |      |
|      |           |   |      |
| DBI  | MS_       | WM Package: Reference   |      |
| 4.1  | Add_      | Topo_Geometry_Layer   | 4-4  |
| 4.2  | AddA      | sParentWorkspace  | 4-5  |
| 4.3  | Addl      | JserDefinedHint   | 4-7  |



Part

4

| 4.4  | AlterSavepoint             | 4-8  |
|------|----------------------------|------|
| 4.5  | AlterVersionedTable        | 4-9  |
| 4.6  | AlterWorkspace             | 4-12 |
| 4.7  | BeginBulkLoading           | 4-13 |
| 4.8  | BeginDDL                   | 4-15 |
| 4.9  | BeginResolve               | 4-16 |
| 4.10 | ChangeWorkspaceType        | 4-17 |
| 4.11 | CommitBulkLoading          | 4-18 |
| 4.12 | CommitDDL                  | 4-21 |
| 4.13 | CommitResolve              | 4-22 |
| 4.14 | CompressWorkspace          | 4-23 |
| 4.15 | CompressWorkspaceTree      | 4-27 |
| 4.16 | CopyForUpdate              | 4-31 |
| 4.17 | CopyWorkspace              | 4-32 |
| 4.18 | CreateSavepoint            | 4-33 |
| 4.19 | CreateWorkspace            | 4-34 |
| 4.20 | Delete_Topo_Geometry_Layer | 4-36 |
| 4.21 | DeleteSavepoint            | 4-37 |
| 4.22 | DisableVersioning          | 4-39 |
| 4.23 | EnableVersioning           | 4-42 |
| 4.24 | Export                     | 4-45 |
| 4.25 | Export_Schemas             | 4-48 |
| 4.26 | FindRICSet                 | 4-51 |
| 4.27 | FreezeWorkspace            | 4-52 |
| 4.28 | GetBulkLoadVersion         | 4-54 |
| 4.29 | GetConflictWorkspace       | 4-56 |
| 4.30 | GetDiffVersions            | 4-56 |
| 4.31 | GetLockMode                | 4-57 |
| 4.32 | GetMultiWorkspaces         | 4-57 |
| 4.33 | GetOpContext               | 4-58 |
| 4.34 | GetOriginalDDL             | 4-59 |
| 4.35 | GetPhysicalTableName       | 4-60 |
| 4.36 | GetPrivs                   | 4-61 |
| 4.37 | GetSessionInfo             | 4-61 |
| 4.38 | GetSystemParameter         | 4-63 |
| 4.39 | GetValidFrom               | 4-63 |
| 4.40 | GetValidTill               | 4-64 |
| 4.41 | GetVersion                 | 4-65 |
| 4.42 | GetWMMetadataSpace         | 4-65 |
| 4.43 | GetWorkspace               | 4-66 |
| 4.44 | GotoDate                   | 4-66 |
|      |                            |      |



| 4.45 | GotoSavepoint             | 4-68  |
|------|---------------------------|-------|
| 4.46 | GotoWorkspace             | 4-69  |
| 4.47 | GrantGraphPriv            | 4-69  |
| 4.48 | GrantPrivsOnPolicy        | 4-71  |
| 4.49 | GrantSystemPriv           | 4-72  |
| 4.50 | GrantWorkspacePriv        | 4-73  |
| 4.51 | Import                    | 4-75  |
| 4.52 | Import_Schemas            | 4-78  |
| 4.53 | Initialize_After_Import   | 4-80  |
| 4.54 | IsWorkspaceOccupied       | 4-81  |
| 4.55 | LockRows                  | 4-82  |
| 4.56 | MergeTable                | 4-84  |
| 4.57 | MergeWorkspace            | 4-86  |
| 4.58 | Move_Proc                 | 4-88  |
| 4.59 | PurgeTable                | 4-89  |
| 4.60 | RecoverAllMigratingTables | 4-90  |
| 4.61 | RecoverFromDroppedUser    | 4-91  |
| 4.62 | RecoverMigratingTable     | 4-93  |
| 4.63 | RefreshTable              | 4-94  |
| 4.64 | RefreshWorkspace          | 4-95  |
| 4.65 | RemoveAsParentWorkspace   | 4-96  |
| 4.66 | RemoveDeferredWorkspaces  | 4-98  |
| 4.67 | RemoveUserDefinedHint     | 4-99  |
| 4.68 | RemoveWorkspace           | 4-99  |
| 4.69 | RemoveWorkspaceTree       | 4-100 |
| 4.70 | RenameSavepoint           | 4-102 |
| 4.71 | RenameWorkspace           | 4-102 |
| 4.72 | ResolveConflicts          | 4-103 |
| 4.73 | RevokeGraphPriv           | 4-105 |
| 4.74 | RevokeSystemPriv          | 4-107 |
| 4.75 | RevokeWorkspacePriv       | 4-108 |
| 4.76 | RollbackBulkLoading       | 4-109 |
| 4.77 | RollbackDDL               | 4-110 |
| 4.78 | RollbackResolve           | 4-111 |
| 4.79 | RollbackTable             | 4-112 |
| 4.80 | RollbackToSP              | 4-113 |
| 4.81 | RollbackWorkspace         | 4-114 |
| 4.82 | SetCaptureEvent           | 4-115 |
| 4.83 | SetCompressWorkspace      | 4-117 |
| 4.84 | SetConflictWorkspace      | 4-118 |
| 4.85 | SetDiffVersions           | 4-119 |
|      |                           |       |



| 4-121<br>4-122<br>4-123<br>4-124<br>4-126<br>4-126<br>4-127<br>4-128<br>4-128<br>4-129<br>4-130 |
|---|
| 4-123<br>4-124<br>4-126<br>4-126<br>4-127<br>4-128<br>4-128<br>4-129<br>4-130                   |
| 4-124<br>4-126<br>4-127<br>4-128<br>4-128<br>4-129<br>4-130                                     |
| 4-126<br>4-127<br>4-128<br>4-128<br>4-129<br>4-130  |
| 4-126<br>4-127<br>4-128<br>4-128<br>4-129<br>4-130  |
| 4-127<br>4-128<br>4-128<br>4-129<br>4-130   |
| 4-128<br>4-128<br>4-129<br>4-130  |
| 4-128<br>4-129<br>4-130   |
| 4-129<br>4-130  |
| 4-130   |
|   |
| 4 4 4 4 4   |
| 4-130   |
| 4-131   |
| 4-133   |
| 4-134   |
| 4-136   |
| 5-3   |
| 5-3   |
| 5-4   |
| 5-4   |
| 5-5   |
| 5-6   |
| 5-6   |
| 5-7   |
| 5-7   |
| 5-8   |
| 5-8   |
| 5-9   |
| 5-9   |
| 5-9   |
| 5-10  |
| 5-12  |
| 5-13  |
| 5-14  |
| 5-14  |
| 5-15  |
| 5-17  |
| 5-17  |
|   |



| 5.22 | DBA_WM_VERSIONED_TABLES   | 5-17 |
|------|---------------------------|------|
| 5.23 | DBA_WM_VT_ERRORS          | 5-17 |
| 5.24 | DBA_WORKSPACE_PRIVS       | 5-18 |
| 5.25 | DBA_WORKSPACE_SAVEPOINTS  | 5-18 |
| 5.26 | DBA_WORKSPACE_SESSIONS    | 5-18 |
| 5.27 | DBA_WORKSPACES            | 5-18 |
| 5.28 | ROLE_WM_PRIVS             | 5-20 |
| 5.29 | USER_MP_GRAPH_WORKSPACES  | 5-20 |
| 5.30 | USER_MP_PARENT_WORKSPACES | 5-20 |
| 5.31 | USER_REMOVED_WORKSPACES   | 5-20 |
| 5.32 | USER_WM_CONS_COLUMNS      | 5-21 |
| 5.33 | USER_WM_CONSTRAINTS       | 5-21 |
| 5.34 | USER_WM_IND_COLUMNS       | 5-21 |
| 5.35 | USER_WM_IND_EXPRESSIONS   | 5-21 |
| 5.36 | USER_WM_LOCKED_TABLES     | 5-21 |
| 5.37 | USER_WM_MODIFIED_TABLES   | 5-21 |
| 5.38 | USER_WM_POLICIES          | 5-21 |
| 5.39 | USER_WM_PRIVS             | 5-22 |
| 5.40 | USER_WM_RIC_INFO          | 5-22 |
| 5.41 | USER_WM_TAB_TRIGGERS      | 5-22 |
| 5.42 | USER_WM_VERSIONED_TABLES  | 5-22 |
| 5.43 | USER_WM_VT_ERRORS         | 5-23 |
| 5.44 | USER_WORKSPACE_PRIVS      | 5-23 |
| 5.45 | USER_WORKSPACE_SAVEPOINTS | 5-23 |
| 5.46 | USER_WORKSPACES           | 5-23 |
| 5.47 | WM_COMPRESS_BATCH_SIZES   | 5-23 |
| 5.48 | WM_COMPRESSIBLE_TABLES    | 5-24 |
| 5.49 | WM_EVENTS_INFO            | 5-24 |
| 5.50 | WM_INSTALLATION           | 5-24 |
| 5.51 | xxx_CONF Views            | 5-25 |
| 5.52 | xxx_DIFF Views            | 5-26 |
| 5.53 | xxx_HIST Views            | 5-27 |
| 5.54 | xxx_LOCK Views            | 5-28 |
| 5.55 | xxx_MW Views              | 5-29 |
|      |                           |      |

# Part III Supplementary Information

# A Installing Workspace Manager with Custom Databases



| Workspace | e Manager E | Error Messa | ages |  |  |
|-----------|-------------|-------------|------|--|--|
| Glossary  |             |             |      |  |  |
| Index     |             |             |      |  |  |



# List of Figures

| 1-1 | Workspace Tree                                 | 1-5  |
|-----|--|------|
| 1-2 | Savepoints                                     | 1-6  |
| 1-3 | Multiparent Workspace in a Workspace Hierarchy | 1-11 |



### List of Tables

| 1-1  | Freeze Results of Procedures   | 1-9  |
|------|--|------|
| 1-2  | Name Length Guidelines for Workspace Manager                             | 1-12 |
| 1-3  | Workspace Manager Lock Modes and Data Modification Ability               | 1-17 |
| 1-4  | Operations and Incompatible Freeze Modes for Workspace Types             | 1-19 |
| 1-5  | Workspace Manager Privileges   | 1-24 |
| 1-6  | Workspace Manager System Parameters                                      | 1-26 |
| 1-7  | Workspace Manager Reserved Words and Characters                          | 1-43 |
| 1-8  | Table Management Subprograms   | 1-44 |
| 1-9  | Workspace Management Subprograms   | 1-44 |
| 1-10 | Savepoint Management Subprograms   | 1-46 |
| 1-11 | Privilege Management Subprograms   | 1-46 |
| 1-12 | Lock Management Subprograms  | 1-47 |
| 1-13 | Conflict Management Subprograms  | 1-47 |
| 1-14 | Bulk Loading Support Subprograms   | 1-48 |
| 2-1  | Workspace Manager Events   | 2-2  |
| 2-2  | Workspace Manager Event Parameters                                       | 2-2  |
| 2-3  | AQ Administrative Views for Workspace Manager                            | 2-4  |
| 3-1  | Constants for Valid Time Support   | 3-4  |
| 3-2  | API Features for Valid Time Support                                      | 3-4  |
| 3-3  | validTill Values and Intersection Result from Merge or Refresh Operation | 3-19 |
| 4-1  | Add_Topo_Geometry_Layer Procedure Parameters                             | 4-5  |
| 4-2  | AddAsParentWorkspace Procedure Parameters                                | 4-6  |
| 4-3  | AddUserDefinedHint Procedure Parameters                                  | 4-7  |
| 4-4  | AlterSavepoint Procedure Parameters                                      | 4-8  |
| 4-5  | AlterVersionedTable Procedure Parameters                                 | 4-9  |
| 4-6  | AlterWorkspace Procedure Parameters                                      | 4-12 |
| 4-7  | BeginBulkLoading Procedure Parameters                                    | 4-13 |
| 4-8  | BeginDDL Procedure Parameters  | 4-15 |
| 4-9  | BeginResolve Procedure Parameters  | 4-16 |
| 4-10 | ChangeWorkspaceType Procedure Parameters                                 | 4-17 |
| 4-11 | CommitBulkLoading Procedure Parameters                                   | 4-18 |
| 4-12 | CommitDDL Procedure Parameters   | 4-21 |
| 4-13 | CommitResolve Procedure Parameters                                       | 4-23 |
| 4-14 | CompressWorkspace Procedure Parameters                                   | 4-24 |
| 4-15 | CompressWorkspaceTree Procedure Parameters                               | 4-28 |



| 4-16 | CopyForUpdate Procedure Parameters                   | 4-31 |
|------|--|------|
| 4-17 | CopyWorkspace Procedure Parameters                   | 4-32 |
| 4-18 | CreateSavepoint Procedure Parameters                 | 4-33 |
| 4-19 | CreateWorkspace Procedure Parameters                 | 4-34 |
| 4-20 | Delete_Topo_Geometry_Layer Procedure Parameters      | 4-36 |
| 4-21 | DeleteSavepoint Procedure Parameters                 | 4-37 |
| 4-22 | DisableVersioning Procedure Parameters               | 4-40 |
| 4-23 | EnableVersioning Procedure Parameters                | 4-42 |
| 4-24 | Export Procedure Parameters                          | 4-45 |
| 4-25 | Export_Schemas Procedure Parameters                  | 4-48 |
| 4-26 | Supported Cloud Regions for Oracle Workspace Manager | 4-50 |
| 4-27 | FindRICSet Procedure Parameters                      | 4-51 |
| 4-28 | FreezeWorkspace Procedure Parameters                 | 4-53 |
| 4-29 | GetBulkLoadVersion Function Parameters               | 4-55 |
| 4-30 | GetOriginalDDL Procedure Parameters                  | 4-59 |
| 4-31 | GetPhysicalTableName Function Parameters             | 4-60 |
| 4-32 | GetPrivs Function Parameters                         | 4-61 |
| 4-33 | GetSessionInfo Procedure Parameters                  | 4-62 |
| 4-34 | GetSystemParameter Procedure Parameters              | 4-63 |
| 4-35 | GotoDate Procedure Parameters                        | 4-66 |
| 4-36 | GotoSavepoint Procedure Parameters                   | 4-68 |
| 4-37 | GotoWorkspace Procedure Parameters                   | 4-69 |
| 4-38 | GrantGraphPriv Procedure Parameters                  | 4-70 |
| 4-39 | GrantPrivsOnPolicy Procedure Parameters              | 4-71 |
| 4-40 | GrantSystemPriv Procedure Parameters                 | 4-72 |
| 4-41 | GrantWorkspacePriv Procedure Parameters              | 4-73 |
| 4-42 | Import Procedure Parameters                          | 4-75 |
| 4-43 | Import_Schemas Procedure Parameters                  | 4-78 |
| 4-44 | Supported Cloud Regions for Oracle Workspace Manager | 4-80 |
| 4-45 | Initialize_After_Import Procedure Parameters         | 4-81 |
| 4-46 | IsWorkspaceOccupied Function Parameters              | 4-82 |
| 4-47 | LockRows Procedure Parameters                        | 4-83 |
| 4-48 | MergeTable Procedure Parameters                      | 4-84 |
| 4-49 | MergeWorkspace Procedure Parameters                  | 4-86 |
| 4-50 | Move_Proc Procedure Parameters                       | 4-88 |
| 4-51 | PurgeTable Procedure Parameters                      | 4-89 |
| 4-52 | RecoverAllMigratingTables Procedure Parameters       | 4-91 |



| 4-53 | RecoverFromDroppedUser Procedure Parameters   | 4-92  |
|------|---|-------|
| 4-54 | RecoverMigratingTable Procedure Parameters    | 4-93  |
| 4-55 | RefreshTable Procedure Parameters             | 4-94  |
| 4-56 | RefreshWorkspace Procedure Parameters         | 4-95  |
| 4-57 | RemoveAsParentWorkspace Procedure Parameters  | 4-97  |
| 4-58 | RemoveWorkspace Procedure Parameters          | 4-98  |
| 4-59 | RemoveUserDefinedHint Procedure Parameters    | 4-99  |
| 4-60 | RemoveWorkspace Procedure Parameters          | 4-100 |
| 4-61 | RemoveWorkspaceTree Procedure Parameters      | 4-101 |
| 4-62 | RenameSavepoint Procedure Parameters          | 4-102 |
| 4-63 | RenameWorkspace Procedure Parameters          | 4-103 |
| 4-64 | ResolveConflicts Procedure Parameters         | 4-103 |
| 4-65 | RevokeGraphPriv Procedure Parameters          | 4-106 |
| 4-66 | RevokeSystemPriv Procedure Parameters         | 4-107 |
| 4-67 | RevokeWorkspacePriv Procedure Parameters      | 4-108 |
| 4-68 | RollbackBulkLoading Procedure Parameters      | 4-109 |
| 4-69 | RollbackDDL Procedure Parameters              | 4-110 |
| 4-70 | RollbackResolve Procedure Parameters          | 4-111 |
| 4-71 | RollbackTable Procedure Parameters            | 4-112 |
| 4-72 | RollbackToSP Procedure Parameters             | 4-113 |
| 4-73 | RollbackWorkspace Procedure Parameters        | 4-114 |
| 4-74 | SetCaptureEvent Procedure Parameters          | 4-116 |
| 4-75 | SetCompressWorkspace Procedure Parameters     | 4-117 |
| 4-76 | SetConflictWorkspace Procedure Parameters     | 4-118 |
| 4-77 | SetDiffVersions Procedure Parameters          | 4-119 |
| 4-78 | SetLockingON Procedure Parameters             | 4-121 |
| 4-79 | SetMultiWorkspaces Procedure Parameters       | 4-122 |
| 4-80 | SetSystemParameter Procedure Parameters       | 4-123 |
| 4-81 | SetTriggerEvents Procedure Parameters         | 4-125 |
| 4-82 | SetValidTime Procedure Parameters             | 4-126 |
| 4-83 | SetValidTimeFilterON Procedure Parameters     | 4-127 |
| 4-84 | SetWorkspaceLockModeOFF Procedure Parameters  | 4-131 |
| 4-85 | SetWorkspaceLockModeON Procedure Parameters   | 4-132 |
| 4-86 | UnfreezeWorkspace Procedure Parameters        | 4-134 |
| 4-87 | UnlockRows Procedure Parameters               | 4-134 |
| 4-88 | UseDefaultValuesForNulls Procedure Parameters | 4-136 |
| 5-1  | Columns in the xxx_CONF Views                 | 5-25  |



| 5-2 | Columns in the xxx_DIFF Views | 5-26 |
|-----|-------------------------------|------|
| 5-3 | Columns in the xxx_HIST Views | 5-28 |
| 5-4 | Columns in the xxx_LOCK Views | 5-29 |
| 5-5 | Columns in the xxx MW Views   | 5-29 |



# **Preface**

Oracle Database Workspace Manager Developer's Guide describes Oracle Workspace Manager, often referred to as Workspace Manager, which enables applications to create workspaces and group different versions of table row values in different workspaces.

- Audience
- Documentation Accessibility
- Related Documents
- Conventions

### **Audience**

Oracle Database Workspace Manager Developer's Guide is intended for application designers and developers. It is assumed that you have some experience programming in PL/SQL.

# **Documentation Accessibility**

For information about Oracle's commitment to accessibility, visit the Oracle Accessibility Program website at http://www.oracle.com/pls/topic/lookup?ctx=acc&id=docacc.

#### **Access to Oracle Support**

Oracle customers that have purchased support have access to electronic support through My Oracle Support. For information, visit <a href="http://www.oracle.com/pls/topic/lookup?ctx=acc&id=info">http://www.oracle.com/pls/topic/lookup?ctx=acc&id=trs</a> if you are hearing impaired.

# **Related Documents**

For more information about using this product in a development environment, see the following documents:

- Oracle Call Interface Programmer's Guide
- Oracle Database Concepts
- Oracle Database PL/SQL Language Reference



# Conventions

The following text conventions are used in this document:

| Convention | Meaning  |
|------------|--|
|            |  |
| boldface   | Boldface type indicates graphical user interface elements associated with an action, or terms defined in text or the glossary.         |
| italic     | Italic type indicates book titles, emphasis, or placeholder variables for which you supply particular values.                          |
| monospace  | Monospace type indicates commands within a paragraph, URLs, code in examples, text that appears on the screen, or text that you enter. |



# Part I

# Conceptual and Usage Information

This document has three parts:

- Part I provides conceptual and usage information about Workspace Manager.
- Reference Information provides reference information about the Workspace Manager PL/SQL API (DBMS\_WM package) and static data dictionary views.
- Supplementary Information provides supplementary information (appendixes and a glossary).

Part I is organized for efficient learning about Workspace Manager. It covers basic concepts and techniques first, and proceeds to more advanced material (such as Workspace Manager events and valid time support). Part I contains the following chapters:

- Introduction to Workspace Manager
  - Oracle Workspace Manager, often referred to as Workspace Manager, provides an infrastructure that enables applications to create workspaces and group different versions of table row values in different workspaces.
- Workspace Manager Events
  - Certain applications may be interested in knowing what Workspace Manager operations are being performed and may want to take some actions based on that. Several types of Workspace Manager operations can be captured as events.
- Workspace Manager Valid Time Support
  - This chapter describes the support for valid time, also known as effective dating, with version-enabled tables.



1

# Introduction to Workspace Manager

Oracle Workspace Manager, often referred to as Workspace Manager, provides an infrastructure that enables applications to create workspaces and group different versions of table row values in different workspaces.

Users are permitted to create new versions of data to update, while maintaining a copy of the old data. The ongoing results of the activity are stored persistently, assuring concurrency and consistency.

Applications that can benefit from Workspace Manager typically do one or more of the following operations:

 Manage a collection of updates and insertions as a unit before incorporating them into production data

You can review changes and roll back undesirable ones before making the changes public. Until you make the changes public, they are invisible to other users of the database, who will access only the regular production data. You can organize the changes in a simple set of workspaces or in a complex workspace hierarchy. A typical example might be a life sciences application in which Workspace Manager supports the discovery and quality assurance (QA) processes by managing a collection of updates before they are merged with the production data.

Support a collaborative development effort

A team can share access to a collection of updates and insertions for a collaborative project. Workspace privileges control access to a workspace and its operations, and you can restrict workspace access to single-writer, read-only, or no access. Workspace locks prevent update conflicts between projects in separate workspaces. A typical example might be an application to design an engineering project, in which multiple subprojects are concurrently developed in separate workspaces.

 Use a common data set to create multiple scenarios for what-if analyses or multiple editions of data for publication

You can organize changes in workspaces to view them in the context of the whole database, but without requiring that you actually copy data between tables. Different users can make simultaneous changes to the same row, and you can detect and resolve conflicts. A typical example might be a telecommunications application in which you create multiple cell phone coverage scenarios to find the optimal design.

Keep a history of changes to data

You can navigate workspaces and row versions to view the database as of a particular milestone or point in time. You can roll back changes to a row or table in a workspace to a milestone. A typical example might be a land information management application where Workspace Manager supports regulatory requirements by maintaining a history of all changes to land parcels.

Workspace Manager is also useful in managing *long-transaction* scenarios, where complex, long-duration database transactions can take days to complete, and multiple users must access the same database.

This chapter explains concepts and operations that you must understand to use Workspace Manager. For complete examples of Workspace Manager, see Simplified Examples Using Workspace Manager. However, you may want to read the rest of this chapter first, to understand the concepts that the examples illustrate.

#### Note:

Workspace Manager is installed by default in the Oracle seed database and any database created using the Database Configuration Assistant (DBCA). To use Workspace Manager in any other Oracle database, you must first perform the installation procedure described in Installing Workspace Manager with Custom Databases.

#### Workspace Manager Overview

Workspace Manager enables you to **version-enable** one or more user tables in the database. When a table is version-enabled, all rows in the table can support multiple versions of the data.

- Session Context Information for Workspace Manager
   Users perform Workspace Manager operations within a standard Oracle session.
- Lock Management with Workspace Manager
- Privilege Management with Workspace Manager
  Workspace Manager provides a set of privileges that are separate from standard
  Oracle database privileges.
- System Parameters for Workspace Manager
   Workspace Manager provides a set of system parameters that allow a user with
   the WM\_ADMIN system privilege to enforce global Workspace Manager-specific
   settings for the database.
- Import and Export Considerations

Workspace Manager supports the import and export of version-enabled tables in any of the following ways: a full database import and export, an import and export that only includes the schemas required by Workspace Manager, or a workspace-level import and export through Workspace Manager procedures.

Bulk Loading into Version-Enabled Tables

You can use SQL\*Loader to perform bulk loading into version-enabled tables, but you must also call some special Workspace Manager procedures, and some restrictions apply.

DDL Operations Related to Version-Enabled Tables

To perform DDL (data definition language) operations on a version-enabled table, you must use special Workspace Manager procedures before and after the DDL operations, and you must specify the name of a special table created by Workspace Manager.

- Constraint Support with Workspace Manager
  - This section describes Workspace Manager considerations relating to the use of database constraints.
- Triggers on Version-Enabled Tables

Version-enabled tables can have triggers defined; however, the following considerations and restrictions apply.



#### Virtual Private Database Considerations

You can use Workspace Manager in conjunction with the Oracle Virtual Private Database (VPD) technology.

#### Support for Table Synonyms

For any Workspace Manager procedure or function input parameter that calls for a table name, you can instead specify a synonym.

#### Materialized View Support

This section describes considerations for using Workspace Manager with materialized views.

#### Spatial and Graph Topology Support

This section describes special considerations and techniques for using Workspace Manager with tables in Oracle Spatial and Graph topologies,

#### Workspace Manager Reserved Words and Characters

Because Workspace Manager creates internal objects using its own naming conventions, you must avoid some words and characters in the names for certain kinds objects.

#### DBMS\_WM Subprogram Categories

The Workspace Manager application programming interface (API) consists of PL/SQL subprograms (procedures and functions) in a single PL/SQL package named DBMS WM.

#### Simplified Examples Using Workspace Manager

This topic presents two simplified examples of using Workspace Manager to try out some scenarios and select one of them.

# 1.1 Workspace Manager Overview

Workspace Manager enables you to **version-enable** one or more user tables in the database. When a table is version-enabled, all rows in the table can support multiple versions of the data.

The versioning infrastructure is not visible to the users of the database, and application SQL statements for selecting, inserting, modifying, and deleting data continue to work in the usual way with version-enabled tables, although you cannot update a primary key column value in a version-enabled table. (Workspace Manager implements these capabilities by maintaining system views and creating INSTEAD OF triggers, as explained in Infrastructure for Version-Enabling of Tables; however, application developers and users do not need to see or interact with the views and triggers.)

After a table is version-enabled, users in a workspace automatically see the correct version of the record in which they are interested. If you no longer need a table to be version-enabled, you can disable versioning for the table.

A **workspace** is a virtual environment that one or more users can share to make changes to the data in the database. A workspace logically groups collections of new row versions from one or more version-enabled tables, and isolates these versions until they are explicitly merged with production data or discarded, thus providing maximum concurrency. Users can perform a variety of operations involving workspaces: go to, create, refresh, merge, roll back, remove, compress, alter, and other operations.

Users in a workspace always see a transactionally consistent view of the entire database; that is, they see changes made in their current workspace plus the rest of the data in the database as it existed either when the workspace was created or when the workspace was most recently refreshed with changes from the parent workspace. (Workspace hierarchy and parent and child workspaces are explained in Workspace Hierarchy.)



Workspace Manager automatically detects **conflicts**, which are differences in data values resulting from changes to the same row in a workspace and its parent workspace. You must resolve conflicts before merging changes from a workspace into its parent workspace. You can use workspace locks to avoid conflicts.

**Savepoints** are points in the workspace to which row changes in version-enabled tables can be rolled back, and to which users can go to see the database as it existed at that point. Savepoints are usually created in response to a business-related milestone, such as the completion of a design phase or the end of a billing period. (For more information about savepoints, see Using Savepoints.)

The **history option** enables you to timestamp changes made to all rows in a version-enabled table and to save a copy of either all changes or only the most recent changes to each row. If you keep all changes (specifying the "without overwrite" history option) when version-enabling a table, you keep a persistent history of all changes made to all row versions, and enable users to go to any point in time to view the database as it existed from the perspective of that workspace.

Workspace Manager provides a comprehensive PL/SQL API that you can add to new and existing applications to manage workspaces, savepoints, history information, privileges, access modes, and Workspace Manager locks, and to detect and resolve conflicts. You can also perform many of these operations using the Oracle Enterprise Manager graphical user interface.

Another database object created by Workspace Manager is a database-wide system table that maps row versions to workspaces. This table is not visible to users.

- Workspace Hierarchy
- Using Savepoints
- Merging and Rolling Back Workspace Changes
- Resolving Conflicts Before a Merge or Refresh Operation
- Freezing and Unfreezing Workspaces
- Removing Workspaces
- Using Workspace Manager Events
- Autocommitting of Workspace Manager Operations
- Continually Refreshed Workspaces
- Multiparent Workspaces
- Infrastructure for Version-Enabling of Tables
- Creation of Row Versions and Historical Copies
- Workspace Manager Schema, Metadata, and Package

### 1.1.1 Workspace Hierarchy

There can be a hierarchy of workspaces in the database. For example, a workspace can be a parent to one or more workspaces (child workspaces). By default, when a workspace is created, it is created from the topmost, or LIVE, database workspace. (Workspace names are case-sensitive, and the workspace name of the live database is spelled LIVE. The length of a workspace name must not exceed 30 characters, and the depth of the workspace hierarchy must not exceed 30 levels.) Users are included in a workspace by a GotoWorkspace operation.



Figure 1-1 shows a hierarchy of workspaces. Workspace1 and Workspace4 were formed off the LIVE database workspace; Workspace2 and Workspace3 were formed off Workspace1, and Workspace5 was formed off Workspace4. After Workspace1 was created, a user executed a GotoWorkspace operation specifying Workspace1, and then executed CreateWorkspace operations to create Workspace2 and Workspace3. A comparable sequence was followed with Workspace4 and Workspace5.

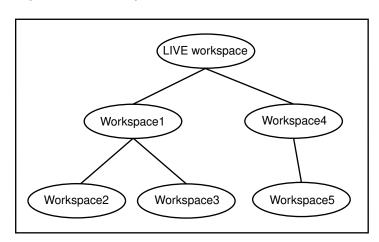


Figure 1-1 Workspace Tree

See also Design Issue: Savepoint or Child Workspace? for a discussion of design issues in deciding whether to create a child workspace or a savepoint for certain needs

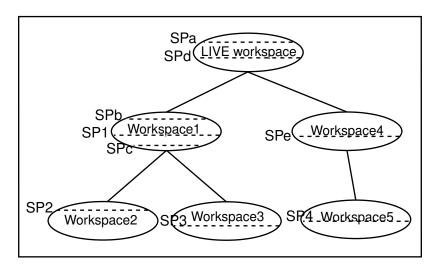
### 1.1.2 Using Savepoints

A savepoint is a point in the workspace to which data changes can be rolled back. Workspace Manager accomplishes the rollback by deleting the row versions that contain the unwanted changes.

An **explicit savepoint** is a savepoint that you create and name. You can later roll back changes in version-enabled tables to the savepoint, or you can go to the savepoint to view the state of the entire database (including versioned rows) at the time the savepoint was created. In Figure 1-2, SP1, SP2, SP3, and SP4 are explicit savepoints that were created in the workspaces indicated. (Savepoints are indicated by dashed lines in Figure 1-2.)



Figure 1-2 Savepoints



In addition, **implicit savepoints** are created automatically whenever a new workspace is created. An implicit savepoint is needed so that the users in the child workspace get a view of the database that is frozen at the time of the workspace creation. Thus, in Figure 1-2 two implicit savepoints (SPa and SPd) are created in the LIVE workspace corresponding to Workspace1 and Workspace4 creation; two implicit savepoints (SPb and SPc) are created in Workspace1 corresponding to Workspace2 and Workspace3 creation; and one implicit savepoint (SPe) is created in Workspace4 corresponding to Workspace5 creation.

Workspace Manager uses the name LATEST to designate a logical savepoint that refers to the latest version in the workspace. LATEST is often the default when a savepoint is an optional parameter for a DBMS WM subprogram (procedure or function).

A **removable savepoint** is a savepoint that can be deleted by the CompressWorkspace, CompressWorkspaceTree, and DeleteSavepoint procedures. A savepoint is removable if either of the following applies:

- It is an explicit savepoint.
- It is an implicit savepoint that does not have any child dependencies.
- Design Issue: Savepoint or Child Workspace?

### 1.1.2.1 Design Issue: Savepoint or Child Workspace?

A Workspace Manager design issue that you may face is whether to create a savepoint or a child workspace to "save" a project at a given point. Both a savepoint and a child workspace allow you to group a set of changes, compare changes in different row versions, and roll back a set of changes. However, creating a savepoint enables you to continue to make changes in the same workspace, and it allows other users in the workspace immediate access to the changes. (Changes in another workspace are not visible to users until the current workspace is refreshed or merged.) Creating a savepoint also makes it convenient to archive a set of changes, to which you can later roll back.

On the other hand, creating a child workspace is convenient for providing an isolated environment in which a complex set of changes can be made, completely removed

from the parent workspace (for example, the production data). If you want to set up an independent environment for a scenario, and if regular users in the parent workspace do not need access to this scenario's data, you probably want to create a child workspace instead of simply creating a savepoint in the parent workspace.

### 1.1.3 Merging and Rolling Back Workspace Changes

Workspaces can be merged or rolled back.

Merging a workspace involves applying changes made in a child workspace to its parent workspace, after which the child workspace is removed. To merge a workspace, use the MergeWorkspace procedure.

Rolling back a workspace involves deleting either all data changes (row versions) made in the workspace or all changes made after an explicit savepoint.

- To roll back all changes made in the workspace, use the RollbackWorkspace procedure.
- To roll back changes made in the workspace after a savepoint, use the RollbackToSP procedure.



You cannot roll back to a savepoint if any implicit savepoints were created since the specified savepoint, unless you first merge or remove the descendent workspaces that caused the implicit savepoints to be created. For example, referring to the figure in Using Savepoints, the user in Workspace1 cannot roll back to savepoint SP1 until Workspace3 (which caused implicit savepoint SPc to be created) is merged or removed.

A workspace cannot be rolled back when it has open database transactions. Rollback of a workspace leaves behind the workspace structure for future use; only the data in the workspace is deleted. (To completely remove a workspace, use the RemoveWorkspace procedure, as described in Removing Workspaces.)

### 1.1.4 Resolving Conflicts Before a Merge or Refresh Operation

When a child workspace is merged, the row changes in the child workspace are incorporated in its parent workspace; and when a child workspace is refreshed, row changes in the parent workspace are incorporated in the child workspace. When a row is changed in both the child and parent workspace, a data conflict is created. Conflicts are automatically detected when a merge or refresh operation is requested, and they are presented to the user in conflict (xxx\_CONF) views. There is one conflict view for each table, as described in xxx\_CONF Views. This view lists the column values of the rows in the two workspaces involved in the conflict.

You must resolve conflicts manually by setting the workspace conflict context for the session and then using the ResolveConflicts procedure. For each conflict you can choose to keep the row from the child workspace, the row from the parent workspace, or the common base row (that is, no change: keep the original data values for the row). You must resolve the conflicts before you can perform a merge (MergeWorkspace) or refresh (RefreshWorkspace) operation.



The **base row** is the currently visible row at the time of the first update or delete operation in the child workspace. In the case of an insert operation, the base row does not exist, except if the inserted row was previously deleted in an ancestor version of a parent workspace, the base row is that deleted row. The **parent row** is the currently visible row in the parent workspace at the time of the conflict resolution, and the **child row** is the currently visible row in the child workspace at the time of the conflict resolution.

Absence of data is not a conflict. In these cases, you can use the xxx\_DIFF view (described in xxx\_DIFF Views) to detect a change in one workspace when there is no row or no change to the row in the other workspace.

The general process for resolving conflicts is as follows:

- Use the GotoWorkspace or SetConflictWorkspace procedure to set the workspace conflict context for the session.
- Examine the xxx\_CONF views (described in xxx\_CONF Views) to see what conflicts exist.
- 3. Execute the BeginResolve procedure.
- **4.** Execute the ResolveConflicts procedure as often as needed: once for each affected combination of table and workspace.
- **5.** After resolving all conflicts, execute one of the following procedures:
  - CommitResolve if you want to make permanent all changes from the
    preceding step. (However, the changes are not made permanent in the
    database until you perform a standard database commit operation and
    execute the MergeWorkspace or RefreshWorkspace procedure, as described
    in the next step.)
  - RollbackResolve to discard all changes from the preceding step. (If you discard all changes, do not perform the next step.)
- **6.** Perform a standard database commit operation and execute the MergeWorkspace or RefreshWorkspace procedure.

### 1.1.5 Freezing and Unfreezing Workspaces

You can control read and write access to a workspace by freezing and unfreezing the workspace. If a workspace is frozen, the ability of users to access the workspace and to make changes to rows in version-enabled tables is restricted. You can freeze a workspace in any of the following modes: no access, read-only, and one writer only (1WRITER).

To make a workspace frozen, use the FreezeWorkspace procedure. To make a frozen workspace not frozen, use the UnfreezeWorkspace procedure.

In addition, some procedures automatically freeze one or more workspaces. Table 1-1 lists these procedures, the workspaces affected, and the mode in which the workspaces are frozen. (For explanations of the mode values, see the FreezeWorkspace procedure description in DBMS\_WM Package: Reference .)



Table 1-1 Freeze Results of Procedures

| Due continue          | Wadanaa and Mada  |
|-----------------------|---|
| Procedure             | Workspace and Mode  |
| BeginResolve          | Specified workspace: 1WRITER  |
| MergeWorkspace        | Specified workspace: NO_ACCESS  |
|                       | Parent workspace: READ_ONLY   |
| CompressWorkspace     | Specified workspace: NO_ACCESS (Also, checks to ensure that there are no sessions on savepoints other than LATEST.) |
| CompressWorkspaceTree | Specified workspace: NO_ACCESS (Also, checks to ensure that there are no sessions on savepoints other than LATEST.) |
| CreateSavepoint       | Specified workspace: READ_ONLY  |
| DeleteSavepoint       | Specified workspace: NO_ACCESS  |
| CreateWorkspace       | Specified workspace: READ_ONLY  |
| RemoveWorkspace       | Specified workspace: NO_ACCESS  |
| RefreshWorkspace      | Specified workspace: READ_ONLY  |
|                       | Parent workspace: READ_ONLY   |
| RollbackResolve       | Specified workspace: 1WRITER  |
| RollbackWorkspace     | Specified workspace: NO_ACCESS  |

# 1.1.6 Removing Workspaces

A workspace can be removed with the RemoveWorkspace procedure. RemoveWorkspace rolls back the data in a workspace and then deletes the workspace structure. An entire tree of workspaces can be removed with the RemoveWorkspaceTree procedure. This will remove the workspace and all its descendant workspaces. A workspace cannot be removed when it has users in it.

### 1.1.7 Using Workspace Manager Events

Several types of Workspace Manager operations can be captured as events, and can be communicated to applications through the Oracle Advanced Queuing (AQ) framework. Messaging features provided by AQ, such as asynchronous notification, persistence, propagation, access control, history, and rule-based subscription, can be used for Workspace Manager events.

Support for Workspace Manager events includes the <code>ALLOW\_CAPTURE\_EVENTS</code> Workspace Manager system parameter, the <code>SetCaptureEvent</code> procedure, and the <code>WM\_EVENTS\_INFO</code> metadata view.

Workspace Manager Events describes Workspace Manager events and explains how to use them in applications.

# 1.1.8 Autocommitting of Workspace Manager Operations

Many Workspace Manager operations are by default executed as autonomous database transactions that will be committed when they finish. That is, each such transaction is an independent transaction that is called from within the current database transaction, leaves the context of the calling transaction, performs the Workspace Manager operation and then

automatically commits it, and then returns to the calling transaction's context and continues with that transaction. Workspace Manager ( $DBMS\_WM$ ) subprograms that operate in this way have an optional  $auto\_commit$  parameter, which has a default value of TRUE.

For example, the CompressWorkspace procedure by default starts an autonomous transaction, compresses the workspace, commits the compression operation, and returns to the calling transaction's context, where the current database transaction continues.

However, if you want such subprograms not to start an autonomous transaction, but instead to execute in the context of the calling transaction, you can specify the <code>auto\_commit</code> parameter with a value of <code>FALSE</code>. In this case, the Workspace Manager operation is executed as part of the current database transaction; and if there is no current open transaction, the Workspace Manager operation starts a new transaction. In either case, the Workspace Manager operation does not take effect until that transaction ends with a commit operation. For example, if you call the <code>CompressWorkspace</code> procedure with the <code>auto\_commit</code> parameter specified as <code>FALSE</code>, the workspace is not compressed until the transaction is committed; and if the transaction is rolled back, the workspace is not compressed.

Note that if you specify FALSE for the auto\_commit parameter, you must remember to commit or roll back the transaction explicitly.

If the auto\_commit parameter value is TRUE and any open transactions exist, the following considerations apply:

- For the CompressWorkspace and CompressWorkspaceTree procedures, an exception is raised if there is any open transaction.
- For all other Workspace Manager procedures, an exception is raised if there is an open transaction in a parent or child workspace of any table that needs to be modified.

### 1.1.9 Continually Refreshed Workspaces

A **continually refreshed workspace** is a workspace that is automatically refreshed from its parent workspace whenever data changes are committed in the parent workspace or are merged into the parent workspace from another child workspace. You do not need to call the RefreshWorkspace procedure for a continually refreshed workspace.

Any workspace in a branch of the workspace tree can be continually refreshed. A child workspace can be a continually refreshed workspace, regardless of whether its parent workspace is continually refreshed. However, if a parent workspace is a continually refreshed workspace, its child workspaces must also be continually refreshed.

To create a continually refreshed workspace, specify TRUE for the <code>isrefreshed</code> parameter in the call to the <code>CreateWorkspace</code> procedure. See the Usage Notes for the <code>CreateWorkspace</code> procedure for rules that apply to the creation of a continually refreshed workspace.

To change a workspace that is not continually refreshed to be continually refreshed, use the ChangeWorkspaceType procedure.

If a workspace is not continually refreshed, you must call the RefreshWorkspace procedure whenever you want to ensure that data changes in its parent workspace are visible in the workspace.



### 1.1.10 Multiparent Workspaces

A **multiparent workspace** is a child workspace that has two or more parent workspaces. A workspace is initially created with a single parent workspace. However, if the need arises, you can add other workspaces as parent workspaces to an existing workspace, thus making it a multiparent workspace. The multiparent workspace can see data from all of its parent workspaces and their ancestor workspaces, and it can be merged with and refreshed from its parent workspaces.

Figure 1-3 shows the same hierarchy of workspaces in Figure 1-1, except that Workspace3 is now a multiparent workspace with two parent workspaces: Workspace1 and Workspace4.

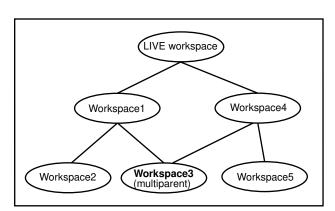


Figure 1-3 Multiparent Workspace in a Workspace Hierarchy

A multiparent workspace is also called a **multiparent leaf workspace**. Thus, in Figure 1-3, Workspace3 is a multiparent leaf workspace. The nearest common ancestor of all parent workspaces of a multiparent lead workspace is called the **multiparent root workspace**. In Figure 1-3, the LIVE workspace is the multiparent root workspace of Workspace3. All of the workspaces in the directed acyclic graph (DAG) formed as a result of adding parent workspaces as parents of a leaf workspace are called **multiparent graph workspaces**. In Figure 1-3, Workspace1, Workspace4, and Workspace3 are the multiparent graph workspaces.

Multiparent workspaces are allowed only if the <code>ALLOW\_MULTI\_PARENT\_WORKSPACE</code> Workspace Manager system parameter is set to <code>ON</code>. In addition, for a continually refreshed workspace to be a multiparent workspace, the <code>CR\_WORKSPACE\_MODE</code> Workspace Manager system parameter must be set to <code>PESSIMISTIC\_LOCKING</code>; and for a workspace that is not continually refreshed to be a multiparent workspace, the <code>NONCR\_WORKSPACE\_MODE</code> Workspace Manager system parameter must be set to <code>PESSIMISTIC\_LOCKING</code>. For information about Workspace Manager system parameters, see <code>System Parameters</code> for Workspace Manager.

To create a multiparent workspace, use the AddAsParentWorkspace procedure. To remove a workspace as a parent of a multiparent workspace, use the RemoveAsParentWorkspace procedure. To grant and revoke privileges on multiparent graph workspaces, use the GrantGraphPriv and RevokeGraphPriv procedures, respectively. These procedures are described in DBMS\_WM Package: Reference .

Workspace Manager provides the following static data dictionary views (described in Workspace Manager Static Data Dictionary Views ) to store information about multiparent workspaces:



- USER\_MP\_GRAPH\_WORKSPACES and ALL\_MP\_GRAPH\_WORKSPACES contain information about multiparent graph workspaces.
- USER\_MP\_PARENT\_WORKSPACES and ALL\_MP\_PARENT\_WORKSPACES contain information about parent workspaces of multiparent leaf workspaces.

### 1.1.11 Infrastructure for Version-Enabling of Tables

When you version-enable a table using the EnableVersioning procedure, Workspace Manager automatically performs operations and creates data structures that are invisible to non-DBA users, but that permit Workspace Manager to function. Some of the information maintained by Workspace Manager is stored in the static data dictionary views described in Workspace Manager Static Data Dictionary Views , and some is stored in system data structures not accessible by users.

When a table is version-enabled, Workspace Manager renames the table to <table-name>\_LT, and it adds several columns to this table to store versioning metadata. The added columns have names starting with WM\_: WM\_VERSION, WM\_CREATETIME, WM\_RETIRETIME, WM\_NEXTVER, WM\_DELSTATUS, and WM\_LTLOCK.

Note that users and applications should not specify the <table-name>\_LT table in SQL statements; they should continue to specify the original table name (<table-name>). (If you ever need to find the name of the <table\_name>\_LT table associated with a version-enabled table, or if you want to find out if a table is version-enabled by checking for the existence of a <table\_name>\_LT table, use the GetPhysicalTableName function.)

Workspace Manager also creates a view on the original table (<table-name>), as well as INSTEAD OF triggers on the view for insert, update, and delete operations. When an application executes a statement to insert, update, or delete data in a version-enabled table, the appropriate INSTEAD OF trigger performs the actual operation. When the view is accessed, it uses the workspace metadata to show only the row versions relevant to the current workspace of the user.

Because Workspace Manager uses the original object name when it creates infrastructure objects, the effective maximum length of the name for some kinds of objects is shorter than the maximum permitted by Oracle Database. The database can be defined to support either 30 or 128 character identifiers based on the database's compatible setting. If the compatibility setting is >= 12.2 then the identifier length (<DB-identifier-length>) is 128; otherwise, it is 30. The specific object length restrictions are expressed as an offset of (a value to be subtracted from) that <DB-identifier-length> value.

Table 1-2 provides guidelines for the maximum name length for version-enabled tables and related objects. (See also the information in Workspace Manager Reserved Words and Characters about reserved words and characters for certain names.)

**Table 1-2** Name Length Guidelines for Workspace Manager

| Type of Object | Maximum Name Length in Characters   |
|----------------|---|
| Table          | <db-identifier-length> - 5</db-identifier-length>   |
| Column         | <db-identifier-length> - 2</db-identifier-length>   |
| Index          | <db-identifier-length> (<db-identifier-length> — 4 if the index is created or altered between calls to the BeginDDL and CommitDDL procedures)</db-identifier-length></db-identifier-length> |



Table 1-2 (Cont.) Name Length Guidelines for Workspace Manager

| Type of Object | Maximum Name Length in Characters  |
|----------------|--|
| Trigger        | <db-identifier-length></db-identifier-length>  |
| Constraint     | <db-identifier-length> (<db-identifier-length> - 4 if the constraint is created or altered between calls to the BeginDDL and CommitDDL procedures)</db-identifier-length></db-identifier-length> |

Workspace Manager does not support SQL MERGE statement (any use), or the RETURNING clause with INSERT or UPDATE statements, on version-enabled tables. The RETURNING clause restriction is caused by the fact that Workspace Manager creates views with INSTEAD OF triggers on version-enabled tables, and Oracle Database does not support the RETURNING clause on views that have INSTEAD OF triggers defined on them.

# 1.1.12 Creation of Row Versions and Historical Copies

This section describes the process by which Workspace Manager creates new row versions and maintains historical copies of old versions.

A new row version is created in a version-enabled table when you do either of the following:

- Create an explicit savepoint in the current workspace, and update the row.
- Create a child workspace (using the CreateWorkspace procedure) under the current workspace, thus creating an implicit savepoint in the current workspace; execute the GotoWorkspace procedure to go to the child workspace; and update the row.

Any subsequent update of the current row overwrites the current row version, unless history is enabled on the table or another savepoint is created.

- If history is enabled without overwrite (VIEW\_WO\_OVERWRITE), each update of the current row version creates a full copy of the current row version with the changes and with a timestamp based on the transaction time. This copy becomes the new current row version.
- If history is enabled *with* overwrite (VIEW\_W\_OVERWRITE), each update of the current row version overwrites the current row version and updates the transaction timestamp.
- If a savepoint is created in the workspace, the next change to the row creates a new version, and the history cycle begins again.

Row versions created in a workspace are not visible from the parent workspace until you execute the MergeWorkspace or MergeTable procedure.

When you execute the MergeWorkspace procedure for a child workspace, only the current row version in the child workspace is merged into the parent workspace. If you specify the remove\_workspace parameter as TRUE, any intermediate row versions in the child workspace are deleted when the child workspace is removed. To retain all intermediate versions created in the child workspace, the remove\_workspace parameter value must be FALSE (the default).

When you execute the CompressWorkspace procedure on a child workspace to eliminate intermediate savepoints, you can also remove the associated historical copies of that row version. If you do not remove these copies, they are associated with the next version.

Intermediate row versions can only be selected for read-only access. To select an intermediate row version for read-only access, go to the workspace (GotoWorkspace procedure) if you are not already in it, and execute either the GotoDate procedure to set the



session context to a historical time or the GotoSavepoint procedure to set the session context to a specific savepoint. Subsequent SELECT statements will select, for read-only access, the latest row version as of the specified date or savepoint.

Example 1-1 shows when row versions are created for a version-enabled table after the creation of an implicit savepoint and an explicit savepoint. For the example, assume that the EMP table contains columns named EMPNO, SALARY, and COMMISSION.

If Example 1-1 is executed for a table that has the VIEW\_WO\_OVERWRITE history option, then the xxx\_HIST views (see xxx\_HIST Views) will contain a single row for each DML operation. For example:

select salary, commission, wm\_workspace, wm\_optype from EMP\_HIST where empno =
100;

| SALARY | COMMISSION | WM_WORKSPACE | WM_OPTYPE |
|--------|------------|--------------|-----------|
| 0      | 0          | LIVE         | I         |
| 10000  | 0          | LIVE         | U         |
| 10000  | 1000       | LIVE         | U         |
| 20000  | 1000       | Workspace 1  | U         |
| 20000  | 2000       | Workspace 1  | U         |
| 30000  | 3000       | LIVE         | U         |
| 40000  | 3000       | LIVE         | U         |
| 40000  | 4000       | LIVE         | U         |
| 40000  | 4000       | LIVE         | D         |

However, if Example 1-1 is executed for a table that has the  $VIEW_W_OVERWRITE$  or NONE history option, then the  $xxx_HIST$  views (see  $xxx_HIST$  Views) will contain only a single row for each savepoint, because the row version is overridden by subsequent DML operations within the same savepoint. For example:

select salary, commission, wm\_workspace, wm\_optype from EMP\_HIST where empno =
100;

| SALARY | COMMISSION | WM_WORKSPACE | WM_OPTYPE |
|--------|------------|--------------|-----------|
| 10000  | 1000       | LIVE         | U         |
| 20000  | 2000       | Workspace 1  | U         |
| 30000  | 3000       | LIVE         | U         |
| 40000  | 4000       | LIVE         | D         |

#### Example 1-1 Row Versions Created After Implicit and Explicit Savepoints

```
execute dbms_wm.GotoWorkspace('LIVE');
insert into EMP(empno, salary, commission) values (100, 0, 0);
update EMP set salary = 10000;
update EMP set commission = 1000;
commit;

-- CreateWorkspace creates an implicit savepoint in 'LIVE'; DML operations
-- create new row versions for both workspaces.
execute dbms wm.CreateWorkspace('WorkSpace 1');
```



```
execute dbms_wm.GotoWorkspace('WorkSpace 1');
update EMP set salary = 20000;
update EMP set commission = 2000;
commit;

execute dbms_wm.GotoWorkspace('LIVE');
update EMP set salary = 30000, commission = 3000;
commit;

-- CreateSavepoint creates an explicit savepoint in 'LIVE'; DML operations
-- create new row versions for only the LIVE workspace.
execute dbms_wm.CreateSavepoint('LIVE', 'SP1');
update EMP set salary = 40000;
update EMP set commission = 4000;
delete EMP where empno = 100;
commit;
```

### 1.1.13 Workspace Manager Schema, Metadata, and Package

Workspace Manager creates a user named WMSYS. The WMSYS schema is used to store all the metadata information for Workspace Manager. A PL/SQL package with the public synonym DBMS WM contains the Workspace Manager subprograms (procedures and functions).

The following privileges are granted to the PUBLIC user group:

- SELECT privilege on Workspace Manager static data dictionary views (described in Workspace Manager Static Data Dictionary Views)
- EXECUTE privilege on the DBMS\_WM package (described in DBMS\_WM Package: Reference)

# 1.2 Session Context Information for Workspace Manager

Users perform Workspace Manager operations within a standard Oracle session.

A session is a specific connection of a user to an Oracle instance through a user process; a session lasts from the time the user connects until the time the user disconnects or exits the database application. When you perform Workspace Manager operations, information relating to the session context is automatically recorded.

The session context information includes the workspace name and a context value, and it determines what data the session can see in the workspace and what workspaces the session can enter. The context value is one of the following:

- LATEST: The session is currently set to the LATEST savepoint (explained in Using Savepoints), and it can see changes as they are made in the workspace. The context is automatically set to LATEST when the session enters the workspace (using the GotoWorkspace procedure).
- A savepoint name: The session is currently set to a savepoint in the workspace. The
  session cannot see changes as they are made in the latest version of the workspace, but
  instead sees a static view of the data as of the savepoint creation time. The session
  context is set to the savepoint name after a call to the GotoDate procedure.
- An instant (a point in time): The session is currently set to a specific point in time. The
  session cannot see changes as they are made in the latest version of the workspace, but
  instead sees a static view of the data as of the specific time. The session context is set to
  an instant after a call to the GotoDate procedure. (The exact time point depends on the



history option for tracking modifications, as set by the EnableVersioning procedure or modified by the SetWoOverwriteOFF or SetWoOverwriteON procedure.)

You can retrieve information about the session context by using the GetSessionInfo procedure. Retrieving this information can be useful if you need to know where a session is (workspace and context) -- for example, after you performed a combination of GotoWorkspace, GotoSavepoint, and GotoDate operations.

# 1.3 Lock Management with Workspace Manager

In addition to locks provided by regular Oracle database transactions, Workspace Manager provides two types of version locks. These locks are primarily intended to eliminate row conflicts between a parent workspace and a child workspace. You can enable locking for the workspace, the session, or specified rows, or some combination:

- Lock at the workspace level (SetWorkspaceLockModeON procedure) if the data changes are in one or a few workspaces, or if you want all data changes in the workspace to be locked.
- Lock at the session level (SetLockingON procedure) if the data changes are being made in many workspaces. When locking is enabled for a session, Workspace Manager locks rows in all workspaces in which the session participates.
- Lock specific rows (LockRows procedure) either to lock the rows before they are updated or to automatically lock rows after they are inserted (or updated if they satisfy the WHERE clause after the update).

Workspace or session locks persist for the duration of the workspace or session, respectively, or until the workspace is merged or rolled back.

Like database locks, Workspace Manager locks can be exclusive or shared:

- Exclusive locks The locks are very similar to database transaction locks in that once an exclusive lock is placed on a record, no other user in the database can change the record except for the session (user) that locked it. When exclusive locking is enabled for a user, any row that the user changes is locked exclusively. In addition, the parent row to that row is also locked exclusively. Thus, exclusive locking can be used to eliminate data conflicts between a child and its parent workspace. (However, see Exclusive Locking and Row Versions for information about row versions with exclusive locking, and how the timing of an exclusive lock with respect to an update operation can affect whether other users can update a row.)
- Shared locks Once a shared lock is placed on a row, only users in the workspace in which it is locked are allowed to modify it. Shared locks are also placed on the parent version of the row, thus protecting the row from conflicts. The benefit of shared locks over exclusive locks is that all users in the workspace where the row is locked can access the row for changes. An ideal use for this kind of lock is on a row that needs to have no conflicts with its parent, but that needs to be changed by a collection of users participating in a group project. Note that shared locking must be individually enabled for each session in the workspace.

Workspace-exclusive locks and version-exclusive locks are forms of exclusive locking that control which users can and cannot change data values, but (unlike exclusive locking) they do not prevent conflicts from occurring. **Workspace-exclusive locks** lock rows such that only the user that set the lock can change the values in the current workspace; however, other users in other workspaces can change the values. **Version-exclusive locks** lock rows such that only the user that set the lock can



change the values (and that user can be in any workspace); no other users (in any workspace) can change the values.

The following table indicates, for a row locked by a specific user in a specific workspace, which users in which workspaces can and cannot modify the row. For example, the first two entries in this table mean that when a shared (S) lock is placed on a row, any user in the workspace in which the row was locked can modify the row, but any user in a workspace different from the workspace in which the row was locked cannot modify the row.

Table 1-3 Workspace Manager Lock Modes and Data Modification Ability

| Lock Mode                   | User  | Workspace of User                                | Can Modify? |
|-----------------------------|---|--|-------------|
| Shared (S)                  | Any user  | Workspace in which row was locked                | Yes         |
| Shared (S)                  | Any user  | Different from workspace in which row was locked | No          |
| Exclusive (E)               | User that locked the row                        | Workspace in which row was locked                | Yes         |
| Exclusive (E)               | User that locked the row                        | Different from workspace in which row was locked | No          |
| Exclusive (E)               | Different user from the one that locked the row | Any workspace                                    | No          |
| Workspace<br>Exclusive (WE) | User that locked the row                        | Any workspace                                    | Yes         |
| Workspace<br>Exclusive (WE) | Different user from the one that locked the row | Different from workspace in which row was locked | Yes         |
| Workspace<br>Exclusive (WE) | Different user from the one that locked the row | Workspace in which row was locked                | No          |
| Version Exclusive (VE)      | User that locked the row                        | Any workspace                                    | Yes         |
| Version Exclusive (VE)      | Different user from the one that locked the row | Any workspace                                    | No          |

Locking a row does not affect workspace merge, refresh, and rollback operations, but it affects what can be done with the row after these operations. You can control these workspace operations by using workspace privileges, calling the FreezeWorkspace procedure, and checking the workspace *xxx*\_LOCK view or views (described in *xxx*\_LOCK Views) before performing the operations.

The xxx\_LOCK static data dictionary views (described in xxx\_LOCK Views) contain information about locks in each version-enabled table.

For information about Workspace Manager locking with DML operations on tables with referential integrity constraints, see Locking with DML Operations on Tables with Referential Integrity Constraints.

- Exclusive Locking and Row Versions
- Locks Taken for Workspace Manager Operations



### 1.3.1 Exclusive Locking and Row Versions

The timing of an exclusive lock with respect to an update operation in a child workspace can affect which version, if any, of the row can be updated in a parent workspace. For example, when a table is version-enabled in the LIVE workspace, each original row is assigned version 0. Assume that a workspace named  $\mathtt{W1}$  is created as a child of the LIVE workspace. When workspace  $\mathtt{W1}$  is created, the following things happen:

- Version 1 is assigned to the LIVE workspace (but no additional row is created).
- Version 2 is assigned to workspace w1 (but no additional row is created). Queries in workspace w1 still return version 0 of the row that is in the LIVE workspace.

Using this example, if a user in workspace W1 places an exclusive lock on a row before it updates the row, only that user in workspace W1 can update the row. Specifically:

- Version 0 of the row is locked, preventing any update of the row from any workspace until the row is unlocked.
- The lock can be placed from workspace w1 (or a descendent workspace of w1) because version 0 is the current physical row for the workspace.
- When a user in workspace w1 updates the row, a new row (version 2) is created that is visible only from workspace w1 and any of its child workspaces.

However, if the row is not locked in the LIVE workspace and if a user in workspace W1 updates the row and then places an exclusive lock on the row, a user in the LIVE workspace can update the row. Specifically:

- A new row (version 2) is created that is visible only from workspace W1 and any of its child workspaces.
- Version 2 of the row is locked. No user in workspace w1 other than the user that
  placed the lock, or no user in any child workspace of w1, can update the row or
  create a new version of the row.
- Version 0 of the row in the LIVE workspace is not locked. If a user in the LIVE workspace or a sibling workspace of W1 updates the row, a new version (version 1) of the row is created. (Version 0 is not locked because it is no longer the current version of the row for users in workspace W1; rather, version 2 is the current version of the row in that workspace.)

In other words, an exclusive lock after an update does not lock previous versions of the row in workspaces above the locking workspace in the workspace tree or in other branches of the workspace tree.

### 1.3.2 Locks Taken for Workspace Manager Operations

Workspace Manager automatically takes locks when performing certain operations related to DBMS\_WM subprograms. Workspace Manager checks:

- If the required lock can be successfully requested
- If the workspace is frozen in a mode that is incompatible with the requested operation



If the required lock cannot be requested or if the workspace is frozen in an incompatible mode, an error is generated.

Table 1-4 lists Workspace Manager operations and the incompatible freeze modes for certain types of workspaces (parent workspace, current workspace, intermediate multiparent workspace) to be locked for the operation. In Table 1-4:

- N/A means not applicable; that is, no freeze modes are incompatible.
- Exclusive + means that in addition to an exclusive lock, no sessions can be in the workspace.
- Sub eXclusive means the SX\_MODE constant as used in the DBMS\_LOCK procedure, described in Oracle Database PL/SQL Packages and Types Reference. SX\_MODE can be used on an aggregate object to indicate that exclusive locks are being acquired on sub-parts of the object.
- Shared Sub eXclusive means the SSX\_MODE constant as used in the DBMS\_LOCK procedure, described in Oracle Database PL/SQL Packages and Types Reference.
   SSX\_MODE can be used to indicate that the entire aggregate object has a shared lock, but some of the sub-parts may also have exclusive locks.
- Sub Shared means the SS\_MODE constant as used in the DBMS\_LOCK procedure, described in Oracle Database PL/SQL Packages and Types Reference. SS\_MODE can be used on an aggregate object to indicate that share locks are being acquired on subparts of the object.
- Shared(1) means shared, except Shared Sub eXclusive when ROW\_LEVEL\_LOCKING=OFF.

For CompressWorkspaceand CompressWorkspaceTree, when the current version within any affected workspace is contained in a compressible range with at least one other version, an attempt is made to acquire a Shared Sub eXclusive lock on that workspace. If it fails to be acquired, no error is raised, but the current version is not compressed.

When the MergeTable and MergeWorkspace procedures are executed with the create\_savepoint parameter set to true, the parent workspace lock taken is an SSX (Shared Sub eXclusive) lock.

Table 1-4 Operations and Incompatible Freeze Modes for Workspace Types

| Operation    | Parent<br>Workspace | Incompatible<br>Freeze Modes | Current<br>Workspac<br>e | Incompatible<br>Freeze Modes | Intermediate<br>Multiparent<br>Workspace | Incompatible<br>Freeze Modes |
|--------------|---------------------|------------------------------|--------------------------|------------------------------|--|------------------------------|
| Any DML      | None                | N/A                          | Shared                   | DEFERRED_R<br>EMOVAL,        | None                                     | N/A                          |
|              |                     |                              |                          | NO_ACCESS,                   |  |                              |
|              |                     |                              |                          | READ_ONLY,                   |  |                              |
|              |                     |                              |                          | ONEWRITER,                   |  |                              |
|              |                     |                              |                          | ONEWRITER_<br>SESSION,       |  |                              |
|              |                     |                              |                          | WM_ONLY                      |  |                              |
| BeginResolve | None                | N/A                          | Shared Sub eXclusive     | DEFERRED_R<br>EMOVAL         | None                                     | N/A                          |



Table 1-4 (Cont.) Operations and Incompatible Freeze Modes for Workspace Types

| Operation                 | Parent<br>Workspace | Incompatible<br>Freeze Modes | Current<br>Workspac<br>e  | Incompatible<br>Freeze Modes   | Intermediate<br>Multiparent<br>Workspace | Incompatible<br>Freeze Modes                                    |
|---------------------------|---------------------|------------------------------|---|--|--|---|
| ChangeWorkspaceTy<br>pe   | Shared              | N/A                          | Shared Sub<br>eXclusive   | DEFERRED_R<br>EMOVAL,<br>NO_ACCESS,<br>ONEWRITER,<br>ONEWRITER_<br>SESSION,<br>READ_ONLY | Exclusive                                | NO_ACCESS,<br>ONEWRITER,<br>ONEWRITER_<br>SESSION,<br>READ_ONLY |
| CommitResolve             | None                | N/A                          | Shared Sub eXclusive  | DEFERRED_R<br>EMOVAL   | None                                     | N/A   |
| CompressWorkspace         | None                | N/A                          | Shared  | DEFERRED_R<br>EMOVAL,<br>NO_ACCESS,<br>READ_ONLY,<br>ONEWRITER,<br>ONEWRITER_<br>SESSION | None                                     | N/A   |
| CompressWorkspace<br>Tree | None                | N/A                          | Shared  | DEFERRED_R<br>EMOVAL,<br>NO_ACCESS,<br>READ_ONLY,<br>ONEWRITER,<br>ONEWRITER_<br>SESSION | None                                     | N/A   |
| CopyWorkspace             | None                | N/A                          | Shared  | DEFERRED_R<br>EMOVAL,<br>NO_ACCESS,<br>READ_ONLY,<br>ONEWRITER,<br>ONEWRITER_<br>SESSION | None                                     | N/A   |
| CreateSavepoint           | None                | N/A                          | Shared<br>(Shared<br>Sub<br>eXclusive<br>when new<br>version<br>must be<br>created) | DEFERRED_R<br>EMOVAL,<br>NO_ACCESS   | None                                     | N/A   |
| CreateWorkspace           | None                | N/A                          | Shared<br>(Shared<br>Sub<br>eXclusive<br>when new<br>version<br>must be<br>created) | DEFERRED_R<br>EMOVAL,<br>NO_ACCESS   | None                                     | N/A   |



Table 1-4 (Cont.) Operations and Incompatible Freeze Modes for Workspace Types

| Operation                          | Parent<br>Workspace | Incompatible<br>Freeze Modes                                    | Current<br>Workspac<br>e | Incompatible<br>Freeze Modes   | Intermediate<br>Multiparent<br>Workspace | Incompatible<br>Freeze Modes                                    |
|------------------------------------|---------------------|---|--------------------------|--|--|---|
| DeleteSavepoint                    | None                | N/A   | Exclusive +              | DEFERRED_R<br>EMOVAL,<br>NO_ACCESS,<br>READ_ONLY,<br>ONEWRITER,<br>ONEWRITER_<br>SESSION | None                                     | N/A   |
| Export                             | None                | N/A   | Shared                   | DEFERRED_R<br>EMOVAL,<br>NO_ACCESS   | None                                     | N/A   |
| FreezeWorkspace                    | None                | N/A   | Shared Sub eXclusive     |  | None                                     | N/A   |
| GotoWorkspace                      | None                | N/A   | Sub Shared               | DEFERRED_R<br>EMOVAL,<br>NO_ACCESS <sup>1</sup>  | None                                     | N/A   |
| Import                             | None                | N/A   | Shared Sub<br>eXclusive  | DEFERRED_R<br>EMOVAL,<br>NO_ACCESS,<br>READ_ONLY,<br>ONEWRITER,<br>ONEWRITER_<br>SESSION | None                                     | N/A   |
| LockRows                           | None                | N/A   | Shared                   | DEFERRED_R<br>EMOVAL,<br>NO_ACCESS,<br>READ_ONLY,<br>ONEWRITER,<br>ONEWRITER_<br>SESSION | None                                     | N/A   |
| MergeTable<br>(remove_data=>false) | Shared              | NO_ACCESS,<br>READ_ONLY,<br>ONEWRITER,<br>ONEWRITER_<br>SESSION | Sub<br>eXclusive         | DEFERRED_R<br>EMOVAL,<br>NO_ACCESS   | Sub<br>eXclusive                         | NO_ACCESS   |
| MergeTable<br>(remove_data=>true)  | Shared              | NO_ACCESS,<br>READ_ONLY,<br>ONEWRITER,<br>ONEWRITER_<br>SESSION | Sub<br>eXclusive         | DEFERRED_R<br>EMOVAL,<br>NO_ACCESS,<br>READ_ONLY,<br>ONEWRITER,<br>ONEWRITER_<br>SESSION | Sub<br>eXclusive                         | NO_ACCESS,<br>READ_ONLY,<br>ONEWRITER,<br>ONEWRITER_<br>SESSION |



Table 1-4 (Cont.) Operations and Incompatible Freeze Modes for Workspace Types

| Operation                                       | Parent<br>Workspace | Incompatible<br>Freeze Modes                                    | Current<br>Workspac<br>e             | Incompatible<br>Freeze Modes   | Intermediate<br>Multiparent<br>Workspace | Incompatible<br>Freeze Modes                                    |
|---|---------------------|---|--------------------------------------|--|--|---|
| MergeWorkspace<br>(remove_workspace=<br>>false) | Shared(1)           | NO_ACCESS,<br>READ_ONLY,<br>ONEWRITER,<br>ONEWRITER_<br>SESSION | Shared Sub<br>eXclusive              | DEFERRED_R<br>EMOVAL,<br>NO_ACCESS   | Exclusive                                | NO_ACCESS   |
| MergeWorkspace<br>(remove_workspace=<br>>true)  | Shared(1)           | NO_ACCESS,<br>READ_ONLY,<br>ONEWRITER,<br>ONEWRITER_<br>SESSION | Exclusive +                          | DEFERRED_R<br>EMOVAL,<br>NO_ACCESS,<br>READ_ONLY,<br>ONEWRITER,<br>ONEWRITER_<br>SESSION | Exclusive +                              | NO_ACCESS,<br>READ_ONLY,<br>ONEWRITER,<br>ONEWRITER_<br>SESSION |
| PurgeTable                                      | None                | N/A   | None; table locked in Exclusive mode | None   | None                                     | N/A   |
| RefreshTable                                    | Shared(1)           | NO_ACCESS   | Shared                               | DEFERRED_R<br>EMOVAL,<br>NO_ACCESS,<br>READ_ONLY,<br>ONEWRITER,<br>ONEWRITER_<br>SESSION | Shared                                   | NO_ACCESS,<br>READ_ONLY,<br>ONEWRITER,<br>ONEWRITER_<br>SESSION |
| RefreshWorkspace                                | Shared(1)           | NO_ACCESS   | Shared                               | DEFERRED_R<br>EMOVAL,<br>NO_ACCESS,<br>READ_ONLY,<br>ONEWRITER,<br>ONEWRITER_<br>SESSION | Exclusive                                | NO_ACCESS,<br>READ_ONLY,<br>ONEWRITER,<br>ONEWRITER_<br>SESSION |
| RemoveDeferredWor kspaces                       | None                | N/A   | Exclusive +                          | N/A  | None                                     | N/A   |
| RemoveWorkspace                                 | Shared(1)           | N/A   | Exclusive +                          | NO_ACCESS,<br>READ_ONLY,<br>ONEWRITER,<br>ONEWRITER_<br>SESSION                          | Shared                                   | N/A   |
| RenameSavepoint                                 | None                | N/A   | Exclusive +                          | DEFERRED_R<br>EMOVAL<br>NO_ACCESS,<br>READ_ONLY,<br>ONEWRITER,<br>ONEWRITER_<br>SESSION  | None                                     | N/A   |



Table 1-4 (Cont.) Operations and Incompatible Freeze Modes for Workspace Types

| Operation                   | Parent<br>Workspace | Incompatible<br>Freeze Modes | Current<br>Workspac<br>e | Incompatible<br>Freeze Modes   | Intermediate<br>Multiparent<br>Workspace | Incompatible<br>Freeze Modes |
|-----------------------------|---------------------|------------------------------|--------------------------|--|--|------------------------------|
| RenameWorkspace             | None                | N/A                          | Exclusive +              | DEFERRED_R<br>EMOVAL<br>NO_ACCESS,<br>READ_ONLY,<br>ONEWRITER,<br>ONEWRITER_<br>SESSION  | None                                     | N/A                          |
| RollbackResolve             | None                | N/A                          | Shared Sub eXclusive     | DEFERRED_R<br>EMOVAL   | None                                     | N/A                          |
| RollbackTable               | None                | N/A                          | Shared Sub<br>eXclusive  | DEFERRED_R<br>EMOVAL,<br>NO_ACCESS,<br>READ_ONLY,<br>ONEWRITER,<br>ONEWRITER_<br>SESSION | None                                     | N/A                          |
| RollbackWorkspace           | None                | N/A                          | Shared Sub<br>eXclusive  | DEFERRED_R<br>EMOVAL,<br>NO_ACCESS,<br>READ_ONLY,<br>ONEWRITER,<br>ONEWRITER_<br>SESSION | None                                     | N/A                          |
| SetConflictWorkspac<br>e    | None                | NO_ACCESS                    | Sub Shared               | DEFERRED_R<br>EMOVAL,<br>NO_ACCESS   | None                                     | N/A                          |
| SetDiffVersions             | None                | N/A                          | Sub Shared               | DEFERRED_R<br>EMOVAL,<br>NO_ACCESS   | None                                     | N/A                          |
| SetMultiWorkspaces          | None                | N/A                          | Sub Shared               | DEFERRED_R<br>EMOVAL,<br>NO_ACCESS   | None                                     | N/A                          |
| SetWorkspaceLockM<br>odeOFF | None                | N/A                          | Shared Sub eXclusive     |  | None                                     | N/A                          |
| SetWorkspaceLockM<br>odeON  | None                | N/A                          | Shared Sub eXclusive     | DEFERRED_R<br>EMOVAL,<br>NO_ACCESS   | None                                     | N/A                          |
| UnfreezeWorkspace           | None                | N/A                          | Shared Sub eXclusive     | DEFERRED_R<br>EMOVAL   | None                                     | N/A                          |



Table 1-4 (Cont.) Operations and Incompatible Freeze Modes for Workspace Types

| Operation  | Parent<br>Workspace | Incompatible<br>Freeze Modes | Current<br>Workspac<br>e | Incompatible<br>Freeze Modes |      | Incompatible<br>Freeze Modes |
|------------|---------------------|------------------------------|--------------------------|------------------------------|------|------------------------------|
| UnlockRows | None                | N/A                          | Shared                   | DEFERRED_R<br>EMOVAL,        | None | N/A                          |
|            |                     |                              |                          | NO_ACCESS,                   |      |                              |
|            |                     |                              |                          | READ_ONLY,                   |      |                              |
|            |                     |                              |                          | ONEWRITER,                   |      |                              |
|            |                     |                              |                          | ONEWRITER_<br>SESSION        |      |                              |

<sup>1</sup> The LIVE workspace cannot be frozen in NO ACCESS mode.

# 1.4 Privilege Management with Workspace Manager

Workspace Manager provides a set of privileges that are separate from standard Oracle database privileges.

Workspace Manager workspace-level privileges (with names in the form xxx\_WORKSPACE) allow the user to affect a specified workspace, and system-level privileges (with names in the form xxx\_ANY\_WORKSPACE) allow the user to affect any workspace.

Table 1-5 lists the Workspace Manager privileges.

Table 1-5 Workspace Manager Privileges

| Privilege               | Description   |
|-------------------------|---|
| ACCESS_WORKSPACE        | Allows the user to go to a specified workspace.  ACCESS_WORKSPACE or ACCESS_ANY_WORKSPACE privilege is needed for all other privileges. |
| ACCESS_ANY_WORKSPACE    | Allows the user to go to any workspace.  ACCESS_WORKSPACE or ACCESS_ANY_WORKSPACE privilege is needed for all other privileges.         |
| CREATE_WORKSPACE        | Allows the user to create a child workspace in a specified workspace.   |
| CREATE_ANY_WORKSPACE    | Allows the user to create a child workspace in any workspace.   |
| FREEZE_WORKSPACE        | Allows the user to freeze and unfreeze a specified workspace.   |
| FREEZE_ANY_WORKSPACE    | Allows the user to freeze and unfreeze any workspace.   |
| GRANTPRIV_WORKSPACE     | Allows the user to grant privileges on the workspace to other users.  |
| GRANTPRIV_ANY_WORKSPACE | Allows the user to grant privileges on any workspace to other users.  |
| MERGE_WORKSPACE         | Allows the user to merge the changes in a specified workspace to its parent workspace.  |



| <b>Table 1-5</b> | (Cont.) | Workspace | Manager | <b>Privileges</b> |
|------------------|---------|-----------|---------|-------------------|
|                  |         |           |         |                   |

| Privilege              | Description  |
|------------------------|--|
| MERGE_ANY_WORKSPACE    | Allows the user to merge the changes in any workspace to its parent workspace.         |
| REMOVE_WORKSPACE       | Allows the user to remove a specified workspace.                                       |
| REMOVE_ANY_WORKSPACE   | Allows the user to remove any workspace.   |
| ROLLBACK_WORKSPACE     | Allows the user to roll back the changes in a specified workspace.                     |
| ROLLBACK_ANY_WORKSPACE | Allows the user to roll back the changes in any workspace.                             |
| WM_ADMIN               | Provides the user with all Workspace Manager-related privileges with the grant option. |

Each privilege can be granted with or without the grant option. The **grant option** allows the user to which the privilege is granted to grant the privilege to other users.

The WM\_ADMIN system privilege has all Workspace Manager privileges with the grant option. By default, the WM\_ADMIN system privilege is granted to WM\_ADMIN\_ROLE. This role is in turn granted to the database administrator (DBA role). Thus, after you decide which users should be granted which privileges, either have the DBA grant the privileges, or have the DBA grant the WM\_ADMIN\_ROLE role to one or more selected users and have these users grant the privileges.

The GrantWorkspacePriv and GrantSystemPriv procedures are used to grant workspace-level privileges and system-level privileges, respectively.

The RevokeWorkspacePriv and RevokeSystemPriv procedures are used to revoke workspace-level privileges and system-level privileges, respectively. These procedures require that the user have sufficient privilege to revoke the specified privilege from the specified user. The user that granted a privilege can revoke it.

# 1.5 System Parameters for Workspace Manager

Workspace Manager provides a set of system parameters that allow a user with the WM\_ADMIN system privilege to enforce global Workspace Manager-specific settings for the database.

The WM\_ADMIN system privilege is described in Privilege Management with Workspace Manager. These Workspace Manager system parameters are not Oracle initialization parameters. The only way to set Workspace Manager system parameters is to use the SetSystemParameter procedure, described in DBMS\_WM\_Package: Reference.

To set a system parameter, use the SetSystemParameter procedure. To get the current setting for a system parameter, use the GetSystemParameter procedure. Both procedures are described in DBMS\_WM\_Package: Reference.

The following table lists the Workspace Manager system parameters.



Table 1-6 Workspace Manager System Parameters

| Parameter Name                        | Values   |
|---------------------------------------|--|
| ADD_UNIQUE_COLUMN_TO_HISTORY_VIE<br>W | ON adds columns to the xxx_HIST views (described in xxx_HIST Views) of version-enabled tables. When a table is version-enabled with valid time support (described in Workspace Manager Valid Time Support), WM_ROWID (rowid) and WM_FLAG (integer) are added. When a table is version-enabled without valid time support, only the WM_ROWID column is added. These columns can be used to uniquely identify each row in the xxx_HIST views. For a table with valid time support, you must use the WM_ROWID column and the WM_FLAG column in any WHERE clauses. |
|                                       | OFF (the default) does not add any columns to the xxx_HIST views.  |
| ALLOW_CAPTURE_EVENTS                  | ON allows Workspace Manager events (described in Workspace Manager Events) to be captured. Setting this parameter to ON causes some additional internal Workspace Manager processing operations; therefore, for performance reasons you should not set the value to ON unless you plan to capture events.  |
|                                       | OFF (the default) does not allow Workspace Manager events to be captured.  |
| ALLOW_MULTI_PARENT_WORKSPACES         | ON allows multiparent workspaces (described in Multiparent Workspaces) to be created. Setting this parameter to ON causes some additional internal Workspace Manager processing operations; therefore, for performance reasons you should not set the value to ON unless you plan to use multiparent workspaces.   |
|                                       | OFF (the default) does not allow multiparent workspaces to be created.   |
| ALLOW_NESTED_TABLE_COLUMNS            | ON allows tables containing a nested table column to be version-enabled. Setting this parameter to ON causes some additional internal Workspace Manager processing operations; therefore, for performance reasons you should not set the value to ON unless you plan to version-enable any tables with nested table columns.  OFF (the default) does not allow tables containing a   |
| COVERED DIRECT LETTER DEVOLUT         | nested table column to be version-enabled.   |
| COMPRESS_PARENT_AFTER_REMOVE          | ON (the default) implicitly calls the CompressWorkspace procedure to compress the parent workspace after a RemoveWorkspace operation, or after a MergeWorkspace operation in which the remove_workspace parameter was set to true.   |
|                                       | OFF does not compress the parent workspace in these cases.   |



Table 1-6 (Cont.) Workspace Manager System Parameters

| Parameter Name              | Values  |
|-----------------------------|---|
| CR_WORKSPACE_MODE           | OPTIMISTIC_LOCKING allows a record to be edited in two or more continually refreshed workspaces. If differences occur between parent and child workspaces, the record is considered to be in conflict, and the conflict must be resolved before the child workspace can be merged or refreshed.  PESSIMISTIC_LOCKING does not allow a record to be edited in two or more continually refreshed workspaces. This setting ensures that there are no conflicts between parent and child workspaces.  |
|                             | OPTIMISTIC_LOCKING is the default for new installations, but PESSIMISTIC_LOCKING is the default for upgrades from a version before release 9.2.0.2.   |
| CREATEWORKSPACE_SHARED_LOCK | Applies to the creation of workspaces that are not continually refreshed.   |
|                             | ON causes the CreateWorkspace procedure to acquire only a Shared lock on the parent workspace when creating the workspace, if possible. This allows multiple CreateWorkspace procedures from the same parent workspace to be executed simultaneously, as well to run at the same time as other procedures that have a compatible lock on the same workspace. This is implemented by creating the workspace not from the latest version, but from the most recent non-latest savepoint. Any modified rows in the latest version of the workspace will not be seen by the workspace until a refresh operation occurs. |
|                             | OFF (the default) causes the CreateWorkspace procedure to acquire a Shared Sub eXclusive (SSX) lock on the parent workspace when creating a workspace. This prevents multiple CreateWorkspace procedures from the same parent workspace being run simultaneously, but creates the workspace from the latest version of the workspace, and so all data from the parent workspace is immediately seen.  |
| DEFAULT_WORKSPACE           | The name of an existing workspace, identifying the default workspace that users are placed into when first connecting to the database. This is the workspace that will be used for all queries and DML operations until the GotoWorkspace procedure is explicitly executed. The default is the LIVE workspace. Any workspace specified must have the ACCESS_WORKSPACE privilege granted to PUBLIC.  |



Table 1-6 (Cont.) Workspace Manager System Parameters

| Parameter Name                  | Values   |
|---------------------------------|--|
| FIRE_TRIGGERS_FOR_NONDML_EVENTS | ON (the default) causes user-defined triggers on version-enabled tables to be fired when a workspace non-DML operation (such as MergeWorkspace or MergeTable) is executed, unless later overridden for specific triggers by the SetTriggerEvents procedure.  OFF causes user-defined triggers on version-  |
|                                 | enabled tables not to be fired when a workspace non-DML operation (such as MergeWorkspace or MergeTable) is executed, unless later overridden for specific triggers by the SetTriggerEvents procedure.   |
| KEEP_REMOVED_WORKSPACES_INFO    | ON keeps information about any workspaces that are removed. This information will be available in the DBA_REMOVED_WORKSPACES, ALL_REMOVED_WORKSPACES, and USER_REMOVED_WORKSPACES views. ON also adds two new columns to xxx_HIST views (described in xxx_HIST Views): WM_CREATEWORKSPACEID and WM_RETIREWORKSPACEID can be used to determine the workspace from which a row was merged and the workspace that merged a row that caused the row to be retired. |
|                                 | OFF (the default) does not keep this information about any workspaces that are removed.  |
| NONCR_WORKSPACE_MODE            | OPTIMISTIC_LOCKING (the default for both new installations and upgrades) allows a record to be edited in two or more workspaces that are not continually refreshed. If differences occur between parent and child workspaces, the record is considered to be in conflict, and the conflict must be resolved before the child workspace can be merged or refreshed.   |
|                                 | PESSIMISTIC_LOCKING does not allow a record to be edited in two or more workspaces that are not continually refreshed. This setting ensures that there are no conflicts between parent and child workspaces.   |
| NUMBER_OF_COMPRESS_BATCHES      | A number from 1 to 1000, identifying the number of batches to be used when the batch_size parameter value is PRIMARY_KEY_RANGE and general statistics, but not histogram statistics, are available for a primary key column of type NUMBER, INTEGER, DATE, or TIMESTAMP. (See the reference information for any DBMS_WM subprogram that has a batch_size parameter.)   |



Table 1-6 (Cont.) Workspace Manager System Parameters

#### **Parameter Name**

#### **Values**

REMOVEWORKSPACE DEFERRED

Specifies the default value for the defer\_option parameter of the RemoveWorkspace and RemoveWorkspaceTree procedures.

OFF (the default) causes the RemoveWorkspace and RemoveWorkspaceTree operations to completely remove any rows or locks associated with the removed workspace from any version-enabled table that was modified in the workspace.

FAST removes the workspace in its entirety, so that it is no longer available for use. However, any rows associated with the workspace that are stored in a version-enabled table are not deleted. Keeping the rows means locks that were associated with the workspace might not be released. These locks, along with the versioned rows, will remain until the RemoveDeferredWorkspaces procedure is executed.

REMOVE\_LOCKS, like FAST, removes the workspace in its entirety, and any rows associated with the workspace that are stored in a version-enabled table are not deleted. Unlike with FAST, though, any locks that could prevent other users in different workspaces from modifying or obtaining a lock on a row are released. The rows that are contained within version-enabled tables that are part of the workspace will not be removed until the RemoveDeferredWorkspaces procedure is executed.

ON takes row-level locks on any rows that need to be merged or refreshed during MergeTable. MergeWorkspace, or RefreshWorkspace operations. This allows these procedures to run in parallel for workspaces that share the same parent. It allows multiple workspaces or session threads to issue merge or refresh requests concurrently against the same table; it does not parallelize a single merge or refresh operation that includes a list of tables. (However, parallel merge and refresh operations are supported only for tables without valid time support, and only for workspaces that are not continually refreshed.) The ON setting does not take effect for continually refreshed workspaces or if any of the tables that need to be merged or refreshed have valid time support enabled.

OFF (the default) takes workspace-level locks for all workspace operations. This setting prevents MergeTable, MergeWorkspace, and RefreshWorkspace operations from running in parallel while operating on the same parent workspace.

ROW\_LEVEL\_LOCKING



Table 1-6 (Cont.) Workspace Manager System Parameters

| Parameter Name                 | Values   |
|--------------------------------|--|
| TARGET_PGA_MEMORY              | A number representing the maximum amount of memory, specified in bytes, that should be used for selecting rows into memory during any MergeTable, MergeWorkspace, or RefreshWorkspace operation. The default is 8388608 (8 megabytes). Workspace Manager uses this value to determine the optimal number of rows to fetch at any one time. This value does not affect the amount of memory used by other database processes, but only internal workspace operations. |
| UNDO_SPACE                     | A string containing UNLIMITED (for no specified limit) or a number representing the maximum number of bytes for undo space available for Workspace Manager operations. Example: '1048576' for 1 megabyte. Workspace manager tries to minimize the amount of undo space used in a single transaction so as not to exceed the UNDO_SPACE value.  |
|                                | You can override the value of the UNDO_SPACE system parameter by specifying the undo_space parameter in the call to the EnableVersioning procedure.  |
| USE_SCALAR_TYPES_FOR_VALIDTIME | ON causes Workspace Manager to use two columns, named WM_VALIDFROM and WM_VALIDTILL, of type TIMESTAMP WITH TIME ZONE, instead of a single column named WM_VALID (of type WM_PERIOD) to indicate the valid time range in views created on a version-enabled table that has valid time support. (The WM_PERIOD type is described in WM_PERIOD Data Type.)   |
|                                | OFF (the default) causes Workspace Manager to a single column named WM_VALID (of type WM_PERIOD) to indicate the valid time range in views created on a version-enabled table that has valid time support.   |
|                                | This parameter affects only tables that are subsequently version-enabled; it does not affect the views on existing version-enabled tables. To change the views on an existing version-enabled table, use the AlterVersionedTable procedure and specify the alter_option parameter value USE_SCALAR_TYPES_FOR_VALIDTIME or USE_WM_PERIOD_FOR_VALIDTIME.   |



Table 1-6 (Cont.) Workspace Manager System Parameters

| Parameter Name                 | Values   |
|--------------------------------|--|
| USE_TIMESTAMP_TYPE_FOR_HISTORY | ON (the default) causes Workspace Manager, if the Oracle database release is 9.0.1 or later, to use the TIMESTAMP WITH TIME ZONE type for WM_CREATETIME and WM_RETIRETIME columns. |
|                                | OFF causes Workspace Manager to use the DATE type for WM_CREATETIME and WM_RETIRETIME columns.   |

### 1.6 Import and Export Considerations

Workspace Manager supports the import and export of version-enabled tables in any of the following ways: a full database import and export, an import and export that only includes the schemas required by Workspace Manager, or a workspace-level import and export through Workspace Manager procedures.

No other export modes, such as single schema, table, or partition level, are currently supported.

Full database import and export operations can be performed on version-enabled databases using the Oracle utilities; however, the following considerations and restrictions apply:

- A database with version-enabled tables can be exported to another Oracle database only
  if the other database has Workspace Manager installed and does not currently have any
  version-enabled tables or workspaces (that is, other than the LIVE workspace).
- For an import operation using the Oracle Data Pump Import utility, if the dump file
  includes the WMSYS schema, you must specify table\_exists\_action=truncate. If the
  dump file does not include the WMSYS schema, you can specify
  table\_exists\_action=append if the version-enabled tables being imported do not yet
  exist or are empty. (In general, dump files generated by Oracle Database release 10.2 or
  later will not include the WMSYS schema, while dump files generated by earlier releases
  will include the WMSYS schema.)

The dump files must be from compatible versions of Workspace Manager. In general, any dump file created with  $\protect\mbox{VERSION}=12$  is capable of being supported.

- If you are using Data Pump Import, the dump file must have been created using Data Pump Export.
- The REMAP\_SCHEMA capability in Data Pump Import utility is not supported with versionenabled databases.
- Workspace Manager no longer supports using the original Import and Export utilities for this mode.

Do not use the SYS schema when performing Workspace Manager import or export operations.

You can perform a limited (as opposed to full) export and import that includes all schemas related to version-enabled tables and workspaces, as well as any Workspace Manager metadata, but excludes all other schemas, as follows:



- 1. Call the Export\_Schemas procedure to generate a dump file with the necessary objects and data.
- 2. Call the <a href="Import\_Schemas">Import\_Schemas</a> procedure. (As with a full database import, Workspace Manager must already be installed and there must be no existing version-enabled tables or workspaces other than the LIVE workspace.)

For workspace-level export operations, each version-enabled table can be exported at the workspace level. Follow these steps to export a version-enabled table from one database into another database:

1. Call the Export procedure to store all of the data that needs to be exported into a staging table (for example, t1). The data that is exported can either be all of the data as seen from a particular workspace, savepoint, or instant, or only the data that was modified in the particular workspace. See the information about the Export procedure in DBMS\_WM Package: Reference for more details.

#### Note:

Tables with valid time support (that is, with a column named WM\_VALID of type WM\_PERIOD) are not supported with the Export procedure. (Valid time support is explained in Workspace Manager Valid Time Support.)

To export multiple workspaces for a version-enabled table, call the Export procedure again, specifying the new workspace that needs to be exported as well as the original staging table. If you intend to import the data into a non-versioned table, specify the <code>versioned</code> db parameter as <code>FALSE</code>.

- 2. Export the staging table (for example, t1), using the Oracle Data Pump Export utility or the original Export utility.
- 3. Import the staging table (for example, t1), using the Oracle Data Pump Import utility or the original Import utility, into the destination database.
- 4. If you are importing into a version-enabled table, call the Import procedure to move the data from the staging table to the version-enabled table, specifying the workspace where the data resided on the source database and the workspace into which the data should be stored.

The structure of the staging table must match that of the version-enabled table. By default, all enabled constraints must be validated before the import procedure successfully completes.

#### Note:

For exporting or importing version-enabled **topologies**, see also the Usage Notes for the relevant DBMS\_WM procedures, including Export\_Schemas and Initialize After Import.



# 1.7 Bulk Loading into Version-Enabled Tables

You can use SQL\*Loader to perform bulk loading into version-enabled tables, but you must also call some special Workspace Manager procedures, and some restrictions apply.

You can perform both direct-path and conventional-path bulk loading of data into either the latest version of any workspace or into the root version (version number 0, which is in the LIVE workspace). The root version is the ancestor of all other versions, so data in the root version is visible from all other workspaces (unless non-LIVE workspaces have updated the data).

Follow these general steps for bulk loading into a version-enabled table:

- Call the BeginBulkLoading procedure to prepare the table for bulk loading. When data is being bulk loaded into a version-enabled table, DML and workspace operations on the table are not allowed, although workspace operations that do not involve this table are allowed. The BeginBulkLoading procedure prevents invalid operations from being performed on this table.
- 2. Use SQL\*Loader to perform the bulk loading. Only one line needs to be changed in the control file, to specify the <table\_name>\_LT name. For example, assume that the existing control file has the following line:

```
Load data into table departments (name, loc)
```

The line in the control file for bulk loading into the version-enabled table should be changed to:

Load data into table departments LT (name, loc)



In versions of Workspace Manager before 12.1, it was necessary to include the  $wm\_version$  column. This column is now automatically populated by Workspace Manager, and an error will be generated if you populate it explicitly. This ensures that all the bulk-loaded rows will be tagged with the appropriate version, and that the other Workspace Manager-specific columns for these rows will have null values.

If the table was version-enabled with the history option, create and retire times can be bulk loaded into the wm\_createtime and wm\_retiretime columns of <table\_name>\_LT.

Complete the bulk loading process by calling either the CommitBulkLoading procedure to commit the bulk loading changes or the RollbackBulkLoading procedure to roll back the bulk loading changes.

If you commit the bulk loading changes, Workspace Manager ensures that the data is updated in the required workspace and version. By default, the bulk-loaded data is checked for each unique or referential constraint defined on the table, and any bulk-loaded rows that are in violation of any constraints are moved to a discards table specified as a parameter to the CommitBulkLoading procedure. If you specified to check for duplicates (that is, records in the data to be bulk loaded that have the same values in the primary key columns), for any duplicate records only the record with the lowest ROWID value is loaded into the table, and the rest are moved to the discards table.



The following restrictions apply to bulk loading with version-enabled tables in the current release:

- Bulk loading into a table with a self-referential integrity constraint is not allowed.
- Bulk loading into a workspace, other than LIVE, that has continually refreshed child workspaces is not allowed.
- Only the owner of a table or a user with the WM\_ADMIN system privilege can bulk load into a version-enabled table.
- The user that is bulk loading the version-enabled table must have the INSERT privilege for <table\_name> LT.
- User-defined triggers on version-enabled tables are not executed during bulk loading.
- Session locking mode is not enforced for the bulk-loaded rows. Use the LockRows procedure to lock these rows.

### 1.8 DDL Operations Related to Version-Enabled Tables

To perform DDL (data definition language) operations on a version-enabled table, you must use special Workspace Manager procedures before and after the DDL operations, and you must specify the name of a special table created by Workspace Manager.

You cannot perform DDL operations in the usual manner on the table or any index or trigger that refers to the table. For example, to add a column to a table named EMPLOYEES that has been version-enabled, you cannot simply enter a statement in the form ALTER TABLE EMPLOYEES ADD (column-name data-type).

The reason for these requirements is to ensure that Workspace Manager versioning metadata is updated to reflect the DDL changes. Therefore, DDL operations affecting a version-enabled table must be preceded by a call to the BeginDDL procedure, and must be concluded by a call to either the CommitDDL or RollbackDDL procedure. The BeginDDL procedure creates an empty temporary table with a name in the form <table-name>\_LTS (the S standing for skeleton). The actual DDL statement must specify the name of the temporary <table-name>\_LTS table, and must not specify the <table-name> or <table-name>\_LT name. The CommitDDL and RollbackDDL procedures delete the temporary <table-name>\_LTS table.

#### Note:

An exception to this procedure is adding valid time support to an existing version-enabled table. To add valid time support, use the AlterVersionedTable procedure, as explained in Adding Valid Time Support to an Existing Table.

The following DDL operations related to version-enabled tables are supported:

Table-related: Modifying the following table properties: logging, pctfree, pctused, initrans, next, minextents, maxextents, pctincrease, freelists, and buffer\_pool; adding and removing supplemental logging on the table; modifying the compression options on the table



- Column-related: ADD, DROP, MODIFY (but for MODIFY only the following operations: changing
  the default value of a column; changing the data type of a column that contains only null
  values or for which there are no existing data rows; changing the length of a column of
  type VARCHAR2, VARCHAR, CHAR, NCHAR, NVCHAR, or NVCHAR2; changing the scale or precision
  of a column of type NUMBER); renaming a column
  - Note that any new length, scale, or precision for a column should be adequate for any existing data in the column.
- Index-related: CREATE INDEX, DROP INDEX, ALTER INDEX (but for ALTER INDEX only the following options: logging, pctfree, initrans, initialextent, minextents, nextextent, maxextents, pctincrease, freelists, freelist groups, and buffer pool)
  - If the name of the index on a version-enabled table is longer than 26 characters, you must use the AlterVersionedTable procedure if you want to rename the index; you cannot use the ALTER INDEX statement with the RENAME clause. If the name of the index on a version-enabled table is 26 or fewer characters long, you can do either of the following to rename the index: use the AlterVersionedTable procedure, or use the ALTER INDEX statement with the RENAME clause between calls to the BeginDDL and CommitDDL procedures. See the Usage Notes for AlterVersionedTable for more information.
- Trigger-related: CREATE TRIGGER, DROP TRIGGER, ALTER TRIGGER ENABLE/DISABLE
- Referential integrity constraint-related: add, drop, enable, or disable a referential integrity constraint. For information about Workspace Manager referential integrity support, see Referential Integrity Support.
- Unique constraint-related: add, drop, enable, or disable a unique constraint. For information about Workspace Manager unique constraint support, see Unique Constraints.
- Privilege-related: grant table-level privileges to users and revoke these privileges from users.

You can create the following types of indexes on version-enabled tables: normal, bitmap, function-based normal, function-based bitmap, invisible, reverse, and domain. You cannot create or drop a partitioned or join index on a version-enabled table. (You can, however, version-enable a table that has a partitioned or join index.) You can use the compress and prefix length parameters in index DDL operations.

Invisible columns are not supported in any DDL operations.

If you try to perform an unsupported DDL operation, the change will not be made, and an exception might be raised by the CommitDDL procedure.

If the DDL operation involving a version-enabled table is on a domain index (for example, creating an R-tree index on the table), you must have the CREATE TABLE privilege.

If you need to perform DDL operations on a version-enabled table in an Oracle Label Security (OLS) environment, you can use the <code>apply\_table\_policy</code>, <code>remove\_table\_policy</code>, <code>enable\_table\_policy</code>, and <code>disable\_table\_policy</code> procedures of the SA\_POLICY\_ADMIN package on the skeleton (\_*LTS*) table, and the changes will be transferred to the version-enabled table.

The following example shows the statements needed to add a column named COMMENTS to the COLA MARKETING BUDGET table by using the special table named



COLA\_MARKETING\_BUDGET\_LTS. It also includes a DESCRIBE statement to show the addition of the column.

#### Example 1-2 DDL Operation on a Version-Enabled Table

In the preceding example, the ALTER TABLE statement specifies the COLA\_MARKETING\_BUDGET\_LTS table, which is created by the BeginDDL procedure. The CommitDDL procedure applies the change to the COLA\_MARKETING\_BUDGET table and deletes the COLA\_MARKETING\_BUDGET LTS table.

# 1.9 Constraint Support with Workspace Manager

This section describes Workspace Manager considerations relating to the use of database constraints.

- Referential Integrity Support
- Unique Constraints
- SET NULL Constraints

#### 1.9.1 Referential Integrity Support

Version-enabled tables can have referential integrity constraints, including constraints with the CASCADE and RESTRICT options; however, the following considerations and restrictions apply:

• If the parent table in a referential integrity relationship is version-enabled, the child table must be version-enabled also. (The child table is the one on which the constraint is defined.) For example, consider the following EMPLOYEE and DEPARTMENT table definitions, with a foreign key constraint added after the creation (that is, the dept\_id value in each EMPLOYEE row must match an existing dept\_id value in a DEPARTMENT row).

```
CREATE TABLE employee (
   employee_id NUMBER,
   last_name VARCHAR2(32),
   first_name VARCHAR2(32),
   dept_id NUMBER);
CREATE TABLE department (
   dept_id NUMBER,
   name VARCHAR2(32);
ALTER TABLE employee ADD CONSTRAINT emp_forkey_deptid
```



```
FOREIGN KEY (dept_id) REFERENCES department (dept_id) ON DELETE CASCADE;
```

In this example, DEPARTMENT is considered the parent and EMPLOYEE is considered the child in the referential integrity relationship; and if DEPARTMENT is version-enabled, EMPLOYEE must be version-enabled also. In this relationship definition, when a DEPARTMENT row is deleted, all its child rows in the EMPLOYEE table are deleted (cascading delete operation).

- A child table in a referential integrity relationship is allowed to be version-enabled without the parent table being version-enabled.
- The foreign key in a child table must refer to the primary key in the parent table.
- Primary key values in the parent table cannot be updated. For example, if DEPARTMENT is
  the parent table and EMPLOYEE is the child table, you cannot change the department ID of
  a department.
- Multilevel referential integrity constraints are permitted on version-enabled tables. For example, the table EMPLOYEE (emp\_id, dept\_id) could have the constraint that the department ID must exist in the table DEPARTMENT (dept\_id, dept\_name, loc\_id); and the table DEPARTMENT (dept\_id, dept\_name, loc\_id) could have the constraint that the location ID must exist in the table LOCATION (loc\_id, loc\_name). However, all tables that are involved in multilevel referential integrity constraints must be version-enabled and version-disabled together, unless all the referential integrity constraints involved have the Restrict rule. If all the constraints involved have the Restrict rule, you can version-enable the tables either all together or one at a time with child tables preceding their parent tables. The table names must be passed as a comma-delimited list to the EnableVersioning and DisableVersioning procedures.

Workspace Manager uses the static data dictionary views ALL\_WM\_RIC\_INFO and USER\_WM\_RIC\_INFO (described in Workspace Manager Static Data Dictionary Views ) to hold information pertinent to referential integrity support.

If you need to add, drop, enable, or disable a referential integrity constraint that involves two tables, it is more convenient if you perform the operation before version-enabling the tables. However, you can add, drop, enable, or disable a referential integrity constraint that involves a version-enabled table if you follow these steps:

- 1. If the parent table has been version-enabled, begin a DDL session specifying the parent table.
- 2. Begin a DDL session specifying the child table.
- 3. Alter the <table-name>\_LTS table for the child table to add the foreign key constraint. If a version-enabled table is the referenced table, specify <table-name>\_LTS for the parent table. (See DDL Operations Related to Version-Enabled Tables for information about <table-name>\_LTS tables and performing DDL operations on version-enabled tables.)
- 4. Commit the DDL changes specifying the child table.
- 5. If the parent table has been version-enables, commit the DDL changes specifying the parent table.

Example 1-3 adds a foreign key constraint. Assume that the EMPLOYEE and DEPARTMENT tables are version-enabled and are defined as follows:

```
EMPLOYEE(emp_id number primary key, dept_id number)
DEPARTMENT(dept id number primary key, dept name varchar2(30))
```



#### **Example 1-3** Adding a Referential Integrity Constraint

```
-- Begin a DDL session on the parent table.

DBMS_WM.BeginDDL('DEPARTMENT');

-- Begin a DDL session on the child table.

DBMS_WM.BeginDDL('EMPLOYEE');

-- Add the constraint between EMPLOYEE_LTS and DAPATMENT_LTS.

ALTER TABLE employee_lts ADD CONSTRAINT employee_fk FOREIGN KEY (dept_id)

REFERENCES department_lts(dept_id);

-- Commit DDL on the child table (transfers the constraint on employee_lts
-- to employee and drops employee_lts).

EXECUTE DBMS_WM.CommitDDL('EMPLOYEE');

-- Commit DDL on the parent table (drops the department_lts table).

EXECUTE DBMS WM.CommitDDL('DEPARTMENT');
```

If you are in a DDL session (that is, if you have called the BeginDDL procedure), you cannot add, drop, enable, or disable a referential integrity constraint that involves two tables if one table is version-enabled and the other is not version-enabled. Both tables must be version-enabled.

• Locking with DML Operations on Tables with Referential Integrity Constraints

# 1.9.1.1 Locking with DML Operations on Tables with Referential Integrity Constraints

When data manipulation language (DML) operations are performed on versionenabled tables that have referential integrity constraints, Workspace Manager acquired shared locks so that the following conditions are enforced:

- During an insert operation or an update operation affecting the foreign key column
  on the child table, delete operations cannot be performed on the parent table. For
  example, if DEPARTMENT is the parent table and EMPLOYEE is the child table, during
  the time that a new employee is being added or an existing employee is being
  assigned to a different department, no departments can be deleted.
- During a delete operation on the parent table, insert operations or updates operation affecting the foreign key column cannot be performed on the child table.
   For example, during the time that a department is being deleted, new employees cannot be added and existing employees cannot be assigned to different departments.



For general information about locking performed by Workspace Manager, including explanations of shared and exclusive locks, see Lock Management with Workspace Manager.

Multiple sessions can simultaneously perform either of the following, but not both of the following, DML operations simultaneously:



- Insert operations or update operations affecting the foreign key column on the child table
- Delete operations on the parent table

Multiple sessions can simultaneously perform any of the following Workspace Manager operations simultaneously:

- Use the MergeTable procedure to apply changes to a child table or parent table in different workspaces.
- Use the MergeTable procedure to apply changes to a child table in one workspace, and insert or update the child table in another workspace.
- Use the MergeTable procedure to apply changes to a parent table in one workspace, and delete from the parent table in another workspace.

One session will be blocked until the other session finishes in the following situations:

- A session tries to merge changes to a child table in one workspace, and another session tries to merge changes to the parent table in another workspace.
- A session tries to merge changes to a child table in one workspace, and another session tries to delete from the parent table.
- A session tries to merge changes to a parent table in one workspace, and another session tries to insert into a child table or change a value in the foreign key of a child table.

#### 1.9.2 Unique Constraints

Tables with unique constraints defined on them can be version-enabled. The following are supported:

- UNIQUE constraint on a single column or multiple columns
- Unique index on a single column or multiple columns
- Functional unique index on the table

The treatment of null values is the same for version-enabled tables as for tables that are not version-enabled.

Workspace Manager uses the following static data dictionary views (described in Workspace Manager Static Data Dictionary Views ) to hold information pertinent to support for unique constraints:

- ALL\_WM\_CONSTRAINTS and USER\_WM\_CONSTRAINTS contain information about columns in unique constraints on version-enabled tables.
- ALL\_WM\_CONS\_COLUMNS and USER\_WM\_CONS\_COLUMNS contain information about constraints on version-enabled tables.
- ALL\_WM\_IND\_COLUMNS and USER\_WM\_IND\_COLUMNS contain information about indexes used for enforcing unique constraints on version-enabled tables.
- ALL\_WM\_IND\_EXPRESSIONS and USER\_WM\_IND\_EXPRESSIONS contain information about functional expressions on functional unique indexes on versionenabled tables.



#### 1.9.3 SET NULL Constraints

SET NULL constraints are not supported by Workspace Manager. If a table has any SET NULL constraints, they are converted to the RESTRICT option when the table is version-enabled.

For example, the constraint on Delete set null is converted to on Delete Restrict.

### 1.10 Triggers on Version-Enabled Tables

Version-enabled tables can have triggers defined; however, the following considerations and restrictions apply.

- Only per-row triggers are supported. Per-statement triggers are not supported.
- The only call-out supported is to PL/SQL procedures. That is, the action\_type must be PL/SQL.

Any triggers that are not supported for version-enabled tables are deactivated when versioning is enabled, and are activated when versioning is disabled.

You can selectively enable specific user-defined triggers for certain kinds of events by using the SetTriggerEvents procedure.

#### 1.11 Virtual Private Database Considerations

You can use Workspace Manager in conjunction with the Oracle Virtual Private Database (VPD) technology.

Virtual private databases are described in *Oracle Database Security Guide*. However, the following considerations apply Workspace Manager in a VPD:

- Row-level security policies are not enforced during workspace operations, such as MergeWorkspace. A call to MergeWorkspace will merge all the changes made in a workspace, not just the changes that the current user can see. You can use Workspace Manager privileges (such as MERGE\_WORKSPACE) to control workspace operations.
- Row-level security policies cannot be defined on a version-enabled table by defining them only on the specified table (<table\_name>). Instead, you must define row-level security policies on all of the following that exist: <table\_name>, <table\_name>\_LOCK, <table\_name>\_CONF, <table\_name>\_DIFF, and <table\_name>\_HIST. Do not use the Workspace Manager DDL framework described in DDL Operations Related to Version-Enabled Tables (that is, do not use the BeginDDL and CommitDDL procedures) when defining row-level security policies.

# 1.12 Support for Table Synonyms

For any Workspace Manager procedure or function input parameter that calls for a table name, you can instead specify a synonym.

When Workspace Manager looks for a table, it searches in the following sequence and uses the first match for the specified name:



- 1. A table in the specified schema (or local schema if no schema is specified)
- 2. A private synonym in the specified schema (or local schema if no schema is specified)
- 3. A public synonym

# 1.13 Materialized View Support

This section describes considerations for using Workspace Manager with materialized views.

You can create a materialized view on a version-enabled table only if you specify the complete refresh method (REFRESH COMPLETE) when you create the materialized view. You cannot specify any of the following clauses in the CREATE MATERIALIZED VIEW statement:

- FAST (incremental refresh)
- ON COMMIT
- FOR UPDATE

You cannot version-enable a materialized view or the base table of a materialized view.

When the materialized view is created, its content is based on the workspace in which the session is at that time. When the materialized view is refreshed, its content is based on the workspace in which the session is when the DBMS\_MVIEW.REFRESH operation is performed. When the materialized view is created or refreshed, it shows the same data in all workspaces.

# 1.14 Spatial and Graph Topology Support

This section describes special considerations and techniques for using Workspace Manager with tables in Oracle Spatial and Graph topologies,

Topologies are documented in Oracle Spatial and Graph Topology Data Model and Network Data Model Graph Developer's Guide.

A topology consists of feature tables, as well as tables with names in the form <topology-name>\_NODE\$, <topology-name>\_EDGE\$, <topology-name>\_FACE\$, <topology-name>\_name>\_RELATION\$, and <topology-name>\_HISTORY\$. If you want to version-enable any topology tables, you must version-enable all tables associated with the topology. To do so, you must specify the topology name as the table\_name parameter to the EnableVersioning procedure, and you must specify the isTopology parameter as TRUE. For example:

```
EXECUTE DBMS WM.EnableVersioning(table name => 'xyz topo', isTopology => TRUE);
```

The preceding example version-enables the  $xyz\_topo$  topology; that is, it version-enables all feature tables associated with the  $xyz\_topo$  topology, as well as the  $xyz\_topo\_node\$$ ,  $xyz\_topo\_face\$$ ,  $xyz\_to$ 

A version-enabled topology must have at least one feature table.

To disable versioning on any topology tables, you must disable versioning on all tables associated with the topology by specifying the topology name as the table\_name parameter to the DisableVersioning procedure and the isTopology parameter as TRUE.

However, exceptions apply to the preceding guidelines about version-enabling and version-disabling topology tables in the following cases:



- If a feature table of a topology is the child table of a referential integrity constraint with CASCADE option with a table that is not in the topology
- If a feature table of a topology is the parent table of a referential integrity constraint with a table that is not in the topology

In these cases, you must version-enable or version-disable the feature table separately. That is, first call the EnableVersioning or DisableVersioning procedure on the feature table (along with any tables required by the referential integrity constraint), and then invoke the EnableVersioning or DisableVersioning procedure specifying the topology name.

- Locking Considerations with Topologies
- Additional Considerations with Topologies

#### 1.14.1 Locking Considerations with Topologies

To lock or unlock rows in tables associated with a topology, you must specify the topology name as the table\_name parameter to the LockRows or UnlockRows procedure, and you must identify the window containing the rows by using the Xmin, Ymin, Xmax, and Ymax parameters. You must also not specify the where\_clause parameter. For example:

```
EXECUTE DBMS_WM.LockRows (workspace => 'ws1', table_name => 'xyz_topo', Xmin =>
0.1, Ymin => 0.1, Xmax => 0.5, Ymax => 0.5);
```

The preceding example puts version locks on all the rows of the specified topology contained in the specified window. To edit the elements of a topology in a workspace (including the LIVE workspace), follow these steps:

- 1. Invoke the LockRows procedure to put version locks on all the elements of the topology contained in a window of interest.
- Invoke the Oracle Spatial and Graph Topology Java client loadWindow method for the same window of interest.

### 1.14.2 Additional Considerations with Topologies

The following additional considerations apply to using Workspace Manager with Spatial and Graph topologies:

- You must invoke the SDO\_TOPO.INITIALIZE\_METADATA procedure at least once on a topology before you version-enable the tables associated with the topology. (You can also invoke the SDO\_TOPO.INITIALIZE\_METADATA procedure as needed after version-enabling a topology.)
- Do not use the MergeTable, RefreshTable, or RollbackTable procedure on a version-enabled table associated with a topology. Instead, use the MergeWorkspace, RefreshWorkspace, or RollbackWorkspace procedure to merge, refresh, or roll back tables associated with a topology.

### 1.15 Workspace Manager Reserved Words and Characters

Because Workspace Manager creates internal objects using its own naming conventions, you must avoid some words and characters in the names for certain kinds objects.



Table 1-7 lists kinds of objects and restrictions that apply to their names. (See also the name length guidelines in Table 1-2 in Infrastructure for Version-Enabling of Tables.)

Table 1-7 Workspace Manager Reserved Words and Characters

| Object                            | Name Cannot Be Any of the Following   |
|-----------------------------------|---|
| Workspace                         | BASE, LIVE, or a string containing any of the following characters: / (slash), * (asterisk), , (comma), \$ (dollar sign), # (pound sign)        |
| Column in a version-enabled table | A string starting with WM\$ or WM_  |
| Index on a version-enabled table  | A string of the form <table_name>_PKI\$ or <table_name>_TI\$ based on the name of the table on which the index exists</table_name></table_name> |

# 1.16 DBMS\_WM Subprogram Categories

The Workspace Manager application programming interface (API) consists of PL/SQL subprograms (procedures and functions) in a single PL/SQL package named DBMS WM.

The subprograms can be logically grouped into the categories described in this section.



Most Workspace Manager subprograms are procedures, but a few are functions. (A function returns a value; a procedure does not return a value.)

Most functions have names starting with *Get* (such as GetConflictWorkspace and CreateSavepoint).

Reference information for all subprograms is in DBMS\_WM Package: Reference .

- Table Management Subprograms
- Workspace Management Subprograms
- Savepoint Management Subprograms
- Privilege Management Subprograms
- Lock Management Subprograms
- Conflict Management Subprograms
- Bulk Load Support Subprograms

#### 1.16.1 Table Management Subprograms

Table management subprograms enable and disable workspace management on a table, and perform other table-related operations.

Table 1-8 shows the subprograms available for table management.



**Table 1-8 Table Management Subprograms** 

| Procedure                 | Description   |
|---------------------------|---|
|                           |   |
| EnableVersioning          | Version-enables a table, creating the necessary structures to enable the table to support multiple versions of rows.  |
| DisableVersioning         | Deletes all support structures that were created to enable the table to support versioned rows.   |
| SetWoOverwriteOFF         | Disables the VIEW_WO_OVERWRITE history option that was enabled by the EnableVersioning or SetWoOverwriteON procedure, changing the option to VIEW_W_OVERWRITE (with overwrite). |
| SetWoOverwriteON          | Enables the VIEW_WO_OVERWRITE history option that was disabled by the SetWoOverwriteOFF procedure.  |
| BeginDDL                  | Starts a DDL (data definition language) session for a specified table.  |
| CommitDDL                 | Commits DDL changes made during a DDL session for a specified table, and ends the DDL session.  |
| RollbackDDL               | Rolls back (cancels) DDL changes made during a DDL session for a specified table, and ends the DDL session.   |
| RecoverAllMigratingTables | Attempts to complete the migration process on a table that was left in an inconsistent state after the Workspace Manager migration procedure failed.                            |
| RecoverAllMigratingTables | Attempts to complete the migration process on all tables that were left in an inconsistent state after the Workspace Manager migration procedure failed.                        |
| CopyForUpdate             | Allows LOB columns (BLOB, CLOB, or NCLOB) in version-enabled tables to be modified.   |
| Export                    | Exports data from a version-enabled table (all rows, or as limited by any combination of several parameters) to a staging table.  |
| Import                    | Imports data from a staging table (all rows, or as limited by any combination of several parameters) into a version-enabled table in a specified workspace.                     |

### 1.16.2 Workspace Management Subprograms

Workspace management subprograms perform operations on workspaces.

Table 1-9 shows the subprograms available for workspace management.

**Table 1-9 Workspace Management Subprograms** 

| Procedure       | Description   |
|-----------------|---|
| CreateWorkspace | Creates a new workspace in the database.  |
| GotoWorkspace   | Moves the current session to the specified workspace.   |
| SetDiffVersions | Finds differences in values in version-enabled tables for two savepoints and their common ancestor (base). It creates rows in the differences views describing these differences. |



Table 1-9 (Cont.) Workspace Management Subprograms

| Procedure             | Description   |
|-----------------------|---|
| GetDiffVersions       | Returns the names of the (workspace, savepoint) pairs on which the session has performed the SetDiffVersions operation.   |
| MergeTable            | Applies changes to a table (all rows or as specified in the WHERE clause) in a workspace to its parent workspace.   |
| MergeWorkspace        | Applies all changes in a workspace to its parent workspace, and optionally removes the workspace.   |
| RollbackWorkspace     | Discards all data changes made in the workspace to version-<br>enabled tables.  |
| RollbackTable         | Discards all changes made in the workspace to a specified table (all rows or as specified in the $\mathtt{WHERE}\ clause).$   |
| RollbackToSP          | Discards all data changes made in the workspace to version-<br>enabled tables since the specified savepoint.  |
| RefreshTable          | Applies to a workspace all changes made to a table (all rows or as specified in the WHERE clause) in its parent workspace.  |
| RefreshWorkspace      | Applies to a workspace all changes made in its parent workspace.  |
| AlterWorkspace        | Modifies the description of a workspace.  |
| ChangeWorkspaceType   | Changes a workspace that is not continually refreshed to be continually refreshed.  |
| RemoveWorkspace       | Discards all row versions associated with a workspace and deletes the workspace.  |
| RemoveWorkspaceTree   | Discards all row versions associated with a workspace and its descendant workspaces, and deletes the affected workspaces.   |
| FreezeWorkspace       | Restricts access to a workspace and the ability of users to make changes in the workspace.  |
| UnfreezeWorkspace     | Enables access and changes to a workspace, reversing the effect of the FreezeWorkspace procedure.   |
| CompressWorkspace     | Deletes removable savepoints in a workspace, and minimizes the Workspace Manager metadata structures for the workspace.   |
| CompressWorkspaceTree | Deletes removable savepoints in a workspace and all its descendant workspaces. It also minimizes the Workspace Manager metadata structures for the affected workspaces, and eliminates any redundant data that might arise from the deletion of the savepoints. |
| IsWorkspaceOccupied   | Checks whether or not a workspace has any active sessions.  |
| CreateSavepoint       | Returns the current workspace for the session.  |
| SetMultiWorkspaces    | Makes the specified workspace or workspaces visible in the multiworkspace views for version-enabled tables.   |
| GetMultiWorkspaces    | Returns the names of workspaces visible in the multiworkspace views for version-enabled tables.   |
| GetOpContext          | Returns the context of the current operation for the current session.   |
| AddAsParentWorkspace  | Adds a workspace as a parent workspace to a child workspace in a multiparent workspace environment.   |



Table 1-9 (Cont.) Workspace Management Subprograms

| Procedure                | Description   |
|--------------------------|---|
| RemoveAsParentWorkspac e | Removes a workspace as a parent workspace in a multiparent workspace environment. |

### 1.16.3 Savepoint Management Subprograms

Savepoint management subprograms perform operations related to savepoints.

Table 1-10 shows the subprograms available for savepoint management.

Table 1-10 Savepoint Management Subprograms

| B I             | December 2015   |
|-----------------|---|
| Procedure       | Description   |
| CreateSavepoint | Creates a savepoint for the current version.  |
| GotoSavepoint   | Goes to the specified savepoint in the current workspace.   |
| GotoDate        | Goes to a point at or near the specified date and time in the current workspace.  |
| GetSessionInfo  | Retrieves information about the current workspace and session context; useful for finding the session's current savepoint or instant in time. |
| AlterSavepoint  | Modifies the description of a savepoint.  |
| DeleteSavepoint | Deletes a savepoint and associated rows in version-enabled tables.  |

# 1.16.4 Privilege Management Subprograms

Privilege management subprograms grant and revoke Workspace Manager privileges.

Table 1-11 shows the subprograms available for privilege management.

**Table 1-11 Privilege Management Subprograms** 

| Procedure           | Description   |
|---------------------|---|
| GrantWorkspacePriv  | Grants workspace-level privileges to users, roles, or PUBLIC.   |
| RevokeWorkspacePriv | Revokes workspace-level privileges from users and roles.  |
| GrantSystemPriv     | Grants privileges on all workspaces to users, roles, or PUBLIC.   |
| RevokeSystemPriv    | Revokes system-level privileges from users and roles.   |
| GetPrivs            | Returns a comma-delimited list of all privileges that the current user has for the specified workspace. |

#### 1.16.5 Lock Management Subprograms

Lock management subprograms control Workspace Manager locking.

Table 1-12 shows the subprograms available for lock management.



Table 1-12 Lock Management Subprograms

| Procedure               | Description   |
|-------------------------|---|
| SetLockingON            | Enables Workspace Manager locking for the current session.  |
| SetLockingOFF           | Disables Workspace Manager locking for the current session.   |
| SetWorkspaceLockModeON  | Enables Workspace Manager locking for the specified workspace.  |
| SetWorkspaceLockModeOFF | Disables Workspace Manager locking for the specified workspace.   |
| GetLockMode             | Returns the locking mode for the current session, which determines whether or not access is enabled to versioned rows and corresponding rows in the previous version. |
| LockRows                | Controls access to versioned rows in a specified table and to corresponding rows in the parent workspace.   |
| UnlockRows              | Enables access to versioned rows in a specified table and to corresponding rows in the parent workspace.  |

### 1.16.6 Conflict Management Subprograms

Conflict management subprograms detect and resolve conflicts between workspaces.

Table 1-13 shows the subprograms available for conflict management.

**Table 1-13 Conflict Management Subprograms** 

| Procedure            | Description  |
|----------------------|--|
| SetConflictWorkspace | Determines whether or not conflicts exist between a workspace and its parent workspace.  |
| GetConflictWorkspace | Returns the name of the workspace on which the session has performed the SetConflictWorkspace procedure.                                   |
| BeginResolve         | Starts a conflict resolution session.  |
| ResolveConflicts     | Resolves conflicts between workspaces.   |
| CommitResolve        | Ends a conflict resolution session and saves (makes permanent) any changes in the workspace since the BeginResolve procedure was executed. |
| RollbackResolve      | Quits a conflict resolution session and discards all changes in the workspace since the BeginResolve procedure was executed.               |

### 1.16.7 Bulk Load Support Subprograms

Bulk load support subprograms enable SQL\*Loader to be used for bulk loading data into version-enabled tables, as explained in Bulk Loading into Version-Enabled Tables.

Table 1-14 shows the subprograms available for bulk loading support.

Table 1-14 Bulk Loading Support Subprograms

| Procedure           | Description  |
|---------------------|--|
| GetBulkLoadVersion  | Returns a version number to be specified when you call the BeginBulkLoading procedure.         |
| BeginBulkLoading    | Starts the bulk loading process for a version-enabled table.                                   |
| CommitBulkLoading   | Ends the bulk loading process for a version-enabled table by committing the bulk load changes. |
| RollbackBulkLoading | Rolls back changes made to a version-enabled table during a bulk load operation.               |

# 1.17 Simplified Examples Using Workspace Manager

This topic presents two simplified examples of using Workspace Manager to try out some scenarios and select one of them.

Each example uses workspaces and one or more savepoints. One example (in Example: Warehouse Expansion Options) uses the <code>OE.WAREHOUSES</code> table in the Oracle sample schemas.

The examples refer to concepts that were explained in this chapter, and they use procedures documented in DBMS\_WM Package: Reference .

- Example: Marketing Budget Options
- Example: Warehouse Expansion Options

#### 1.17.1 Example: Marketing Budget Options

In Example 1-4, a soft drink (cola) manufacturer has four products, each with a marketing manager and a marketing budget. Because of an exceptional opportunity for growth in the market for one product (cola\_b), the company wants to do *what-if* analyses involving different managers and budget amounts.

#### **Example 1-4 Marketing Budget Options**

```
-- INITIAL SET-UP
--- Create the user for schema objects.

CREATE USER wm_developer IDENTIFIED BY password;

-- Grant regular privileges.

GRANT create session,
    unlimited tablespace,
    create table

TO wm_developer;

-- Grant WM-specific privileges (with grant_option = YES).

EXECUTE DBMS_WM.GrantSystemPriv ('ACCESS_ANY_WORKSPACE, MERGE_ANY_WORKSPACE,
    CREATE_ANY_WORKSPACE, REMOVE_ANY_WORKSPACE, ROLLBACK_ANY_WORKSPACE',
    'wm_developer', 'YES');

-- CREATE AND POPULATE DATA TABLE --
```



```
______
CONNECT wm developer
-- Enter password when prompted.
-- Cleanup: remove B focus 2 workspace if it exists from previous run.
EXECUTE DBMS WM.RemoveWorkspace ('B focus 2');
-- Create a table for the annual marketing budget for
-- several cola (soft drink) products.
-- Each row will contain budget data for a specific
-- product. Note: This table does not reflect recommended
-- database design. (For example, a manager ID should
-- be used, not a name.) It is deliberately oversimplified
-- for purposes of illustration.
CREATE TABLE cola marketing budget (
 product id NUMBER PRIMARY KEY,
 product name VARCHAR2(32),
 manager VARCHAR2(32), -- Here a name, just for simplicity
 budget NUMBER -- Budget in millions of dollars. Example: 3 = $3,000,000.
-- Version-enable the table. Specify hist option of VIEW WO OVERWRITE so that
-- the COLA MARKETING BUDGET HIST view contains complete history information
-- about data changes.
EXECUTE DBMS WM.EnableVersioning ('cola marketing budget', 'VIEW WO OVERWRITE');
INSERT INTO cola marketing budget VALUES(
 1,
  'cola_a',
  'Alvarez',
  2.0
);
INSERT INTO cola marketing budget VALUES (
  'cola b',
  'Baker',
 1.5
);
INSERT INTO cola marketing budget VALUES(
  'cola_c',
  'Chen',
 1.5
INSERT INTO cola marketing budget VALUES(
  4,
  'cola d',
  'Davis',
  3.5
);
COMMIT;
-- Relevant data values now in LIVE workspace:
-- 1, cola a, Alvarez, 2.0
-- 2, cola_b, Baker, 1.5
-- 3, cola c, Chen, 1.5
-- 4, cola d, Davis, 3.5
-- CREATE WORKSPACES --
```

```
______
-- Create workspaces for the following scenario: a major marketing focus
-- for the cola b product. Managers and budget amounts for each
-- product can change, but the total marketing budget cannot grow.
-- One scenario (B focus 1) features a manager with more expensive
-- plans (which means more money taken from other products' budgets).
-- The other scenario (B focus 2) features a manager with less expensive
-- plans (which means less money taken from other products' budgets).
-- Two workspaces (B focus 1 and B focus 2) are created as child workspaces
-- of the LIVE database workspace.
EXECUTE DBMS WM.CreateWorkspace ('B focus 1');
EXECUTE DBMS WM.CreateWorkspace ('B focus 2');
-- WORK IN FIRST WORKSPACE --
-- Enter the B focus 1 workspace and change the cola b manager to Beasley and
-- raise the cola b budget amount by 1.5 to bring it to 3.0. Reduce all other
-- products' budget amounts by 0.5 to stay within the overall budget.
EXECUTE DBMS WM.GotoWorkspace ('B focus 1');
UPDATE cola marketing budget
 SET manager = 'Beasley' WHERE product name = 'cola b';
UPDATE cola marketing budget
 SET budget = 3 WHERE product name = 'cola b';
UPDATE cola marketing budget
 SET budget = 1.5 WHERE product name = 'cola a';
UPDATE cola marketing budget
 SET budget = 1 WHERE product name = 'cola c';
UPDATE cola marketing budget
 SET budget = 3 WHERE product name = 'cola d';
COMMIT;
-- Relevant data values now in B focus 1 workspace::
-- 1, cola a, Alvarez, 1.5
-- 2, cola_b, Beasley, 3.0
-- 3, cola_c, Chen, 1.0
-- 4, cola d, Davis, 3.0
-- Freeze this workspace to prevent any changes until workspace is unfrozen.
-- However, first go to the LIVE workspace, because a workspace cannot be frozen
-- if any users (including you) are in it.
EXECUTE DBMS WM.GotoWorkspace ('LIVE');
EXECUTE DBMS WM.FreezeWorkspace ('B focus 1');
-- CREATE ANOTHER SCENARIO IN SECOND WORKSPACE --
______
-- Enter the B_focus_2 workspace and change the cola_b manager to Burton and
-- raise the cola b budget amount by 0.5 to bring it to 2.0. Reduce only the
-- cola d amount by 0.5 to stay within the overall budget.
EXECUTE DBMS WM.GotoWorkspace ('B focus 2');
UPDATE cola marketing budget
 SET manager = 'Burton' WHERE product name = 'cola b';
UPDATE cola marketing budget
 SET budget = 2 WHERE product name = 'cola b';
UPDATE cola marketing budget
```

```
SET budget = 3 WHERE product name = 'cola d';
-- Relevant data values now in B focus 2 workspace::
-- 1, cola a, Alvarez, 2.0 (no change from LIVE)
-- 2, cola b, Burton, 2.0
-- 3, cola_c, Chen, 1.5 (no change from LIVE)
-- 4, cola d, Davis, 3.0 (same manager, new budget)
-- Create a savepoint (B focus 2 SP1), then change scenario to
-- raise cola b budget and reduce cola d budget by 0.5 each.
EXECUTE DBMS WM.CreateSavepoint ('B focus 2', 'B focus 2 SP1');
UPDATE cola marketing budget
 SET budget = 2.5 WHERE product name = 'cola b';
UPDATE cola marketing budget
 SET budget = 2.5 WHERE product name = 'cola d';
COMMIT;
-- Relevant data values now in B focus 2 workspace:
-- 1, cola a, Alvarez, 2.0 (no change from LIVE)
-- 2, cola_b, Burton, 2.5
-- 3, cola c, Chen, 1.5 (no change from LIVE)
-- 4, cola d, Davis, 2.5 (same manager, new budget)
-- Discard this scenario; roll back to row values at the time savepoint
-- B focus 2 SP1 was created. First, though, get out of the workspace
-- so it can be rolled back (no users in it).
EXECUTE DBMS WM.GotoWorkspace ('LIVE');
EXECUTE DBMS WM.RollbackToSP ('B focus 2', 'B focus 2 SP1');
-- Go back to the B focus 2 workspace and display current values
-- (should include budget of 2 for cola b and 3 for cola d).
EXECUTE DBMS WM.GotoWorkspace ('B focus 2');
SELECT * FROM cola marketing budget;
-- SELECT SCENARIO AND UPDATE DATABASE --
-- Assume that you have decided to adopt the scenario of the second
-- workspace (B focus 2) using that workspace's current values.
-- First go to the LIVE workspace, because a workspace cannot be removed
-- or merged if any users (including you) are in it.
EXECUTE DBMS WM.GotoWorkspace ('LIVE');
-- Unfreeze the first workspace and remove it to discard any changes there.
EXECUTE DBMS WM.UnfreezeWorkspace ('B focus 1');
EXECUTE DBMS WM.RemoveWorkspace ('B focus 1');
-- Apply changes in the second workspace to the LIVE database workspace.
-- Note that the workspace is not removed by default after MergeWorkspace.
EXECUTE DBMS_WM.MergeWorkspace ('B_focus_2');
-- Display the current data values as seen by the LIVE workspace.
SELECT * FROM cola marketing budget;
-- DISABLE VERSIONING --
```

```
-- Disable versioning on the table because you are finished testing scenarios.
-- Set force parameter to TRUE if you want to force the disabling even
-- if changes were made in a non-LIVE workspace.

EXECUTE DBMS WM.DisableVersioning ('cola marketing budget', TRUE);
```

#### 1.17.2 Example: Warehouse Expansion Options

In Example 1-5, a company that uses the Oracle sample schemas decided that it needs additional warehouse space. It wants to consider two scenarios: a single large warehouse in Town A, and two smaller warehouses in Town B and Town C that together offer more total storage capacity. There are potential advantages and disadvantages to each scenario, and financial and legal issues to be resolved with each. Later, the company decides that it might need even more warehouse space under each scenario, so it wants to consider the same additional warehouse in each scenario.

Example 1-5 creates a workspace for each scenario; and within each workspace it creates a savepoint before adding an extra new warehouse to the table, because the company might decide not to use the extra warehouse. The warehouse rows are stored on the OE.WAREHOUSES table, which is part of the Oracle sample schemas.

#### **Example 1-5 Warehouse Expansion Options**

```
-- INITIAL SET-UP
______
-- Clean up from any previous running of this procedure.
DROP USER wm developer CASCADE;
-- Create the user for schema objects.
CREATE USER wm developer IDENTIFIED BY password;
-- Grant regular privileges.
GRANT create session,
 unlimited tablespace,
 create table
TO wm developer;
-- Grant privileges on tables to be modified.
GRANT select, insert, delete, update ON oe.warehouses TO wm developer;
GRANT select, insert, delete, update ON hr.locations TO wm developer;
-- Grant WM-specific privileges (with grant option = YES).
EXECUTE DBMS WM.GrantSystemPriv ('ACCESS ANY WORKSPACE, MERGE ANY WORKSPACE,
CREATE ANY WORKSPACE, REMOVE ANY WORKSPACE, ROLLBACK ANY WORKSPACE',
 'wm developer', 'YES');
-- WM ADMIN ROLE grants the ability to version-enable a table in another schema.
GRANT wm admin role TO wm developer;
-- Create rows for new locations, since a valid location ID is needed for each
-- proposed new warehouse.
INSERT INTO hr.locations VALUES
   (4000, '123 Any Street', '01234', 'Town A', 'MA', 'US');
INSERT INTO hr.locations VALUES
   (4100, '456 Some Street', '01235', 'Town B', 'MA', 'US');
INSERT INTO hr.locations VALUES
   (4200, '789 Other Street', '01236', 'Town C', 'MA', 'US');
INSERT INTO hr.locations VALUES
```



```
(4300, '1 Yetanother Street', '01237', 'Town D', 'MA', 'US');
______
-- CREATE AND VERSION-ENABLE THE DATA TABLE --
CONNECT wm developer
-- Enter password when prompted.
set echo on
set serveroutput on
-- Version-enable the OE.WAREHOUSES table. Specify hist option of
-- VIEW WO OVERWRITE so that the WAREHOUSES HIST view contains
-- complete history information about data changes. However, because
-- OE.WAREHOUSES is the parent table in a referential integrity constraint
-- with OE.INVENTORIES, you must also version-enable that table.
EXECUTE DBMS WM.EnableVersioning ('OE.WAREHOUSES, OE.INVENTORIES', hist =>
'VIEW WO OVERWRITE');
______
-- CREATE AND USE WORKSPACES --
-- The company has decided that it needs additional warehouse space.
-- It wants to consider two scenarios: a single large warehouse in Town A,
-- and two smaller warehouses in Town B and Town C that together offer more
-- total storage capacity. There are potential advantages and disadvantages
-- to each scenario, and financial and legal issues to be resolved with each.
-- Later, the company decides that it might need even more warehouse
-- space under each scenario, so it wants to consider the same additional
-- warehouse in each scenario.
-- Create a workspace for each scenario, with both created as child
-- workspaces of the LIVE database workspace.
-- In workspace large warehouse, add one row for the single large warehouse.
-- In workspace smaller warehouses, add two rows, one for each warehouse.
-- Also, within each workspace create a savepoint before adding the
-- extra warehouse, because the company might decide it does not
-- need the warehouse.
EXECUTE DBMS WM.CreateWorkspace (workspace => 'large warehouse');
EXECUTE DBMS WM.CreateWorkspace (workspace => 'smaller warehouses');
-- Set up the first scenario: Go to the large warehouse workspace and first add
-- one row for a warehouse.
EXECUTE DBMS WM.GotoWorkspace (workspace => 'large warehouse');
INSERT INTO oe.warehouses VALUES (10, NULL, 'Town A', 4000,
 SDO GEOMETRY (2001, 8307,
  SDO_POINT_TYPE(-71.00703, 42.27099, NULL), NULL, NULL));
UPDATE oe.warehouses SET warehouse_spec = sys.xmltype.createxml(
'<?xml version="1.0"?>
<Warehouse>
<Building>Owned</Building>
<Area>100000</Area>
<Docks>2</Docks>
<DockType>Side load</DockType>
<WaterAccess>Y</WaterAccess>
```

```
<RailAccess>Y</RailAccess>
<Parking>Lot</Parking>
<VClearance>15 ft</VClearance>
</Warehouse>'
) WHERE warehouse id = 10;
COMMIT;
-- Create a savepoint so that you can, if necessary, roll back to the point
-- before the extra warehouse was added.
EXECUTE DBMS_WM.CreateSavepoint ('large_warehouse', 'large_warehouse_add_wh');
-- Add another warehouse for this scenario.
INSERT INTO oe.warehouses VALUES (11, NULL, 'Town D', 4300,
  SDO GEOMETRY (2001, 8307,
  SDO POINT TYPE(-71.00707, 42.35226, NULL), NULL, NULL));
UPDATE oe.warehouses SET warehouse spec = sys.xmltype.createxml(
'<?xml version="1.0"?>
<Warehouse>
<Building>Leased</Building>
<Area>55000</Area>
<Docks>1</Docks>
<DockType>Rear load</DockType>
<WaterAccess>N</WaterAccess>
<RailAccess>N</RailAccess>
<Parking>Street</Parking>
<VClearance>10 ft</VClearance>
</Warehouse>'
) WHERE warehouse id = 11;
COMMIT;
-- Freeze this workspace to prevent any changes until the workspace is unfrozen.
-- However, first go to the LIVE workspace, because a workspace cannot be frozen
-- if any users (including you) are in it.
EXECUTE DBMS WM.GotoWorkspace ('LIVE');
EXECUTE DBMS WM.FreezeWorkspace ('large warehouse');
-- Set up the second scenario: Go to the smaller warehouses workspace and first
-- add two rows for the smaller warehouses.
EXECUTE DBMS WM.GotoWorkspace ('smaller warehouses');
INSERT INTO oe.warehouses VALUES (10, NULL, 'Town B', 4100,
  SDO GEOMETRY (2001, 8307,
  SDO POINT TYPE(-71.02439, 42.28628, NULL), NULL, NULL));
INSERT INTO oe.warehouses VALUES (11, NULL, 'Town C', 4200,
  SDO GEOMETRY (2001, 8307,
  SDO POINT TYPE(-70.97980, 42.37961, NULL), NULL, NULL));
UPDATE oe.warehouses SET warehouse spec = sys.xmltype.createxml(
'<?xml version="1.0"?>
<Warehouse>
<Building>Owned</Building>
<Area>60000</Area>
<Docks>1</Docks>
<DockType>Side load</DockType>
<WaterAccess>Y</WaterAccess>
<RailAccess>Y</RailAccess>
```

```
<Parking>Lot</Parking>
<VClearance>15 ft</VClearance>
</Warehouse>'
) WHERE warehouse id = 10;
UPDATE oe.warehouses SET warehouse spec = sys.xmltype.createxml(
'<?xml version="1.0"?>
<Warehouse>
<Building>Leased</Building>
<Area>550000</Area>
<Docks>1</Docks>
<DockType>Rear load
<WaterAccess>N</WaterAccess>
<RailAccess>Y</RailAccess>
<Parking>Street</Parking>
<VClearance>12 ft</VClearance>
</Warehouse>'
) WHERE warehouse id = 11;
COMMIT:
-- Create a savepoint so that you can, if necessary, roll back to the point
-- before the extra warehouse was added.
EXECUTE DBMS WM.CreateSavepoint ('smaller warehouses', 'smaller warehouses add wh');
-- Add the extra warehouse for this scenario.
INSERT INTO oe.warehouses VALUES (12, NULL, 'Town D', 4300,
  SDO GEOMETRY (2001, 8307,
  SDO POINT TYPE(-71.00707, 42.35226, NULL), NULL, NULL));
UPDATE oe.warehouses SET warehouse spec = sys.xmltype.createxml(
'<?xml version="1.0"?>
<Warehouse>
<Building>Leased</Building>
<Area>55000</Area>
<Docks>1</Docks>
<DockType>Rear load</DockType>
<WaterAccess>N</WaterAccess>
<RailAccess>N</RailAccess>
<Parking>Street</Parking>
<VClearance>10 ft</VClearance>
</Warehouse>'
) WHERE warehouse id = 12;
COMMIT;
-- SELECT A SCENARIO, AND APPLY IT --
-- Later, the company makes its decisions:
-- 1. Add two smaller warehouses.
-- 2. Do not add the extra warehouse (that is, no third new warehouse).
-- Consequently, you need to discard the first scenario (large_warehouse
-- workspace) completely, discard the warehouse addition in the second
-- scenario (roll back to smaller_warehouses_add_wh savepoint), and
-- apply the second scenario.
-- First go to the LIVE workspace, because a workspace cannot be removed
-- or merged if any users (including you) are in it.
EXECUTE DBMS WM.GotoWorkspace ('LIVE');
```

```
-- Unfreeze the first workspace and remove it to discard any changes there.
EXECUTE DBMS WM.UnfreezeWorkspace ('large warehouse');
EXECUTE DBMS WM.RemoveWorkspace ('large warehouse');
-- Rollback the workspace for the second scenario to the savepoint created
-- before the extra warehouse was added.
EXECUTE DBMS WM.RollbackToSP ('smaller warehouses', 'smaller warehouses add wh');
-- Apply changes in the smaller warehouses workspace to the LIVE database
-- workspace; use the remove workspace parameter to remove the
-- smaller warehouses workspace after the merge.
EXECUTE DBMS WM.MergeWorkspace ('smaller warehouses', remove workspace => TRUE);
-- The OE.WAREHOUSES table now has the desired data (two additional warehouses
-- from the smaller warehouses scenario). Display the IDs and names just to be
-- sure.
SELECT warehouse id, warehouse name FROM oe.warehouses
  ORDER BY warehouse id;
-- Disable versioning on the table because you are finished testing scenarios.
-- Set the force parameter to TRUE to force disabling even though changes
-- were made in a non-LIVE workspace. You must also version-disable
-- the other tables previously version-enabled (along with OE.WAREHOUSES).
EXECUTE DBMS WM.DisableVersioning ('OE.WAREHOUSES, OE.INVENTORIES', force =>
TRUE);
-- Clean up by deleting the rows that were added to the OE.WAREHOUSES table.
DELETE FROM oe.warehouses WHERE warehouse id >= 10;
-- Clean up by deleting the locations that were added.
DELETE FROM hr.locations WHERE location_id >= 4000;
```

The SELECT statement near the end of Example 1-5 displays the IDs and names of warehouses in the OE. WAREHOUSES table, including the newly added warehouses in Town B and Town C, as shown in the following example:

```
SELECT warehouse id, warehouse name FROM oe.warehouses
  ORDER BY warehouse id;
```

WAREHOUSE ID WAREHOUSE NAME

1 Southlake, Texas

- 2 San Francisco
- 3 New Jersey
- 4 Seattle, Washington
- 5 Toronto
- 6 Sydney
- 7 Mexico City
- 8 Beijing
- 9 Bombay
- 10 Town B
- 11 Town C



# Workspace Manager Events

Certain applications may be interested in knowing what Workspace Manager operations are being performed and may want to take some actions based on that. Several types of Workspace Manager operations can be captured as events.

Workspace Manager provides a framework for communicating these events asynchronously to the interested applications. The applications can then take some actions based on the event. Some scenarios in which events can be used include the following:

- An application wants to be notified whenever a workspace is merged to LIVE so that it can refresh its data.
- Workspace data needs to be archived whenever a new savepoint is created.

The Workspace Manager event framework is built on the Oracle Advanced Queuing (AQ) capability. Messaging features provided by AQ, such as asynchronous notification, persistence, propagation, access control, history, and rule-based subscription, can be used for Workspace Manager events.

Workspace Manager creates a multiconsumer queue where events are enqueued. The relevant information about the event, such as the type of event, the user and workspace that triggered the event, and the name of the versioned table, is initialized in the event payload and enqueued. Applications can subscribe to these events, optionally specifying a rule for their subscriptions. Only the events that satisfy the rule will be applicable to the subscriber. Subscribers can get event notification in variety of ways, such as listening for the events in the queue, registering a callback for notification, or explicitly dequeuing events from the queue.

Because events are communicated asynchronously to the other applications, the performance of the workspace operation generating the event is not affected.



To use Workspace Manager events in an application, you must understand the relevant AQ concepts and techniques described in *Oracle Database Advanced Queuing User's Guide*.

This chapter contains the following major sections:

- List of Workspace Manager Events
   The following table lists the Workspace Manager events and when each occurs.
- Event Parameters

When an event occurs, information is stored in parameters that are bundled into an object type called WMSYS.WM\$EVENT\_TYPE and enqueued into the event queue. A subscriber can dequeue the event object on receiving notification.

- ALLOW\_CAPTURE\_EVENTS System Parameter
   The Workspace Manager system parameter ALLOW\_CAPTURE\_EVENTS can be used to capture events.
- AQ Operations and Workspace Manager Events
   This section describes Advanced Queuing objects and techniques relevant to developers of applications that work with captured Workspace Manager events.

# 2.1 List of Workspace Manager Events

The following table lists the Workspace Manager events and when each occurs.

**Table 2-1 Workspace Manager Events** 

| Event                      | Occurs   |
|----------------------------|--|
| TABLE_MERGE_W_REMOVE_DATA  | When MergeTable is invoked with remove_data set to TRUE.   |
| TABLE_MERGE_WO_REMOVE_DATA | When MergeTable is invoked with remove_data set to FALSE.  |
| TABLE_REFRESH              | When RefreshTable is invoked.  |
| TABLE_ROLLBACK             | When RollbackTable is invoked.   |
| WORKSPACE_COMPRESS         | When CompressWorkspace or CompressWorkspaceTree is invoked.  |
| WORKSPACE_CREATE           | When CreateWorkspace is invoked.   |
| WORKSPACE_MERGE_W_REMOVE   | When MergeWorkspace is invoked with remove_workspace set to TRUE.  |
| WORKSPACE_MERGE_WO_REMOVE  | When MergeWorkspace is invoked with remove_workspace set to FALSE.   |
| WORKSPACE_REFRESH          | When RefreshWorkspace is invoked.  |
| WORKSPACE_REMOVE           | When RemoveWorkspace or RemoveWorkspaceTree is invoked.  |
| WORKSPACE_ROLLBACK         | When RollbackWorkspace is invoked.   |
| WORKSPACE_VERSION          | When a new version is created in the workspace as a result of the creation of an explicit or implicit savepoint. (Savepoints are described in Using Savepoints.) |

## 2.2 Event Parameters

When an event occurs, information is stored in parameters that are bundled into an object type called WMSYS.WM\$EVENT\_TYPE and enqueued into the event queue. A subscriber can dequeue the event object on receiving notification.

The following table describes the Workspace Manager event parameters.

**Table 2-2 Workspace Manager Event Parameters** 

| <b>Event Parameter</b> | Data Type      | Description                        |
|------------------------|----------------|------------------------------------|
| event_name             | VARCHAR2 (128) | Name indicating the type of event. |



| <b>Event Parameter</b> | Data Type   | Description   |
|------------------------|---|---|
| workspace_name         | VARCHAR2 (128)  | Workspace that caused the event to occur.   |
| parent_workspace_name  | VARCHAR2(128)   | Parent workspace of the workspace that caused the event to occur.   |
| user_name              | VARCHAR2 (128)  | User that caused the event to occur.  |
| table_name             | VARCHAR2 (128)  | Version-enabled table on which the event occurred. If this parameter does not apply to an event, it is null.          |
| aux_params             | WMSYS.WM\$NV_PAIR_NT_<br>TYPE (which is table of<br>WMSYS.WM\$NV PAIR TYP | A nested table of (name,value) pairs that can contain additional information about the event.                         |
|                        | E)  | For TABLE_xxx events, it has one row containing the WHERE clause string used for the operation.                       |
|                        |   | For WORKSPACE_VERSION events, it has one row containing the savepoint name associated with the newly created version. |

Table 2-2 (Cont.) Workspace Manager Event Parameters

# 2.3 ALLOW\_CAPTURE\_EVENTS System Parameter

The Workspace Manager system parameter ALLOW\_CAPTURE\_EVENTS can be used to capture events.

Before you can capture any Workspace Manager events, you must use the SetSystemParameter procedure to set the Workspace Manager system parameter ALLOW\_CAPTURE\_EVENTS to the value ON. This does not, however, cause any events to be captured; to capture events, you must use the SetCaptureEvent procedure.

You can later disallow the capture of Workspace Manager events by using the SetSystemParameter procedure to set ALLOW\_CAPTURE\_EVENTS to the value OFF, but you must first ensure that no events are currently being captured. Example 2-1 shows the sequence of procedure calls for enabling and disabling the capture of all events, and starting and stopping the capture all events.

#### **Example 2-1 Capturing Workspace Manager Events**

```
-- Allow Workspace Manager events to be captured. (Required for SetCaptureEvent)

EXECUTE DBMS_WM.SetSystemParameter ('ALLOW_CAPTURE_EVENTS', 'ON');

-- Start capturing all Workspace Manager events.

EXECUTE DBMS_WM.SetCaptureEvent ('ALL_EVENTS','ON');

.

-- Stop capturing all Workspace Manager events.

EXECUTE DBMS_WM.SetCaptureEvent ('ALL_EVENTS','OFF');

-- Disallow capture of Workspace Manager events.

EXECUTE DBMS_WM.SetSystemParameter ('ALLOW_CAPTURE_EVENTS', 'OFF');
```



# 2.4 AQ Operations and Workspace Manager Events

This section describes Advanced Queuing objects and techniques relevant to developers of applications that work with captured Workspace Manager events.

- Workspace Manager Event Queue Administration
- Privileges and Access Control for Queues
- Rule-Based Subscription
- Listening for Events
- Asynchronous Notification

## 2.4.1 Workspace Manager Event Queue Administration

Workspace Manager creates a multiconsumer queue named WMSYS.WM\$EVENT\_QUEUE based on a queue table named WMSYS.WM\$EVENT\_QUEUE\_TABLE. The queue payload type is WMSYS.WM\$EVENT TYPE, which is an object type.

AQ creates some views for the queue that can be used for administrative purposes. Table 2-3 describes the views of interest to developers of Workspace Manager applications.

Table 2-3 AQ Administrative Views for Workspace Manager

| View Name                             | Description  |
|---------------------------------------|--|
| WMSYS.AQ\$WM\$EVENT_<br>QUEUE_TABLE   | Describes the queue table in which events are stored. This view can be used for querying the events. The AQ_ADMINISTRATOR_ROLE role and the WM_ADMIN system privilege are granted select privileges on this view.  |
| WMSYS.AQ\$WM\$EVENT_<br>QUEUE_TABLE_S | Displays all the subscribers for the event queue; also displays the transformation for the subscriber if it was created with one. The AQ_ADMINISTRATOR_ROLE role and the WM_ADMIN system privilege are granted select privileges on this view.   |
| WMSYS.AQ\$WM\$EVENT_<br>QUEUE_TABLE_R | Displays only the rule-based subscribers for all queues in a given queue table, as well as the text of the rule defined by each subscriber. Also displays the transformation for the subscriber if one was specified. The AQ_ADMINISTRATOR_ROLE role and the WM_ADMIN system privilege are granted select privileges on this view. |

## 2.4.2 Privileges and Access Control for Queues

The database administrator has several options for granting privileges and access to queues. Some possible scenarios include:

Grant the system privileges ENQUEUE ANY QUEUE and DEQUEUE ANY QUEUE directly
to a database user by using the DBMS\_AQADM.GRANT\_SYSTEM\_PRIVILEGE procedure,
and optionally later revoke privileges by using the
DBMS\_AQADM.REVOKE\_SYSTEM\_PRIVILEGE procedure.



- Grant the queue privileges ENQUEUE and DEQUEUE to the event queue
   WMSYS.WM\$EVENT\_QUEUE to a database user by using the
   DBMS\_AQADM.GRANT\_QUEUE\_PRIVILEGE procedure, and optionally later revoke privileges by using the DBMS\_AQADM.REVOKE\_QUEUE\_PRIVILEGE procedure.
- Grant the role AQ\_ADMINISTRATOR\_ROLE to a database user to give that user administrative privileges on any queue.

Example 2-2 shows privileges being granted for a user to subscribe to the event queue and dequeue events.

#### **Example 2-2 Granting Privileges for Queue Access**

```
-- Do the following while connected as SYSDBA.
-- These privileges are required for the user to execute AQ packages.
grant execute on DBMS_AQ to SCOTT;
grant execute on DBMS_AQADM to SCOTT;

-- Grant privilege to SCOTT for subscribing to the event queue.
exec DBMS_AQADM.GRANT_SYSTEM_PRIVILEGE('MANAGE_ANY','SCOTT');

-- Grant privilege to SCOTT to dequeue events. (As an alternative, you could use
-- DBMS_AQADM.GRANT_QUEUE_PRIVILEGE to grant the DEQUEUE privilege on
-- WMSYS.WM$EVENT_QUEUE.)
exec DBMS_AQADM.GRANT_SYSTEM_PRIVILEGE('DEQUEUE_ANY','SCOTT');
```

## 2.4.3 Rule-Based Subscription

An event can be delivered to multiple recipients based on event parameters. You can define a rule-based subscription for the event queue as the mechanism for specifying interest in receiving events. Subscriber rules are then used to evaluate recipients for event delivery. A null rule indicates that the subscriber wishes to receive all events.

Example 2-3 creates a rule-based subscription for user SCOTT to deliver WORKSPACE\_MERGE\_WO\_REMOVE events when the parent workspace is the LIVE workspace.

#### Example 2-3 Rule-Based Subscription for Workspace Manager Events



## 2.4.4 Listening for Events

The listen call is a blocking call that can be used to wait for events on a queue or a list of subscriptions. If the listen returns successfully, a dequeue must be used to retrieve the event.

Example 2-4 listens for events on an event queue.

#### **Example 2-4** Listening for a Workspace Manager Event

```
rem The following example shows how an application can listen for
rem an event. Explicit dequeue must be performed to get the actual
rem event parameters. The user SCOTT must have sufficient privileges
rem as described in the "Access Control" section.
connect scott
-- Enter password when prompted.
set serveroutput on
DECLARE
qlist dbms_aq.aq$_agent_list_t;
agent_w_msg sys.aq$_agent;
listen timeout exception;
pragma exception_init(listen_timeout, -25254);
BEGIN
 qlist(0) := sys.aq$ agent('MERGE LISTENER', 'WMSYS.WM$EVENT QUEUE', NULL);
 dbms output.put line ('Listening on event queue.');
 BEGIN
 DBMS AQ.LISTEN(
        agent list => qlist,
        wait \Rightarrow 30,
        agent => agent w msg);
        dbms output.put line(agent w msg.name) ;
        /* The event can be dequeued here to get the event data */
EXCEPTION
       when listen timeout THEN
              null:
END;
END;
```

## 2.4.5 Asynchronous Notification

Asynchronous notification allows clients to receive notification of an event of interest. The client can use it to monitor multiple subscriptions. The client does not have to be connected to the database to receive notifications regarding its subscriptions.



If an application registers for asynchronous notification of Workspace Manager events using callbacks, the minimum values for the following init.ora parameters should be:

- aq\_tm\_processes = 1
- job queue processes = 2

Example 2-5 registers for a callback to receive asynchronous notification of events.

#### **Example 2-5 Receiving Asynchronous Notification of Events**

```
rem Example of how to register for a callback to the event
rem queue on behalf of a subscriber. Subscriber has already
rem been defined in previous section. The callback is
rem invoked by the AQ framework whenever an event satisfying the
rem rule for the subscriber occurs. The minimum values for
rem the following init.ora parameters should be set as follows.
rem aq tm processes = 1
rem job queue processes = 2
rem The user SCOTT must have sufficient privileges.
CONNECT scott
-- Enter password when prompted.
CREATE TABLE merge log
             varchar2(128),
 event name
 workspace name varchar2(128),
 parent workspace name varchar2(128),
 user name varchar2(128)
);
CREATE OR REPLACE PROCEDURE scott.event callback(
  context RAW , reginfo sys.aq$ reg info, descr sys.aq$ descriptor,
  payload VARCHAR2, payloadl NUMBER)
AS
                    RAW(16);
   deq msgid
   dopt
                    dbms_aq.dequeue_options_t;
   mprop
                     dbms aq.message properties t;
                     WMSYS.WM$EVENT TYPE;
   event
   no messages
                     exception;
   pragma exception init(no messages, -25228);
BEGIN
   dopt.consumer name := 'MERGE LISTENER';
   dopt.wait := 30;
   dopt.msgid := descr.msg id;
   dbms aq.dequeue (
       queue name => 'WMSYS.WM$EVENT QUEUE',
       dequeue options => dopt,
       message properties => mprop,
       payload => event,
       msgid => deq msgid);
   INSERT INTO merge_log VALUES (event.event_name, event.workspace_name,
     event.parent workspace name, event.user name);
   /* Note: If there are additional parameters stored in
      "aux params" attribute, it can be accessed using
```



```
event.aux params(1).name, event.aux params(1).value,
      event.aux params(2).name ... and so on. The number of
      parameters can be accessed using event.aux params.count
      when aux params is not null.
END;
grant execute on scott.event_callback to public ;
rem Register a callback for the event
rem Queue name and subscriber name have to be specified
rem while registering for a callback
rem =======
DECLARE
 reginfo1
                   sys.aq$_reg_info;
 reginfolist
                   sys.aq$_reg_info_list;
 reginfo1 := sys.aq$ reg info('WMSYS.WM$EVENT QUEUE:MERGE LISTENER',1,'plsql://
scott.event_callback?PR=1',HEXTORAW('FF'));
 reginfolist := sys.aq$_reg_info_list(reginfo1);
 sys.dbms_aq.register(reginfolist, 1);
 COMMIT;
END;
```



# Workspace Manager Valid Time Support

This chapter describes the support for valid time, also known as effective dating, with versionenabled tables.

It contains the following major sections:

## Valid Time Support: Introduction and Example

Some applications need to store data with an associated time range that indicates the validity of the data. That is, each record is valid only within the time range associated with the record.

## WM\_PERIOD Data Type

The WM\_PERIOD data type is used to specify a valid time range for the session or workspace, and for a row in a version-enabled table.

#### Valid Time Constants

The following table lists constants that can be used in the <code>validFrom</code> and <code>validTill</code> timestamps of a WM PERIOD specification.

## API Features for Valid Time Support

The following table lists DBMS\_WM subprograms that are devoted to valid time support or that have parameters related to valid time support.

## Operators for Valid Time Support

Workspace Manager provides relationship checking operators and set operators that accept two time period parameters and that can be used to apply valid time filters in a query.

## Queries and DML Operations with Valid Time Support

This section describes some behaviors and considerations for queries and data manipulation language (insert, update, and delete) operations related to valid time support.

#### Constraint Management for Valid Time Support

This section describes considerations related to valid time support that affect referential integrity constraints and unique constraints.

## Locking with Valid Time Support

If a row in a version-enabled table with valid time support is locked, it is automatically locked for its entire valid time period. There is no way to lock a row for a specified time period.

## Static Data Dictionary Views Affected by Valid Time Support

This section describes the effect on valid time support on Workspace Manager static data dictionary views.

## Adding Valid Time Support to an Existing Table

You can add valid time support to an existing version-enabled table.

#### Merging and Refreshing Workspaces for Tables with Valid Time Support

When tables that have valid time support are merged or refreshed, you can determine the resulting rows by considering the distinct cases when there is an intersection between rows for the same primary key value.

# 3.1 Valid Time Support: Introduction and Example

Some applications need to store data with an associated time range that indicates the validity of the data. That is, each record is valid only within the time range associated with the record.

You can enable valid time support when you version-enable a table. (You can also add valid time support to an existing version-enabled table, as explained in Adding Valid Time Support to an Existing Table.) If you enable valid time support, each row contains an added column to hold the valid time period associated with the row. You can specify a valid time range for the session, and Workspace Manager will ensure that queries and insert, update, and delete operations correctly reflect and accommodate the valid time range. The valid time range specified can be in the past or the future, or it can include the past, present, and future.

Example 3-1 presents a simple example of valid time support. The example does the following:

- Creates a table of employees and their salaries.
- 2. Version-enables the table, specifying valid time support, which causes a column named WM VALID to be added to the table automatically.
- Inserts rows into the table. For each row, it specifies the employee name, salary, and valid time period.
- 4. Sets the valid time range for the session.
- 5. Updates a row, specifying a new salary and valid time period for an employee.
- 6. Disables versioning on the table.

## Example 3-1:

- Refers to valid time support concepts and techniques that will be explained in other sections of this chapter.
- Assumes that you are familiar with the Workspace Manager concepts and techniques explained in Introduction to Workspace Manager.
- Does not create workspaces or savepoints. (These are shown in Example: Marketing Budget Options and Example: Warehouse Expansion Options in Simplified Examples Using Workspace Manager.)

#### Example 3-1 Valid Time Support



```
);
INSERT INTO employees VALUES (
 'Baxter',
 WMSYS.WM PERIOD(TO DATE('01-01-2000', 'MM-DD-YYYY'), DBMS WM.UNTIL CHANGED)
INSERT INTO employees VALUES (
  'Coleman',
  50000.
  WMSYS.WM_PERIOD(TO_DATE('01-01-2003', 'MM-DD-YYYY'),
                  TO DATE('12-31-9999', 'MM-DD-YYYY'))
COMMIT;
-- Set valid time period to virtually all time.
EXECUTE DBMS WM.SetValidTime(TO DATE('01-01-1900', 'MM-DD-YYYY'),
  TO DATE('01-01-9999', 'MM-DD-YYYY'));
-- Update the salary for an existing employee. Perform "sequenced" update, so
-- that existing time-related information is preserved. This results in two rows
-- for Baxter.
-- First, set valid time to the intended range for Baxter's raise.
EXECUTE DBMS WM.SetValidTime(TO DATE('01-01-2003', 'MM-DD-YYYY'),
DBMS WM.UNTIL CHANGED);
-- Give Baxter a raise, effective 01-Jan-2003 until changed.
UPDATE employees SET salary = 45000 WHERE name = 'Baxter';
-- Disable versioning. By default (keepWMValid parameter value of TRUE),
-- the WM VALID column is kept, with all its data.
COMMIT:
EXECUTE DBMS WM.DisableVersioning ('employees');
```

# 3.2 WM\_PERIOD Data Type

The WM\_PERIOD data type is used to specify a valid time range for the session or workspace, and for a row in a version-enabled table.

The WM PERIOD type is defined as follows:

```
CREATE TYPE WM_PERIOD AS OBJECT (
  validfrom TIMESTAMP WITH TIME ZONE,
  validTill TIMESTAMP WITH TIME ZONE,

MAP member function wm period map return varchar2);
```

The validFrom date is inclusive, and the validTill period is exclusive; that is, the valid date range starts on the validFrom date and extends up to but not including the validTill date.

The  $wm_period_map$  member function enables ordering (sorting) and the use of DISTINCT on columns of type WM PERIOD.

#### Example 3-2 Setting the Session Valid Time to a Specific Date

Example 3-2 sets the session valid time range to 01-Jan-2003.

```
EXECUTE DBMS_WM.SetValidTime(TO_DATE('01-01-2003', 'MM-DD-YYYY'), TO DATE('01-02-2003', 'MM-DD-YYYY'));
```

Example 3-3 inserts a row that is valid from 01-Jan-2003 until it is changed.

## Example 3-3 Inserting a Row Valid for a Time Range

```
INSERT INTO employees VALUES(
    'Baxter',
    40000,
    WMSYS.WM_PERIOD(TO_DATE('01-01-2003', 'MM-DD-YYYY'), DBMS_WM.UNTIL_CHANGED));
```

If you want the valid time range to be stored in views created on tables with valid time support, using two columns of type <code>TIMEZONE</code> <code>WITH TIMESTAMP</code> instead of a single column of type <code>WM\_VALID</code>, you can set the Workspace Manager system parameter <code>USE\_SCALAR\_TYPES\_FOR\_VALIDTIME</code> to <code>ON</code>, as explained in System Parameters for Workspace Manager.

## 3.3 Valid Time Constants

The following table lists constants that can be used in the  $validFrom\ and\ validTill$  timestamps of a WM PERIOD specification.

(Workspace Manager uses these as constants, but they are implemented as functions.)

Table 3-1 Constants for Valid Time Support

| Constant               | Explanation   |
|------------------------|---|
| DBMS_WM.MIN_TIME       | The minimum (earliest) timestamp value supported by Workspace Manager. Currently the beginning of the day on 01-Jan in the year -4712 (4712 BCE). |
| DBMS_WM.MAX_TIME       | The maximum (latest) timestamp value supported by Workspace Manager. Currently the end of the day (11:59.999999000 pm) on 31-Dec-9999.            |
| DBMS_WM.UNTIL_CHAN GED | A timestamp that is treated as DBMS_WM.MAX_TIME until a subsequent modification overrides the value.  |

# 3.4 API Features for Valid Time Support

The following table lists DBMS\_WM subprograms that are devoted to valid time support or that have parameters related to valid time support.

Table 3-2 API Features for Valid Time Support

| Subprogram        | Valid Time Support  |
|-------------------|---|
| EnableVersioning  | If the validTime parameter value is TRUE, the table is version-enabled with valid time support. A column named WM_VALID of type WM_PERIOD is added to the table. For any existing rows, the WM_VALID column is set with a validFrom timestamp of SYSTIMESTAMP and a validTill timestamp of DBMS_WM.UNTIL_CHANGED. |
| DisableVersioning | The keepWMValid parameter determines whether to keep (the default) or delete the WM_VALID column and its data when the table is version-disabled.   |



Table 3-2 (Cont.) API Features for Valid Time Support

| Subprogram              | Valid Time Support   |
|-------------------------|--|
| GetValidFrom            | Returns the validFrom timestamp from the session valid time period.  |
| GetValidTill            | Returns the ${\tt validTill}$ timestamp from the session valid time period.  |
| SetValidTime            | Sets the session valid time period to the specified range. You can execute the procedure with no parameters (to have the valid time range set as from the current time and until changed), with only the validFrom parameter, or with both the validFrom and validTill parameters. |
| SetValidTimeFilterOFF   | Removes the valid time filter for the current session.   |
| SetValidTimeFilterON    | Sets a valid time filter for the current session (that is, a time to be applied to version-enabled tables.   |
| SetWMValidUpdateModeOFF | Disables sequenced and nonsequenced update operations and sequenced delete operations on tables that have valid time support.  |
| SetWMValidUpdateModeON  | Enables sequenced and nonsequenced update operations and sequenced delete operations on tables that have valid time support.   |

# 3.5 Operators for Valid Time Support

Workspace Manager provides relationship checking operators and set operators that accept two time period parameters and that can be used to apply valid time filters in a query.

The relationship checking operators return the integer value 1 if the relationship between the two periods exists, and 0 if the relationship does not exist. The following relationship checking operators for are provided for valid time support:

- WM\_OVERLAPS checks if two periods overlap.
- WM CONTAINS checks if the first period contains the second period.
- WM MEETS checks if the end of the first period is the start of the second period.
- WM\_EQUALS checks if the two periods are equal (that is, their start and end times are the same).
- WM\_LESSTHAN checks if the end of the first period is less than (that is, earlier than) the start of the second period.
- WM\_GREATERTHAN checks if the start of the first period is greater than (that is, later than) the end of the second period.

The set operators return the period reflecting the relationship between the two periods, or a null value if the two periods do not have the specified relationship. The following set operators for are provided for valid time support:

- WM\_INTERSECTION returns the intersection of the two periods, that is, the time range common to both periods.
- WM\_LDIFF returns the difference between the two periods on the left (that is, earlier in time).



• WM\_RDIFF returns the difference between the two periods on the right (that is, later in time).

You can use the relationship checking operators as alternatives to using the wm\_valid.validFrom and wm\_valid.validTill attributes of the row. For example, the following two queries, which select data valid on 01-Jan-1991, are equivalent:

The rest of this section contains additional information about each operator. The operators are listed in alphabetical order.

- WM\_CONTAINS
- WM EQUALS
- WM\_GREATERTHAN
- WM\_INTERSECTION
- WM\_LDIFF
- WM\_LESSTHAN
- WM MEETS
- WM\_OVERLAPS
- WM RDIFF

## 3.5.1 WM CONTAINS

The WM\_CONTAINS operator checks if the first period contains the second period. WM\_CONTAINS (p1, p2) returns 1 only if the period p1 contains the period p2; otherwise, it returns 0.

#### For example:

```
WM_CONTAINS(
    WM_PERIOD(
        TO_DATE('01-01-1980', 'MM-DD-YYYY'),
        TO_DATE('01-01-1990', 'MM-DD-YYYY')),
    WM_PERIOD(
        TO_DATE('01-01-1985', 'MM-DD-YYYY'),
        TO_DATE('01-01-1988', 'MM-DD-YYYY'))) = 1

WM_CONTAINS(
    WM_PERIOD(
        TO_DATE('01-01-1980', 'MM-DD-YYYY'),
        TO_DATE('01-01-1990', 'MM-DD-YYYY'),
        WM_PERIOD(
        TO_DATE('01-01-1985', 'MM-DD-YYYY'),
        TO_DATE('01-01-1995', 'MM-DD-YYYY'))
```

Example 3-4 returns all rows in the EMPLOYEES table that were valid on 01-Jan-1995 (that is, where the WM\_VALID column value contains the period for 01-Jan-1995).

## Example 3-4 WM\_CONTAINS Operator

## 3.5.2 WM\_EQUALS

The WM\_EQUALS operator checks if the first period is equal to (that is, the same as) the second period.  $WM_CONTAINS(p1, p2)$  returns 1 only if the period p1 is equal to the period p2; otherwise, it returns 0.

#### For example:

```
WM_EQUALS(
    WM_PERIOD(
        TO_DATE('01-01-1980', 'MM-DD-YYYY'),
        TO_DATE('01-01-1990', 'MM-DD-YYYY')),

WM_PERIOD(
        TO_DATE('01-01-1980', 'MM-DD-YYYY'),
        TO_DATE('01-01-1990', 'MM-DD-YYYY'))) = 1

WM_EQUALS(
    WM_PERIOD(
        TO_DATE('01-01-1980', 'MM-DD-YYYY'),
        TO_DATE('01-01-1990', 'MM-DD-YYYY'),
        WM_PERIOD(
        TO_DATE('01-01-1985', 'MM-DD-YYYY'),
        TO_DATE('01-01-1995', 'MM-DD-YYYY')) = 0
```

Example 3-5 returns all rows in the EMPLOYEES table that are valid from 01-Jan-1990 until 01-Jan-2005 (that is, where the WM VALID column value is equal to that period).

#### Example 3-5 WM\_EQUALS Operator



## 3.5.3 WM\_GREATERTHAN

The WM\_GREATERTHAN operator checks if the first period is greater than (that is, occurs after) the second period. WM\_CONTAINS (p1, p2) returns 1 only if the entire period p1 is later than the period p2; otherwise, it returns 0.

#### For example:

Example 3-6 returns all rows in the EMPLOYEES table that are valid only after 01-Jan-2001 (that is, where the WM\_VALID column timestamps are both after 01-Jan-2001).

#### Example 3-6 WM\_GREATERTHAN Operator

## 3.5.4 WM INTERSECTION

The WM\_INTERSECTION operator returns the intersection of the two periods, that is, the period common to both specified periods.  $\[mathbb{WM}\]$ \_INTERSECTION(p1, p2) returns a period that is the intersection of periods p1 and p2.

The following example returns the period between 01-Jan-1985 to 01-Jan-1988:



The following example returns the period between 01-Jan-1985 to 01-Jan-1990:

The following example returns a null value, because there is no intersection of the periods:

Example 3-7 returns, for each row in the EMPLOYEES table, the employee name and the period in which the WM PERIOD column value intersects the period on 01-Jan-1995.

## **Example 3-7 WM\_INTERSECTION Operator**

As you can see in the output of Example 3-7, only Adams has a row that is valid on 01-Jan-1995.

## 3.5.5 WM\_LDIFF

The WM\_LDIFF operator returns the difference between the two periods on the left (that is, earlier in time).  $\[mathbb{MM}\]$ \_LDIFF (p1, p2) returns a period that is the difference between periods p1 and p2 on the left.

The following example returns the period between 01-Jan-1980 to 01-Jan-1985:

```
WM_LDIFF(
     WM_PERIOD(
        TO_DATE('01-01-1980', 'MM-DD-YYYY'),
        TO_DATE('01-01-1990', 'MM-DD-YYYY')),
     WM_PERIOD(
        TO_DATE('01-01-1985', 'MM-DD-YYYY'),
        TO_DATE('01-01-1988', 'MM-DD-YYYY')))
```



The following example returns a null value because  ${\tt p1.validFrom}$  is greater than

```
WM_LDIFF(

WM_PERIOD(

TO_DATE('01-01-1980', 'MM-DD-YYYY'),

TO_DATE('01-01-1990', 'MM-DD-YYYY')),

WM_PERIOD(

TO_DATE('01-01-1975', 'MM-DD-YYYY'),

TO_DATE('01-01-1995', 'MM-DD-YYYY')))
```

p2.validFrom:

The following example returns a null value because p2 is completely outside (in this case, later than) p1:

```
WM_LDIFF(
     WM_PERIOD(
        TO_DATE('01-01-1980', 'MM-DD-YYYY'),
        TO_DATE('01-01-1990', 'MM-DD-YYYY')),
     WM_PERIOD(
        TO_DATE('01-01-1992', 'MM-DD-YYYY'),
        TO_DATE('01-01-1995', 'MM-DD-YYYY')))
```

Example 3-8 returns, for each row in the EMPLOYEES table, the employee name and the period in which the WM PERIOD column value is different on the left from 01-Jan-1995.

## Example 3-8 WM\_LDIFF Operator

As you can see in the output of Example 3-8, only Adams has a row that is valid during the period of difference on the left.

## 3.5.6 WM\_LESSTHAN

The WM\_LESSTHAN operator checks if the first period is less than (that is, occurs before) the second period.  $WM_CONTAINS(p1, p2)$  returns 1 only if the entire period p1 is less than the period p2; otherwise, it returns 0.

#### For example:

```
WM_LESSTHAN(
    WM_PERIOD(
        TO_DATE('01-01-1980', 'MM-DD-YYYY'),
        TO_DATE('01-01-1990', 'MM-DD-YYYY')),
    WM PERIOD(
```



```
TO_DATE('01-01-1991', 'MM-DD-YYYY'),
TO_DATE('01-01-1992', 'MM-DD-YYYY'))) = 1

WM_LESSTHAN(
    WM_PERIOD(
        TO_DATE('01-01-1980', 'MM-DD-YYYY'),
        TO_DATE('01-01-1990', 'MM-DD-YYYY')),
    WM_PERIOD(
        TO_DATE('01-01-1989', 'MM-DD-YYYY'),
        TO_DATE('01-01-1992', 'MM-DD-YYYY')) = 0
```

Example 3-9 returns all rows in the EMPLOYEES table that are valid only before 01-Jan-2010 (that is, where the WM VALID column timestamps are both before 01-Jan-2001).

## **Example 3-9 WM LESSTHAN Operator**

## **3.5.7 WM MEETS**

The WM\_MEETS operator checks if the end of the first period is the start of the second period. WM\_MEETS (p1, p2) returns 1 only if p1.validTill = p2.validFrom; otherwise, it returns 0.

#### For example:

Example 3-10 returns all rows in the EMPLOYEES table that are valid only if the ending timestamp of the valid date period is the same as the start of the period from 01-Jan-2005 until 01-Jan-2006 (that is, if WM\_VALID.validTill is equal to the start of the specified period).

#### Example 3-10 WM\_MEETS Operator

```
SELECT * FROM employees e
WHERE WM MEETS(e.wm valid,
```



## 3.5.8 WM\_OVERLAPS

The WM\_OVERLAPS operator checks if two periods overlap. WM\_OVERLAPS (p1, p2) returns 1 if the periods p1 and p2 overlap; otherwise, it returns 0.

### For example:

```
WM_OVERLAPS(
    WM_PERIOD(
        TO_DATE('01-01-1980', 'MM-DD-YYYY'),
        TO_DATE('01-01-1990', 'MM-DD-YYYY')),
    WM_PERIOD(
        TO_DATE('01-01-1985', 'MM-DD-YYYY'))) = 1

WM_OVERLAPS(
    WM_PERIOD(
        TO_DATE('01-01-1980', 'MM-DD-YYYY'),
        TO_DATE('01-01-1990', 'MM-DD-YYYY'),
        TO_DATE('01-01-1990', 'MM-DD-YYYY'),
        TO_DATE('01-01-1990', 'MM-DD-YYYY'),
        TO_DATE('01-01-1990', 'MM-DD-YYYY'),
        TO_DATE('01-01-1990', 'MM-DD-YYYY'),
        TO_DATE('01-01-1990', 'MM-DD-YYYY'))
```

Example 3-11 returns all rows in the EMPLOYEES table whose valid date range overlaps the period from 01-Jan-1990 until 01-Jan-2000.

## Example 3-11 WM\_OVERLAPS Operator

## 3.5.9 WM\_RDIFF

The WM\_RDIFF operator returns the difference between the two periods on the right (that is, later in time).  $WM_RDIFF(p1, p2)$  returns a period that is the difference between periods p1 and p2 on the right.

The following example returns the period between 01-Jan-1988 to 01-Jan-1990:

```
WM_RDIFF(
WM PERIOD(
```



```
TO_DATE('01-01-1980', 'MM-DD-YYYY'),
TO_DATE('01-01-1990', 'MM-DD-YYYY')),
WM_PERIOD(
TO_DATE('01-01-1985', 'MM-DD-YYYY'),
TO_DATE('01-01-1988', 'MM-DD-YYYY')))
```

The following example returns a null value because p1.validTill is less than p2.validTill:

```
WM_RDIFF(
    WM_PERIOD(
        TO_DATE('01-01-1980', 'MM-DD-YYYY'),
        TO_DATE('01-01-1990', 'MM-DD-YYYY')),
    WM_PERIOD(
        TO_DATE('01-01-1975', 'MM-DD-YYYY'),
        TO_DATE('01-01-1995', 'MM-DD-YYYY')))
```

Example 3-12 returns, for each row in the EMPLOYEES table, the employee name and the period in which the WM PERIOD column value is different on the right from 01-Jan-1995.

#### Example 3-12 WM\_RDIFF Operator

As you can see in the output of Example 3-12, only Adams and Coleman have rows that are valid during the period of difference on the right.

# 3.6 Queries and DML Operations with Valid Time Support

This section describes some behaviors and considerations for queries and data manipulation language (insert, update, and delete) operations related to valid time support.

- Queries
- · Data Manipulation (DML) Operations

## 3.6.1 Queries

All queries issued against a version-enabled table with valid time support take into account the current session's valid time setting (set using the SetValidTime or SetValidTimeFilterON procedure). Unless the query specifies otherwise (for example, by using one of the valid time support operators described in Operators for Valid Time Support), each query displays all rows from the underlying table having a valid time range that overlaps the session valid time or valid time filter, and that satisfy the other conditions of the query.



By default (that is, if the SetValidTime procedure has not been invoked in the session or if it was invoked with no parameters), all rows that are valid at the current time are considered valid, and the valid time period is considered to be from the current time forward without limit.

## 3.6.2 Data Manipulation (DML) Operations

All DML statements (INSERT, UPDATE, and DELETE) issued against a version-enabled table with valid time support take into account the current session's valid time setting and update mode. (The update mode is controlled by the SetWMValidUpdateModeON and SetWMValidUpdateModeOFF procedures.) The DML statements can affect all rows that are valid for the valid time period.

By default (that is, if the SetValidTime procedure has not been invoked in the session or if it was invoked with no parameters), all rows that are valid at the current time can be affected by DML statements, and all modified rows have their valid time range timestamps set as from the current time until changed.

The following sections describe additional considerations that apply to specific kinds of DML operations.

- Update Operations
- Insert Operations

## 3.6.2.1 Update Operations

Update operations to version-enabled tables with valid time support can be sequenced or nonsequenced.

A sequenced update operation occurs when you do not specify a change to the <code>WM\_VALID</code> column in the UPDATE statement. In a sequenced update operation, the <code>WM\_VALID.ValidTill</code> value for the row is changed to the <code>ValidFrom</code> timestamp of the current session valid time range, and a new row is created in which the <code>WM\_VALID</code> period reflects the current session valid time range. Sequenced updates ensure that no duplicate records are created by an UPDATE statement, because the <code>WM\_VALID</code> column values are different.

Example 3-13 shows a sequenced update operation, in which employee Baxter is given a raise. Before the update, there is one row for Baxter, with a salary of 40000 and a valid time period from 01-Jan-2000 until changed.

#### **Example 3-13 Sequenced Update Operation**

```
-- Update the salary for an existing employee. Perform "sequenced" update, so
-- that existing time-related information is preserved. This results in two rows
-- for Baxter.
-- First, set valid time to the intended range for Baxter's raise.

EXECUTE DBMS_WM.SetValidTime(TO_DATE('01-01-2003', 'MM-DD-YYYY'),

DBMS_WM.UNTIL_CHANGED);
-- Give Baxter a raise, effective 01-Jan-2003 until changed.

UPDATE employees SET salary = 45000 WHERE name = 'Baxter';
```

The update operation in Example 3-13 modifies the WM\_VALID value of the existing row and creates a new row with the new salary value and the WM\_VALID value reflecting the session valid time range, as shown by the following statements:



A sequenced delete operation deletes the portion of a row that falls within the session valid time range; that is, a new row is created in which the WM\_VALID period reflects the current session valid time range, and then that row is deleted. If the UPDATE statement in Example 3-13 had instead been DELETE FROM employees WHERE name = 'Baxter';, the new row for Baxter, valid from 01-Jan-2003 until changed, would have been deleted, but any rows for Baxter valid before 01-Jan-2003 would not be affected. There is no concept of a non-sequenced delete operation; for example, if a valid time was not set in Example 3-13, a delete operation WHERE name = 'Baxter' would delete all rows for Baxter.

Sequenced update and delete operations are enabled when a table is version-enabled with valid time support or when valid time support is added to a version-enabled table. However, you can disable support for sequenced update and delete operations (as well as for nonsequenced update operations) by using the SetWMValidUpdateModeOFF procedure, and you can re-enable support by using the SetWMValidUpdateModeON procedure. (Both procedures are described in DBMS\_WM\_Package: Reference.)

A nonsequenced update operation occurs when you specify a change to the WM\_VALID column in the UPDATE statement. In a nonsequenced update operation, no additional row is created, and the WM\_VALID column value of the updated row or rows reflects what you specified in the UPDATE statement. You must ensure that a nonsequenced update operation will not result in multiple rows with the same primary key value being valid in the period specified in the UPDATE statement; otherwise, the update fails because of a primary key constraint violation.

If the UPDATE statement in Example 3-13 had been a nonsequenced update operation, the result would have been only one row for Baxter: the existing row would have had the salary set to 45000 and the WM VALID column set to the period specified in the UPDATE statement.

## 3.6.2.2 Insert Operations

When you insert a row into a version-enabled table with valid time support, you can specify a valid time period for the row. If you specify null timestamps for the period, the session valid time period is used.

When a row is inserted into a version-enabled table with valid time support, Workspace Manager checks to ensure that no existing rows with the same primary key value have a valid time range that overlaps the valid time range of the newly inserted row. If such a row is found, an exception is raised. Example 3-14 shows an attempted insert operation that violates a primary key constraint because overlapping valid time periods.

## **Example 3-14** Insert Operation Failing Because of Overlapping Time Periods

To make the statement in Example 3-14 succeed, first change the WM\_VALID.ValidTill attribute for the Coleman row to a timestamp reflecting 01-Jan-2004 or an earlier date.

# 3.7 Constraint Management for Valid Time Support

This section describes considerations related to valid time support that affect referential integrity constraints and unique constraints.

- Referential Integrity Constraints
- Unique Constraints

## 3.7.1 Referential Integrity Constraints

If a referential integrity constraint exists between two version-enabled tables that have valid time support, the valid time periods of rows are considered when the constraint is enforced. For example, assume that a <code>DEPARTMENTS</code> table has a <code>MANAGER\_ID</code> column that is a foreign key referencing the <code>EMPLOYEE\_ID</code> column in an <code>EMPLOYEES</code> table (that is, the department manager must be an existing employee). If both tables are version-enabled with valid time support, and if an insert or update operation would result in a new <code>DEPARTMENTS.MANAGER\_ID</code> value, the operation will fail if the <code>DEPARTMENTS.WM\_VALID</code> value is not within the range of the <code>EMPLOYEES.WM\_VALID</code> value for the employee who is being made the department manager. (That is, the operation will fail if the new department manager is not a valid employee for the time period specified or defaulted for the insert or update operation.)

If either or both tables in a referential integrity constraint are not version-enabled with valid time support, valid time periods are ignored in enforcing the constraint.

## 3.7.2 Unique Constraints

If a unique constraint exists in a version-enabled table with valid time support, the valid time periods of rows are considered when the constraint is enforced. For example, assume that an EMPLOYEES table has an EMPLOYEE\_ID column that has a unique constraint. If an insert or update operation would result in a new EMPLOYEE\_ID value that is the same as an existing EMPLOYEE\_ID value, the operation will fail if the WM\_VALID values of the existing and inserted rows overlap. (That is, the operation will fail if the new employee and an existing employee have the same ID numbers and



their rows are both valid at any given time. However, the operation will succeed if the valid time periods for the two employees do not overlap.)

# 3.8 Locking with Valid Time Support

If a row in a version-enabled table with valid time support is locked, it is automatically locked for its entire valid time period. There is no way to lock a row for a specified time period.

Any updates in a pessimistically locked workspace will lock the rows seen from an ancestor workspace as the updates are performed in the workspace. The locked rows in ancestor workspaces will not be further updatable in their valid time periods as long as they are locked.

For an explanation of Workspace Manager locking, see Lock Management with Workspace Manager.

# 3.9 Static Data Dictionary Views Affected by Valid Time Support

This section describes the effect on valid time support on Workspace Manager static data dictionary views.

These views are documented in Workspace Manager Static Data Dictionary Views .

- xxx\_CONF Views and Valid Time Support
- xxx\_DIFF Views and Valid Time Support
- xxx\_HIST Views and Valid Time Support
- xxx\_LOCK Views and Valid Time Support
- xxx MW Views and Valid Time Support

## 3.9.1 xxx\_CONF Views and Valid Time Support

For a versioned-enabled table with valid time support, the xxx\_CONF view (described in xxx\_CONF Views) will include any temporal conflicts. Such a conflict results when the valid time of a row in a parent workspace, containing the same key as a row in its child workspace, overlaps with the valid time of that row in the child workspace. Setting the session context valid time has no effect on the results of the xxx\_CONF views, because all applicable conflicts are displayed for the entire time dimension.

For a version-enabled table with valid time support, a column named  $WM_VALID$ , of type  $WM_PERIOD$ , is added to the  $xxx_CONF$  view, to indicate the time period during which the row is valid. A column named  $WM_CONFLICTPERIOD$ , of type  $WM_PERIOD$ , is also added to the view, to indicate the overlapping period of the rows for which conflicts were detected.

## 3.9.2 xxx DIFF Views and Valid Time Support

For a version-enabled table with valid time support, the xxx\_DIFF view (described in xxx\_DIFF Views) will include temporal differences for a primary key between two distinct workspaces or savepoints. Such a difference occurs when a row is modified (inserted, updated, or deleted) in either a parent or child workspace. If two rows with the same primary key value are modified in both a parent and child workspace, the two rows are only correlated in the xxx\_DIFF view when the valid time ranges of the rows overlap. Setting the session context valid time has no effect on the results of the xxx\_DIFF views, because all applicable differences are displayed for the entire time dimension.



For a version-enabled table with valid time support, a column named  $\mbox{WM_VALID}$ , of type  $\mbox{WM_PERIOD}$ , is added to the  $\mbox{xxx_DIFF}$  view, to indicate the time period during which the row is valid. A column named  $\mbox{WM_DIFFPERIOD}$ , of type  $\mbox{WM_PERIOD}$ , is also added to the view, to indicate the overlapping period of the rows for which a difference was detected.

## 3.9.3 xxx\_HIST Views and Valid Time Support

The xxx\_HIST views (described in xxx\_HIST Views) include information about both valid times and transaction times. It also includes audit information, such as the name of the user that created the row. For a version-enabled table with valid time support, a column named WM\_VALID, of type WM\_PERIOD, is added to the xxx\_HIST view, to indicate the time period during which the row is valid.

## 3.9.4 xxx\_LOCK Views and Valid Time Support

For a version-enabled table with valid time support, a column named  $WM_VALID$ , of type  $WM_PERIOD$ , is added to the  $xxx_LOCK$  view (described in  $xxx_LOCK$  Views), to indicate the time period during which the row is valid. The row is locked for its entire valid time period, so this is also the locking period.

## 3.9.5 xxx\_MW Views and Valid Time Support

For a version-enabled table with valid time support, a column named  $\mbox{WM\_VALID}$ , of type  $\mbox{WM\_PERIOD}$ , is added to the  $xxx\_MW$  view (described in  $xxx\_MW$  Views), to indicate the time period during which the row is valid. To see only the rows that are valid during a specific period, use the  $\mbox{WM\_OVERLAPS}$  operator.

# 3.10 Adding Valid Time Support to an Existing Table

You can add valid time support to an existing version-enabled table.

To do so, use the AlterVersionedTable procedure. You can specify a valid time period to be set in the WM\_VALID column of all existing rows, or you can accept the default period of the current timestamp until changed.

Example 3-15 creates a table named MY\_TABLE, version-enables it without valid time support, and then adds valid time support. After the valid time support is added, the WM\_VALID column contains the default valid time period.

#### Example 3-15 Adding Valid Time Support to an Existing Version-Enabled Table



```
WM_VALID(VALIDFROM, VALIDTILL)

1
WM PERIOD('09-JUN-2003 10:04:13 -04:00', NULL)
```

# 3.11 Merging and Refreshing Workspaces for Tables with Valid Time Support

When tables that have valid time support are merged or refreshed, you can determine the resulting rows by considering the distinct cases when there is an intersection between rows for the same primary key value.

To determine if two row intersect, you can use the WM\_OVERLAPS operator.

In the validTill cases shown in Table 3-3:

- For a merge operation, the target workspace is the parent workspace.
- For a refresh operation, the target workspace is the child workspace of the specified workspace.
- Because of the intersecting nature of the rows, conflict resolution was performed before the merge or refresh operation. (A single source row might conflict with multiple target rows, and a single target row might conflict with multiple source rows.)

Table 3-3 validTill Values and Intersection Result from Merge or Refresh Operation

| validTill Values   | Intersection Result   |
|--|---|
| Both the source and the target rows have a validTill value that is not DBMS_WM.UNTIL_CHANGED.                                  | The intersecting portion of the row is modified in the target workspace to equal that of the source row.                                  |
| The validTill value of the source row is not DBMS_WM.UNTIL_CHANGED, and the value for the target is DBMS_WM.UNTIL_CHANGED.     | The intersecting portion of the row is modified and the resulting row has a <code>validTill</code> value equal to that of the source row. |
| The validTill value of the source row is DBMS_WM.UNTIL_CHANGED, and the value for the target row is not DBMS_WM.UNTIL_CHANGED. | The intersecting portion of the row is modified and the resulting row has a <code>validTill</code> value equal to that of the target row. |
| The validTill value of both the source and target rows are both DBMS_WM.UNTIL_CHANGED.   | The intersecting portion is modified and the resulting row has a validTill value of DBMS_WM.UNTIL_CHANGED.                                |

For all cases in Table 3-3, any non-intersecting portion of the target row is left unchanged. When there is no overlapping row in the target workspace, then no special consideration needs to be made; the row is merged or refreshed as is without any additional changes.



# Part II

# **Reference Information**

This document has three parts:

- Conceptual and Usage Information provides conceptual and usage information about Workspace Manager.
- Part II provides reference information about the Workspace Manager PL/SQL API (DBMS\_WM package) and static data dictionary views.
- Supplementary Information provides supplementary information (appendixes and a glossary).

Part II contains the following chapters with reference information:

- DBMS\_WM Package: Reference
   Workspace Manager includes PL/SQL subprograms (procedures and functions), in a
   package named DBMS\_WM, that perform the available features of the product. This chapter
   provides reference information on each subprogram.
- Workspace Manager Static Data Dictionary Views
   Workspace Manager creates and maintains static data dictionary views to hold
   information about such things as version-enabled tables, workspaces, savepoints, users,
   privileges, locks, and conflicts.



4

# DBMS\_WM Package: Reference

Workspace Manager includes PL/SQL subprograms (procedures and functions), in a package named <code>DBMS\_WM</code>, that perform the available features of the product. This chapter provides reference information on each subprogram.



Most Workspace Manager subprograms are procedures, but a few are functions. (A function returns a value; a procedure does not return a value.)

Most functions have names starting with *Get* (such as GetConflictWorkspace and GetWorkspace).

The subprograms are presented in alphabetical order. For a brief description of subprograms according to their logical groupings, see DBMS\_WM Subprogram Categories.

Errors (exceptions) that can occur with Workspace Manager subprograms are documented in Workspace Manager Error Messages, including the cause and suggested user action for each error.

#### Syntax notes:

- The DBMS\_WM public synonym for the Workspace Manager PL/SQL package must be used with the subprogram name. The DBMS\_WM public synonym is included in the format and in any examples.
- Subprogram calls are not case-sensitive, except for any quoted literal values. For example, the following code line excerpts are valid and semantically identical:

```
EXECUTE DBMS_WM.CreateWorkspace ('NEWWORKSPACE');
EXECUTE dbms_wm.createworkspace ('NEWWORKSPACE');
EXECUTE dbms_Wm.cReatEwoRksPace ('NEWWORKSPACE');
```

## Note:

When executing a DBMS\_WM procedure from another procedure, the privilege checks take into account whether the procedure has definer's rights or the rights of the database user whose privileges are currently active.

- Add\_Topo\_Geometry\_Layer
- AddAsParentWorkspace
- AddUserDefinedHint
- AlterSavepoint



- AlterVersionedTable
- AlterWorkspace
- BeginBulkLoading
- BeginDDL
- BeginResolve
- ChangeWorkspaceType
- CommitBulkLoading
- CommitDDL
- CommitResolve
- CompressWorkspace
- CompressWorkspaceTree
- CopyForUpdate
- CopyWorkspace
- CreateSavepoint
- CreateWorkspace
- Delete\_Topo\_Geometry\_Layer
- DeleteSavepoint
- DisableVersioning
- EnableVersioning
- Export
- Export\_Schemas
- FindRICSet
- FreezeWorkspace
- GetBulkLoadVersion
- GetConflictWorkspace
- GetDiffVersions
- GetLockMode
- GetMultiWorkspaces
- GetOpContext
- GetOriginalDDL
- GetPhysicalTableName
- GetPrivs
- GetSessionInfo
- GetSystemParameter
- GetValidFrom
- GetValidTill
- GetVersion



- GetWMMetadataSpace
- GetWorkspace
- GotoDate
- GotoSavepoint
- GotoWorkspace
- GrantGraphPriv
- GrantPrivsOnPolicy
- GrantSystemPriv
- GrantWorkspacePriv
- Import
- Import\_Schemas
- Initialize\_After\_Import
- IsWorkspaceOccupied
- LockRows
- MergeTable
- MergeWorkspace
- Move\_Proc
- PurgeTable
- RecoverAllMigratingTables
- RecoverFromDroppedUser
- RecoverMigratingTable
- RefreshTable
- RefreshWorkspace
- RemoveAsParentWorkspace
- RemoveDeferredWorkspaces
- RemoveUserDefinedHint
- RemoveWorkspace
- RemoveWorkspaceTree
- RenameSavepoint
- RenameWorkspace
- ResolveConflicts
- RevokeGraphPriv
- RevokeSystemPriv
- RevokeWorkspacePriv
- RollbackBulkLoading
- RollbackDDL
- RollbackResolve



- RollbackTable
- RollbackToSP
- RollbackWorkspace
- SetCaptureEvent
- SetCompressWorkspace
- SetConflictWorkspace
- SetDiffVersions
- SetLockingOFF
- SetLockingON
- SetMultiWorkspaces
- SetSystemParameter
- SetTriggerEvents
- SetValidTime
- SetValidTimeFilterOFF
- SetValidTimeFilterON
- SetWMValidUpdateModeOFF
- SetWMValidUpdateModeON
- SetWoOverwriteOFF
- SetWoOverwriteON
- SetWorkspaceLockModeOFF
- SetWorkspaceLockModeON
- UnfreezeWorkspace
- UnlockRows
- UseDefaultValuesForNulls

# 4.1 Add\_Topo\_Geometry\_Layer

Adds a topology geometry layer from a version-enabled feature table to a topology.

## **Format**

```
DBMS_WM.Add_Topo_Geometry_Layer(
topology IN VARCHAR2,
table_name IN VARCHAR2,
column_name IN VARCHAR2,
tg_layer_type IN VARCHAR2);
```



#### **Parameters**

Table 4-1 Add\_Topo\_Geometry\_Layer Procedure Parameters

| Parameter     | Description  |
|---------------|--|
| topology      | Topology to which to add the topology geometry layer containing the topology geometries in the specified column. The topology must have been created using the SDO_TOPO.CREATE_TOPOLOGY procedure. |
| table_name    | Name of the topology geometry layer table containing the column specified in column_name.  |
| column_name   | Name of the column (of type SDO_TOPO_GEOMETRY) containing the topology geometries in the topology geometry layer to be added to the topology.  |
| tg_layer_type | Type of topology geometry layer: POINT, LINE, CURVE, or POLYGON.   |

## **Usage Notes**

This procedure has the same format and meaning as the SDO\_TOPO.ADD\_TOPO\_GEOMETRY\_LAYER procedure, which is documented in *Oracle Spatial and Graph Topology Data Model and Network Data Model Graph Developer's Guide*. However, you must use DBMS\_WM.Add\_Topo\_Geometry\_Layer, and not SDO\_TOPO.ADD\_TOPO\_GEOMETRY\_LAYER, to add a topology geometry layer from a version-enabled feature table to a topology. For information about Workspace Manager support for topologies, see Spatial and Graph Topology Support.

The first call to this procedure for a given topology creates the <topology-name>\_RELATION\$ table, which is described in *Oracle Spatial and Graph Topology Data Model and Network Data Model Graph Developer's Guide*.

An exception is raised if topology, table\_name, or column\_name does not exist, if topology or table\_name is not version-enabled, or if tg\_layer\_type is not one of the supported values.

## **Examples**

The following example adds a topology geometry layer to the CITY\_DATA topology. The topology geometry layer consists of polygon geometries in the FEATURE column of the LAND PARCELS table.

```
EXECUTE DBMS_WM.Add_Topo_Geometry_Layer('CITY_DATA', 'LAND_PARCELS', 'FEATURE', 'POLYGON');
```

# 4.2 AddAsParentWorkspace

Adds a workspace as a parent workspace to a child workspace in a multiparent workspace environment.

#### **Syntax**



#### **Parameters**

Table 4-2 AddAsParentWorkspace Procedure Parameters

| Parameter  | Description   |
|--|---|
| workspace  | Name of the workspace to which to add the parent workspace. The name is case-sensitive.   |
| parent_workspace                                       | Name of the workspace to add as a parent workspace of workspace. The name is case-sensitive.  |
| auto commit  | A Boolean value (TRUE or FALSE).  |
| TRUE (the default) causes the operation to be executed | TRUE (the default) causes the operation to be executed as an autonomous database transaction that will be committed when it finishes.   |
|  | FALSE causes the operation to be executed as part of the caller's open database transaction (if one exists). If there is no open database transaction, the operation is executed in a new database transaction. In either case, the caller is responsible for committing the transaction. For more information, see Autocommitting of Workspace Manager Operations. |

#### **Usage Notes**

This procedure is part of the support for the multiparent workspaces feature, which is described in Multiparent Workspaces. If workspace has only one parent workspace, this procedure makes workspace a multiparent workspace. If workspace is already a multiparent workspace, this procedure adds another parent workspace to workspace.

An exception is raised if one or more of the following apply:

- The value of the Workspace Manager system parameter ALLOW\_MULTI\_PARENT\_WORKSPACES is OFF.
- The value of the Workspace Manager system parameter <code>CR\_WORKSPACE\_MODE</code> or <code>NONR\_WORKSPACE\_MODE</code> (whichever is applicable, depending on whether or not workspace is a continually refreshed workspace) is <code>OPTIMISTIC LOCKING</code>.
- workspace or parent workspace does not exist.
- parent workspace is already in the ancestor hierarchy of workspace.
- auto\_commit is TRUE and an open transaction exists in a parent or child workspace of any table that needs to be modified.
- There is a violation of a primary key constraint, referential integrity constraint, or unique constraint in the view of the data in a version-enabled table in workspace.

## **Examples**

The following example adds Workspace4 as a parent workspace of Workspace3. (See the hierarchy illustration in Multiparent Workspaces.)

```
-- Allow multiparent workspaces. (Required for AddAsParentWorkspace)

EXECUTE DBMS_WM.SetSystemParameter ('ALLOW_MULTI_PARENT_WORKSPACES', 'ON');

-- Make Workspace3 multiparent by adding Workspace4 as a parent.

EXECUTE DBMS_WM.AddAsParentWorkspace ('Workspace3', 'Workspace4');
```



# 4.3 AddUserDefinedHint

Adds a user-defined hint: that is, modifies (and thus overrides) a default optimizer hint, with the goal of improving the performance of SQL statements executed by the DBMS\_WM package on a specified version-enabled table or all version-enabled tables.

## **Syntax**

```
DBMS_WM.AddUserDefinedHint(
hint_id IN NUMBER,
table_id IN VARCHAR2 DEFAULT NULL,
hint IN VARCHAR2 DEFAULT NULL);
```

#### **Parameters**

Table 4-3 AddUserDefinedHint Procedure Parameters

| Parameter | Description   |
|-----------|---|
| hint_id   | Numeric ID that uniquely identifies the user-defined hint. Must match an existing hint ID used by Workspace Manager for one or more SQL statements.   |
| table_id  | Name of the table to which to apply the hint. The name is not case-sensitive. If this value is null, the hint is used with all version-enabled tables for any SQL statements that specify the hint. |
| hint      | The text of the optimizer hint. For an explanation of optimizer hints, see the chapter about using optimizer hints in <i>Oracle Database SQL Tuning Guide</i> .                                     |

## **Usage Notes**

Use this procedure only if you are dissatisfied with the performance of any DBMS\_WM package operations, and if you know how to use application tracing and SQL optimizer hints. For information about tracing, see the chapter about application tracing tools in *Oracle Database SQL Tuning Guide*.

In the trace output, any SQL statements using the DBMS\_WM package that allow a user-defined hint include one or more comments in the following format:

```
/* WM$SQL (hint_id) (table_id) */
```

If you have identified a statement that is performing poorly, and if you know an optimizer hint that will improve performance, you can use the AddUserDefinedHint procedure to specify the hint that should be used for the specified hint ID. You can also indicate whether to use the specified hint associated with the hint ID only for a specified table, or for all tables.

If you specify the table\_id parameter, the specified hint will be used only when SQL statements that use the hint ID access the specified table, and the default Workspace Manager-supplied hint will be used with other tables. If the table\_id parameter is null, the specified hint will be used when any DBMS\_WM statement use the hint ID.

If the hint parameter specifies an object name (such as an index name), the table\_id parameter must not be null.

Any table aliases can be used within user-defined hints; however, standard scoping rules still apply.



To remove a user-defined hint (that is, to cause the default hint associated with a hint ID to be used), use the RemoveUserDefinedHint procedure.

## **Examples**

The following example specifies a full table scan on the TABLE1 table and any associated Workspace Manager infrastructure tables when a SQL statement specifies hint ID 1101 with the SCOTT.TABLE1 table.

```
EXECUTE DBMS WM.AddUSerDefinedHint (1101, 'scott.table1', 'full(t1)');
```

# 4.4 AlterSavepoint

Modifies the description of a savepoint.

## **Syntax**

#### **Parameters**

# Table 4-4 AlterSavepoint Procedure Parameters

| Paramete<br>r      | Description   |
|--------------------|---|
| workspace          | Name of the workspace in which the savepoint was created. The name is case-sensitive. |
| sp_name            | Name of the savepoint. The name is case-sensitive.                                    |
| sp_descri<br>ption | Description of the savepoint.   |

## **Usage Notes**

To see the current description of the savepoint, examine the DESCRIPTION column value for the savepoint in the ALL\_WORKSPACE\_SAVEPOINTS metadata view, which is described in ALL\_WORKSPACE\_SAVEPOINTS.

An exception is raised if the user is not the workspace owner or savepoint owner or does not have the WM ADMIN system privilege.

## **Examples**

The following example modifies the description of savepoint SP1 in the NEWWORKSPACE workspace.

```
EXECUTE DBMS_WM.AlterSavepoint ('NEWWORKSPACE', 'SP1', 'First set of changes for scenario');
```



# 4.5 AlterVersionedTable

Alters a version-enabled table to add valid time support, rename a constraint, or rename an index.

# **Syntax**

```
DBMS_WM.AlterVersionedTable(
table_name IN VARCHAR2,
alter_option IN VARCHAR2,
parameter_options IN VARCHAR2 DEFAULT NULL,
ignore_last_error IN BOOLEAN DEFAULT FALSE);
```

### **Parameters**

Table 4-5 AlterVersionedTable Procedure Parameters

| Danamatan         | Parasitation .  |
|-------------------|---|
| Parameter         | Description   |
| table_name        | Name of the version-enabled table to which to add valid time support. The name is not case-sensitive.   |
| alter_option      | One of the following values: ADD_VALID_TIME to add valid time support, DDL to make DDL changes, RENAME_CONSTRAINT to rename a constraint, REBUILD_INDEX to rebuild an index, RENAME_INDEX to rename an index, or either USE_SCALAR_TYPES_FOR_VALIDTIME or USE_WM_PERIOD_FOR_VALIDTIME to specify whether views on an existing version-enabled table should use two scalar columns for the valid time range. See the Usage Notes for information about these options, including when you must and can use this procedure to rename an index or a constraint. |
| parameter_options | A quoted string (in the general format 'keyword=value, keyword2=value2,') containing keywords valid for the specified alter_option parameter value. See the Usage Notes for keywords that are valid for each alter_option parameter value.  |
| ignore last error | A Boolean value (TRUE or FALSE).  |
| ignore_rase_error | TRUE ignores the last error, if any, that occurred during the previous call to the AlterVersionedTable procedure. Information about the last error is stored in the USER_WM_VT_ERRORS and ALL_WM_VT_ERRORS static data dictionary views, which are described in Workspace Manager Static Data Dictionary Views . See the Usage Notes for more information.  |
|                   | FALSE (the default) does not ignore the last error, if any, that occurred during the previous call to the AlterVersionedTable procedure.  |

# **Usage Notes**

Use this procedure to add valid time support, rename a constraint, or rename an index for an existing version-enabled table. For more information about adding valid time support, see Adding Valid Time Support to an Existing Table.

If the <code>alter\_option</code> value is <code>ADD\_VALID\_TIME</code>, you can specify none, one, or more of the following parameter <code>options</code> keywords:

validFrom: Starting time period to be set in the WM\_VALID column of all existing rows.
 The default value is the current timestamp.



- validTill: Ending time period to be set in the WM\_VALID column of all existing rows. The default value is UNTIL CHANGED.
- fmt: Date format. The default value is 'mmddyyyyhh24miss'. The options are the same as for the TO\_TIMESTAMP\_TZ function, which is described in Oracle Database SQL Language Reference.
- nlsparam: Globalization support options. The options and default are the same as for the nlsparam argument to the TO\_CHAR function for date conversion, which is described in *Oracle Database SQL Language Reference*.

If the <code>alter\_option</code> value is <code>DDL</code>, the currently supported operations for this procedure are adding, merging, and splitting table partitions. You must have SYSDBA privileges, and you must specify the following <code>parameter options</code> keywords:

- ddl: The DDL (data definition language) statement to be executed. The DDL statement must refer to the fully qualified base table (for example, SCOTT.EMP\_LT if SCOTT.EMP is the version-enabled table).
- force: A value of true causes Workspace Manager to attempt to execute the DDL statement, regardless of whether the operation is officially supported for this procedure; a value of false (the default) causes Workspace Manager not to attempt to execute the DDL statement. Thus, to execute the DDL statement, you must override the default value by explicitly specifying 'force=true'; however, do not specify 'force=true' unless you know what you are doing.

If the alter\_option value is RENAME\_CONSTRAINT, you must specify both of the following parameter options keywords:

- constraint\_name: The current name of the constraint to be renamed. The name is not case-sensitive.
- new\_constraint\_name: The new name for the constraint. The name is not casesensitive

If the alter\_option value is RENAME\_INDEX, you must specify all of the following parameter options keywords:

- index\_owner: The name of the schema that owns the index to be renamed. The schema name is not case-sensitive.
- index\_name: The current name of the index to be renamed. The name is not casesensitive.
- new\_index\_name: The new name for the index. The name is not case-sensitive.

If the name of a constraint or index on a version-enabled table is longer than 26 characters, you must use the AlterVersionedTable procedure if you want to rename the constraint or index; you cannot use the ALTER TABLE (for a constraint) or ALTER INDEX (for an index) statement with the RENAME clause. If you use the AlterVersionedTable procedure, you do not need to include it between calls to the BeginDDL and CommitDDL procedures.

If the name of the constraint or index on a version-enabled table is 26 or fewer characters long, you can do either of the following to rename the constraint or index: use the AlterVersionedTable procedure, or use the ALTER TABLE (for a constraint) or ALTER INDEX (for an index) statement with the RENAME clause between calls to the BeginDDL and CommitDDL procedures (as explained in DDL Operations Related to Version-Enabled Tables).



If the <code>alter\_option</code> value is <code>REBUILD\_INDEX</code>, you must specify the <code>index\_owner</code> and <code>index\_name</code> keywords to identify the database user that owns the index and the name of the index; and you can specify either the <code>reverse</code> or <code>noreverse</code> keyword, to specify whether or not to store the bytes of the index block in reverse order, excluding the rowid.

The alter\_option values USE\_SCALAR\_TYPES\_FOR\_VALIDTIME and USE\_WM\_PERIOD\_FOR\_VALIDTIME can be used only to change the views on an existing version-enabled table to be consistent with the current setting for the Workspace Manager system parameter USE\_SCALAR\_TYPES\_FOR\_VALIDTIME (described in System Parameters for Workspace Manager). For example, if you set the Workspace Manager system parameter USE\_SCALAR\_TYPES\_FOR\_VALIDTIME to ON, but an existing version-enabled table named MYTABLE has views that use a single column named WM\_VALID (of type WM\_PERIOD) to indicate the valid time range, you can change the views on MY\_TABLE to use two columns of type TIMESTAMP WITH TIME ZONE by calling the AlterVersionedTable procedure and specifying the alter\_option value USE\_SCALAR\_TYPES\_FOR\_VALIDTIME.

The <code>alter\_option</code> parameter cannot be used to override the current value of the Workspace Manager system parameter <code>use\_scalar\_Types\_for\_validtime</code>. If the system parameter value is <code>on</code>, the <code>alter\_option</code> parameter value must be <code>use\_scalar\_Types\_for\_validtime</code>; and if the system parameter value is <code>off</code>, the <code>alter\_option</code> parameter value must be <code>use\_wm\_period\_for\_validtime</code>.

You can use double quotation marks for parameter values within the parameter\_options string. For example, the following two specifications are semantically identical:

```
'index_owner=scott, index_name=my_index, new_index_name=my_new_index'
'index owner="scott", index name="my index", new index name="my new index"'
```

If a call to the AlterVersionedTable procedure fails, you should try to fix the cause of the error. Examine the USER\_WM\_VT\_ERRORS and ALL\_WM\_VT\_ERRORS static data dictionary views to see the SQL statement and error message. Fix the cause of the error, and then call the AlterVersionedTable procedure again with the default <code>ignore\_last\_error</code> parameter value of <code>FALSE</code>. However, if the call still fails and you cannot fix the cause of the error, and if you are sure that it is safe and appropriate to ignore this error, then you can ignore the error by calling the AlterVersionedTable procedure with the <code>ignore\_last\_error</code> parameter value of <code>TRUE</code>. Note that you are responsible for ensuring that it is safe and appropriate to ignore the error.

An exception is raised if one or more of the following apply:

- table name does not exist.
- alterOptions is not ADD VALID TIME.

#### **Examples**

The following example creates a table named  $\texttt{MY\_TABLE}$ , version-enables it without valid time support, and then adds valid time support. After valid time support is added, the  $\texttt{WM\_VALID}$  column contains the default valid time period.



```
EXECUTE DBMS_WM.AlterVersionedTable('my_table', 'ADD_VALID_TIME');

SELECT * FROM my_table;

ID
-----
WM_VALID(VALIDFROM, VALIDTILL)

1
WM PERIOD('09-JUN-2003 10:04:13 -04:00', NULL)
```

The following example creates a table named  $\texttt{SCOTT.MY\_TABLE}$ , creates an index named  $\texttt{MY\_INDEX}$  on the VALUE column in that table, version-enables the table, and then renames the index to MY NEW INDEX.

```
CREATE TABLE scott.my_table (id NUMBER PRIMARY KEY, value INTEGER);
CREATE INDEX scott.my_index on scott.my_table(value);
EXECUTE DBMS_WM.EnableVersioning ('scott.my_table');
EXECUTE DBMS_WM.AlterVersionedTable ('scott.my_table', 'RENAME_INDEX',
    'index owner=scott, index name=my index, new index name=my new index');
```

# 4.6 AlterWorkspace

Modifies the description of a workspace.

## **Syntax**

## **Parameters**

Table 4-6 AlterWorkspace Procedure Parameters

| Parameter             | Description  |
|-----------------------|--|
| workspace             | Name of the workspace. The name is case-sensitive. |
| workspace_description | Description of the workspace.                      |

### **Usage Notes**

To see the current description of the workspace, examine the DESCRIPTION column value for the savepoint in the ALL\_WORKSPACES metadata view, which is described in ALL\_WORKSPACES.

An exception is raised if the user is not the workspace owner or does not have the  ${\tt WM\_ADMIN}$  system privilege.

### **Examples**

The following example modifies the description of the NEWWORKSPACE workspace.

```
EXECUTE DBMS WM.AlterWorkspace ('NEWWORKSPACE', 'Testing proposed scenario B');
```



# 4.7 BeginBulkLoading

Starts the bulk loading process for a version-enabled table.

# **Syntax**

```
DBMS_WM.BeginBulkLoading(

table_name IN VARCHAR2,

workspace IN VARCHAR2,

version IN INTEGER DEFAULT NULL,

check_for_duplicates IN BOOLEAN DEFAULT TRUE,

ignore_last_error IN BOOLEAN DEFAULT FALSE,

single_transaction IN BOOLEAN DEFAULT FALSE,

savepoint_name IN DEFAULT LATEST);
```

Table 4-7 BeginBulkLoading Procedure Parameters

|                      | -  |
|----------------------|--|
| Parameter            | Description  |
| table_name           | Name of the version-enabled table into which data will be bulk loaded. The name is not case-sensitive.   |
| workspace            | Name of the workspace in which bulk loading will be performed. The name is case-sensitive.   |
| version              | (Ignored for the current release. Before Release 12.1, this was the version number returned by the GetBulkLoadVersion function.)   |
| check for duplicates | A Boolean value (TRUE or FALSE).   |
|                      | TRUE (the default) checks for rows in the data to be bulk loaded that have the same values in primary key columns. For any duplicate records, only the record with the lowest ROWID value is kept in the table, and the rest are moved to the discards table specified in the call to the CommitBulkLoading procedure. See the Usage Notes for more information about this parameter.  FALSE does not check if any rows in the data to be bulk loaded have the same values in primary key columns. |
| ignore_last_error    | A Boolean value (TRUE or FALSE).   |
|                      | TRUE ignores the last error, if any, that occurred during the previous call to the BeginBulkLoading procedure. Information about the last error is stored in the USER_WM_VT_ERRORS and ALL_WM_VT_ERRORS static data dictionary views, which are described in Workspace Manager Static Data Dictionary Views . See the Usage Notes for more information.  |
|                      | FALSE (the default) does not ignore the last error, if any, that occurred during the previous call to the BeginBulkLoading procedure.  |



Table 4-7 (Cont.) BeginBulkLoading Procedure Parameters

| Parameter          | Description   |
|--------------------|---|
| single transaction | A Boolean value (TRUE or FALSE).  |
|                    | TRUE causes Workspace Manager not to perform an internal commit operation after each of several steps that it will perform after you call the CommitBulkLoading procedure, but instead to perform a commit only after it has performed all the necessary steps. TRUE also allows queries to be made on the version-enabled table. |
|                    | FALSE (the default) causes Workspace Manager to perform an internal commit operation after each of several steps that it will perform after you call the CommitBulkLoading procedure, and it also disallows queries to be made on the table until a CommitBulkLoading or RollbackBulkLoading operation is complete.               |
|                    | See the Usage Notes for more information about this parameter.  |
| savepoint_name     | The version in the workspace in which data will be bulk loaded. If specified, must be one of the following: LATEST or ROOT_VERSION.   |
|                    | LATEST (the default) is the current version in the workspace.   |
|                    | ROOT_VERSION is the root version (version number 0, which is in the LIVE workspace). The root version is the ancestor of all other versions, so data in the root version is visible from all other workspaces (unless non-LIVE workspaces have updated the data). You can specify ROOT_VERSION only if workspace is LIVE.         |

Before you can begin bulk loading data into a version-enabled table, you must call the BeginBulkLoading procedure. You must end the bulk loading session by calling either the CommitBulkLoading procedure (to commit changes made when the data was loaded) or the RollbackBulkLoading procedure (to roll back changes made when the data was loaded). For more information about bulk loading with Workspace Manager, see Bulk Loading into Version-Enabled Tables.

If single\_transaction is FALSE (the default), the BeginBulkLoading procedure drops some internal Workspace Manager views on the table, to prevent DML operations and certain Workspace Manager operations on the table; however, this also prevents any queries from being made using the specified version-enabled table. Regardless of the single\_transaction parameter value, and especially if it is FALSE, you should complete the bulk loading as quickly as possible and at a time when applications and users will not need to access the table. The value of the single\_transaction parameter must be the same for both the BeginBulkLoading and CommitBulkLoading procedures for a bulk loading session with a specified table.

A TRUE value for the <code>check\_for\_duplicates</code> parameter does not cause any existing data in the version-enabled table to be checked. If an existing row in the version in which data is being bulk loaded (which could be the latest version of a workspace or the root version) has the same primary key values as a row in the data to be bulk loaded, the behavior depends on the history option setting for the table: if <code>VIEW\_WO\_OVERWRITE</code> is set, the newly loaded row is chained to the existing row that has the same primary key values; if <code>VIEW\_WO\_OVERWRITE</code> is not set, the new data is not bulk loaded but is instead moved to the discards table.



If a call to the BeginBulkLoading procedure fails, you should try to fix the cause of the error. Examine the USER\_WM\_VT\_ERRORS and ALL\_WM\_VT\_ERRORS static data dictionary views to see the SQL statement and error message. Fix the cause of the error, and then call the BeginBulkLoading procedure again with the default <code>ignore\_last\_error</code> parameter value of <code>FALSE</code>. However, if the call still fails and you cannot fix the cause of the error, and if you are sure that it is safe and appropriate to ignore this error, then you have the option to ignore the error by calling the BeginBulkLoading procedure with the <code>ignore\_last\_error</code> parameter value of <code>TRUE</code>. Note that you are responsible for ensuring that it is safe and appropriate to ignore the error.

If performance is an issue, carefully consider whether or not you need to check for duplicate records, because a <code>check\_for\_duplicates</code> value of <code>TRUE</code> (the default) causes Workspace Manager to perform additional internal processing.

An exception is raised if one or more of the following apply:

- table name does not exist.
- table name is not version-enabled.
- The user does not own the table or does not have the WM ADMIN system privilege.

## **Examples**

The following example starts the bulk load operation into the EMP table in the W1 workspace.

```
EXECUTE DBMS WM.BeginBulkLoading ('EMP', 'W1');
```

# 4.8 BeginDDL

Starts a DDL (data definition language) session for a specified table.

### **Syntax**

```
DBMS_WM.BeginDDL(
   table name IN VARCHAR2);
```

### **Parameters**

Table 4-8 BeginDDL Procedure Parameters

| Parameter  | Description  |
|------------|--|
| table_name | Name of the version-enabled table. The name is not case-sensitive. |

#### **Usage Notes**

This procedure starts a DDL session, and it creates a special table whose name is the same as table\_name but with \_LTS added to the table name. After calling this procedure, you can perform one or more DDL operations on the table or any indexes or triggers that are based on the table, and then call either the CommitDDL or RollbackDDL procedure.

In addition to creating the special <table-name>\_LTS table, the procedure creates other objects:

The <table-name>\_LTS table has the same triggers, columns, and indexes as the <table-name> table.



- For each parent table with which the *<table-name>* table has a referential integrity constraint, the same constraint is defined for the *<table-name> LTS* table.
- Triggers, columns, and referential integrity constraints on the <table-name>\_LTS
  table have the same names as the corresponding ones on the <table-name> table.
- For each index on the <table-name> table, the corresponding index on the <table-name>\_LTS table has a name in the form <index-name>\_LTS.
- The primary key constraint on the <table-name>\_LTS table has a name in the form <pri>primary-key> LTS.
- All unique constraints on the <table-name>\_LTS table have a name in the form <unique-constraint-name> LTS.

For detailed information about performing DDL operations related to version-enabled tables, see DDL Operations Related to Version-Enabled Tables.

An exception is raised if one or more of the following apply:

- table name does not exist or is not version-enabled.
- table\_name has a domain index defined on it, and the user has not been directly granted the CREATE TABLE and CREATE SEQUENCE privileges.
- An open DDL session exists for table\_name. (That is, the BeginDDL procedure
  has already been called specifying this table, and the CommitDDL or RollbackDDL
  procedure has not been called specifying this table.)

## **Examples**

The following example begins a DDL session, adds a column named COMMENTS to the COLA\_MARKETING\_BUDGET table by using the special table named COLA MARKETING BUDGET LTS, and ends the DDL session by committing the change.

```
EXECUTE DBMS_WM.BeginDDL('COLA_MARKETING_BUDGET');
ALTER TABLE cola_marketing_budget_lts ADD (comments VARCHAR2(100));
EXECUTE DBMS WM.CommitDDL('COLA MARKETING BUDGET');
```

# 4.9 BeginResolve

Starts a conflict resolution session.

### **Syntax**

```
DBMS_WM.BeginResolve(
   workspace IN VARCHAR2);
```

Table 4-9 BeginResolve Procedure Parameters

| Parameter | Description  |
|-----------|--|
| workspace | Name of the workspace. The name is case-sensitive. |



This procedure starts a conflict resolution session. While this procedure is executing, the workspace is frozen in 1WRITER mode, as explained in Freezing and Unfreezing Workspaces.

After calling this procedure, you can execute the ResolveConflicts procedure as needed for various tables that have conflicts, and then call either the CommitResolve or RollbackResolve procedure. For more information about conflict resolution, see Resolving Conflicts Before a Merge or Refresh Operation.

An exception is raised if one or more of the following apply:

- There are one or more open database transactions in workspace.
- The user executing the BeginResolve procedure does not have the privilege to access workspace and its parent workspace.

## **Examples**

The following example starts a conflict resolution session in Workspace1.

```
EXECUTE DBMS WM.BeginResolve ('Workspace1');
```

# 4.10 ChangeWorkspaceType

Changes a workspace from not continually refreshed to continually refreshed. (*Continually refreshed workspaces* are explained in Continually Refreshed Workspaces.)

### **Syntax**

**Table 4-10 ChangeWorkspaceType Procedure Parameters** 

| Parameter      | Description   |
|----------------|---|
| workspace      | Name of the workspace. The name is case-sensitive.  |
| workspace_type | Must be DBMS_WM.CR_WORKSPACE_TYPE (the default), for continually refreshed.   |
| auto commit    | A Boolean value (TRUE or FALSE).  |
|                | TRUE (the default) causes the operation to be executed as an autonomous database transaction that will be committed when it finishes.   |
|                | FALSE causes the operation to be executed as part of the caller's open database transaction (if one exists). If there is no open database transaction, the operation is executed in a new database transaction. In either case, the caller is responsible for committing the transaction. For more information, see Autocommitting of Workspace Manager Operations. |

For this release, you can only change a workspace that is not continually refreshed to continually refreshed; you cannot change a continually refreshed workspace to not continually refreshed.

An exception is raised if one or more of the following occur:

- The user is not the owner of workspace, and the user does not have the WM\_ADMIN system privilege.
- workspace type is not valid.
- auto\_commit is TRUE and an open transaction exists in a parent or child workspace
  of any table that needs to be modified.
- The workspace type cannot be changed. For example, the change cannot be
  made if the Workspace Manager system parameter CR\_WORKSPACE\_MODE is set to
  PESSIMISTIC\_LOCKING, but the NONCR\_WORKSPACE\_MODE parameter is set to
  OPTIMISTIC\_LOCKING and there is versioned data in any continually refreshed
  workspace.

## **Examples**

The following example changes the NEWWORKSPACE workspace type from not continually refreshed to continually refreshed.

```
EXECUTE DBMS WM.ChangeWorkspaceType ('NEWWORKSPACE');
```

# 4.11 CommitBulkLoading

Ends the bulk loading process for a version-enabled table by committing the bulk load changes.

## **Syntax**

```
DBMS_WM.CommitBulkLoading(
table_name IN VARCHAR2,
discards_table IN VARCHAR2,
check_for_duplicates IN BOOLEAN DEFAULT TRUE,
enforceUCFlag IN BOOLEAN DEFAULT TRUE,
enforceRICFlag IN BOOLEAN DEFAULT TRUE,
ignore_last_error IN BOOLEAN DEFAULT FALSE,
single_transaction IN BOOLEAN DEFAULT FALSE);
```

Table 4-11 CommitBulkLoading Procedure Parameters

| Parameter      | Description  |
|----------------|--|
| table_name     | Name of the version-enabled table into which data has been bulk loaded. The name is not case-sensitive.  |
| discards_table | Name of the table into which discard records are inserted. The name is not case-sensitive. If the table does not already exist, it is created. |



Table 4-11 (Cont.) CommitBulkLoading Procedure Parameters

| Parameter            | Description  |
|----------------------|--|
| check_for_duplicates | A Boolean value (TRUE or FALSE). Note: Effective with Release 12.1, this parameter is ignored; the value from the call to the BeginBulkLoading procedure is used.  |
|                      | TRUE (the default) checks for rows in the data to be bulk loaded that have the same values in primary key columns. For any duplicate records, only the record with the lowest ROWID value is kept in the table, and the rest are moved to the discards table. See the Usage Notes for more information about this parameter.                             |
|                      | FALSE does not check if any rows in the data to be bulk loaded have the same values in primary key columns.  |
| enforceUCFlag        | A Boolean value (TRUE or FALSE).   |
| enrorectoring        | TRUE (the default) enforces any unique constraints defined on to_table, ensuring that the bulk load operation does not violate any such constraints.   |
|                      | FALSE does not enforce any unique constraints defined on to_table for the bulk load operation.   |
| enforceRICFlag       | A Boolean value (TRUE or FALSE).   |
|                      | TRUE (the default) enforces any referential integrity constraints defined on to_table, ensuring that the bulk load operation does not violate any such constraints.  FALSE does not enforce any referential integrity constraints  |
|                      | defined on to_table for the bulk load operation.   |
| ignore_last_error    | A Boolean value (TRUE or FALSE).   |
|                      | TRUE ignores the last error, if any, that occurred during the previous call to the CommitBulkLoading procedure. Information about the last error is stored in the USER_WM_VT_ERRORS and ALL_WM_VT_ERRORS static data dictionary views, which are described in Workspace Manager Static Data Dictionary Views . See the Usage Notes for more information. |
|                      | FALSE (the default) does not ignore the last error, if any, that occurred during the previous call to the CommitBulkLoading procedure.   |
| single_transaction   | A Boolean value (TRUE or FALSE). Note: Effective with Release 12.1, this parameter is ignored; the value from the call to the BeginBulkLoading procedure is used.  |
|                      | TRUE causes Workspace Manager not to perform an internal commit operation after each of several steps that it performs after you call the CommitBulkLoading procedure, but instead to perform a commit only after it has performed all the necessary steps.  |
|                      | FALSE (the default) causes Workspace Manager to perform an internal commit operation after each of several steps that it performs after you call the CommitBulkLoading procedure.  |
|                      | The value of this parameter must be the same as when you called the BeginBulkLoading procedure specifying the table in table_name.   |



For information about the requirements for bulk loading data into version-enabled tables, see Bulk Loading into Version-Enabled Tables.

This procedure generates versioning metadata for newly loaded data and synchronizes the newly loaded data with the existing versioned data in the table. It can also enforce unique and referential constraints on the newly loaded data. It re-creates all the views that were dropped by the BeginBulkLoading procedure.

A TRUE value for the <code>check\_for\_duplicates</code> parameter does not cause any existing data in the version-enabled table to be checked. If an existing row in the version in which data is being bulk loaded (which could be the latest version of a workspace or the root version) has the same primary key values as a row in the data to be bulk loaded, the behavior depends on the history option setting for the table: if <code>VIEW\_WO\_OVERWRITE</code> is set, the newly loaded row is chained to the existing row that has the same primary key values; if <code>VIEW\_WO\_OVERWRITE</code> is not set, the new data is not bulk loaded but is instead moved to the discards table.

If a call to the CommitBulkLoading procedure fails, you should try to fix the cause of the error. Examine the USER\_WM\_VT\_ERRORS and ALL\_WM\_VT\_ERRORS static data dictionary views to see the SQL statement and error message. Fix the cause of the error, and then call the CommitBulkLoading procedure again with the default <code>ignore\_last\_error</code> parameter value of <code>FALSE</code>. However, if the call still fails and you cannot fix the cause of the error, and if you are sure that it is safe and appropriate to ignore this error, then you have the option to ignore the error by calling the CommitBulkLoading procedure with the <code>ignore\_last\_error</code> parameter value of <code>TRUE</code>. Note that you are responsible for ensuring that it is safe and appropriate to ignore the error.

Note the following performance considerations:

- A TRUE value for check\_for\_duplicates requires additional processing time, and a
  TRUE value for enforceUCFlag or enforceRICFlag may require additional
  processing time.
- If performance is an issue, carefully consider whether or not you need to check for duplicate records.
- If the table does not have unique or referential constraints, setting the enforceUCFlag or enforceRICFlag parameter to TRUE does not have a significant effect on performance.

An exception is raised if one or more of the following apply:

- table name does not exist.
- table name is not version-enabled.
- The BeginBulkLoading procedure has not been called on the table.
- The user does not own the table or does not have the WM\_ADMIN system privilege.

### **Examples**

The following example commits changes made to the EMP table during a bulk load operation, and specifies DISCARDS as the table to hold discard records.

EXECUTE DBMS\_WM.CommitBulkLoading ('EMP', 'DISCARDS');



# 4.12 CommitDDL

Commits DDL (data definition language) changes made during a DDL session for a specified table, and ends the DDL session.

## **Syntax**

```
DBMS_WM.CommitDDL(
table_name IN VARCHAR2,
ignore_last_error IN BOOLEAN DEFAULT FALSE,
enforce_unique_constraints IN BOOLEAN DEFAULT FALSE,
enforce_RICs IN BOOLEAN DEFAULT FALSE);
```

### **Parameters**

**Table 4-12 CommitDDL Procedure Parameters** 

| Parameter                  | Description  |
|----------------------------|--|
| table_name                 | Name of the version-enabled table. The name is not case-<br>sensitive.   |
| ignore last error          | A Boolean value (TRUE or FALSE).   |
|                            | TRUE ignores the last error, if any, that occurred during the previous call to the CommitDDL procedure. Information about the last error is stored in the USER_WM_VT_ERRORS and ALL_WM_VT_ERRORS static data dictionary views, which are described in Workspace Manager Static Data Dictionary Views . See the Usage Notes for more information. |
|                            | FALSE (the default) does not ignore the last error, if any, that occurred during the previous call to the CommitDDL procedure.   |
| enforce unique constraints | A Boolean value (TRUE or FALSE).   |
| 4020 000                   | TRUE enforces any unique constraints defined on table_name on existing versioned data in the table. This ensures that the DDL changes do not cause any such constraints to be violated, but it causes Workspace Manager to take additional time to perform the operation.  |
|                            | FALSE (the default) does not enforce any unique constraints defined on table_name on existing versioned data in the table.   |
| enforce RICs               | A Boolean value (TRUE or FALSE).   |
|                            | TRUE enforces any referential integrity constraints defined on table_name on existing versioned data in the table. This ensures that the changes do not cause any such constraints to be violated, but it causes Workspace Manager to take additional time to perform the operation.   |
|                            | FALSE (the default) does not enforce any referential integrity constraints defined on table_name on existing versioned data in the table.  |

# **Usage Notes**

This procedure commits changes that were made to a version-enabled table and to any indexes, triggers, and referential integrity constraints based on the version-enabled table

during a DDL session. It also deletes the special <table-name>\_LTS table that was created by the BeginDDL procedure.

For detailed information about performing DDL operations related to version-enabled tables, see DDL Operations Related to Version-Enabled Tables.

The <code>enforce\_unique\_constraints</code> and <code>enforce\_RICs</code> parameter settings apply only to existing versioned data, and do not affect whether or not existing constraints are enforced for future DML operations on the table.

If a call to the CommitDDL procedure fails, the table is left in an inconsistent state. If this occurs, you should try to fix the cause of the error. Examine the USER\_WM\_VT\_ERRORS and ALL\_WM\_VT\_ERRORS static data dictionary views to see the SQL statement and error message. For example, the CommitDDL procedure might have failed because the tablespace was not large enough to add a column. Fix the cause of the error, and then call the CommitDDL procedure again with the default <code>ignore\_last\_error</code> parameter value of <code>FALSE</code>. However, if the call still fails and you cannot fix the cause of the error, and if you are sure that it is safe and appropriate to ignore this error, then you have the option to ignore the error by calling the CommitDDL procedure with the <code>ignore\_last\_error</code> parameter value of <code>TRUE</code>. Note that you are responsible for ensuring that it is safe and appropriate to ignore the error.

An exception is raised if one or more of the following apply:

- table name does not exist or is not version-enabled.
- table\_name has a domain index defined on it, and the user has not been directly granted the CREATE TABLE and CREATE SEQUENCE privileges.
- An open DDL session does not exist for table\_name. (That is, the BeginDDL procedure has not been called specifying this table, or the CommitDDL or RollbackDDL procedure was already called specifying this table.)

Some invalid DDL operations also cause an exception when CommitDDL procedure is called. See DDL Operations Related to Version-Enabled Tables for information about DDL operations that are supported.

#### **Examples**

The following example begins a DDL session, adds a column named COMMENTS to the COLA\_MARKETING\_BUDGET table by using the special table named COLA\_MARKETING\_BUDGET\_LTS, and ends the DDL session by committing the change.

```
EXECUTE DBMS_WM.BeginDDL('COLA_MARKETING_BUDGET');
ALTER TABLE cola_marketing_budget_lts ADD (comments VARCHAR2(100));
EXECUTE DBMS_WM.CommitDDL('COLA_MARKETING_BUDGET');
```

# 4.13 CommitResolve

Ends a conflict resolution session and saves (makes permanent) any changes in the workspace since the BeginResolve procedure was executed.

#### **Syntax**

```
DBMS_WM.CommitResolve(
   workspace IN VARCHAR2);
```



#### **Parameters**

Table 4-13 CommitResolve Procedure Parameters

| Parameter | Description  |
|-----------|--|
| workspace | Name of the workspace. The name is case-sensitive. |

#### **Usage Notes**

This procedure ends the current conflict resolution session (started by the BeginResolve procedure), and saves all changes in the workspace since the start of the conflict resolution session. Contrast this procedure with the RollbackResolve procedure, which discards all changes.

For more information about conflict resolution, see Resolving Conflicts Before a Merge or Refresh Operation.

An exception is raised if one or more of the following apply:

- There are one or more open database transactions in workspace.
- The procedure was called by a user that does not have the WM\_ADMIN system privilege or that did not execute the BeginResolve procedure on workspace.

## **Examples**

The following example ends the conflict resolution session in Workspace1 and saves all changes.

```
EXECUTE DBMS WM.CommitResolve ('Workspace1');
```

# 4.14 CompressWorkspace

Deletes removable savepoints in a workspace and minimizes the Workspace Manager metadata structures for the workspace. (*Removable savepoints* are explained in Using Savepoints.)

#### **Syntax**



**Table 4-14 CompressWorkspace Procedure Parameters** 

| Parameter                  | Description   |
|----------------------------|---|
| workspace                  | Name of the workspace. The name is case-sensitive.  |
| compress_view_wo_overwrite | A Boolean value (TRUE or FALSE).  |
|                            | TRUE causes history information between the affected savepoints to be deleted even if VIEW_WO_OVERWRITE was specified when versioning was enabled.  |
|                            | FALSE causes history information (between the affected savepoints) for a table not to be deleted if VIEW_WO_OVERWRITE was specified when versioning was enabled. (If VIEW_WO_OVERWRITE was not specified for a table, history information for the table is deleted regardless of the parameter value.) FALSE is assumed if the procedure format without this parameter is used. |
| firstSP                    | First savepoint. Savepoint names are case-sensitive.  |
| 1113001                    | If only workspace and firstSP are specified, all removable savepoints between workspace creation and firstSP (but not including firstSP) are deleted.   |
|                            | If workspace, firstSP, and secondSP are specified, all removable savepoints from firstSP (and including firstSP if it is a removable savepoint) to secondSP (but not including secondSP) are deleted.   |
|                            | If only workspace is specified (no savepoints), all removable savepoints in the workspace are deleted.  |
| secondSP                   | Second savepoint. All removable savepoints from firstSP (and including firstSP if it is a removable savepoint) to secondSP (but not including secondSP) are deleted.  |
|                            | However, if secondSP is LATEST, all removable savepoints from firstSP (and including firstSP if it is a removable savepoint) to the end of the workspace are deleted.   |
|                            | Savepoint names are case-sensitive.   |
| auto_commit                | A Boolean value (TRUE or FALSE).  |
|                            | TRUE (the default) causes the operation to be executed as an autonomous database transaction that will be committed when it finishes.   |
|                            | FALSE causes the operation to be executed as part of the caller's open database transaction (if one exists). If there is no open database transaction, the operation is executed in a new database transaction. In either case, the caller is responsible for committing the transaction. For more information, see Autocommitting of Workspace Manager Operations.             |



Table 4-14 (Cont.) CompressWorkspace Procedure Parameters

| Parameter                   | Description  |
|-----------------------------|--|
| commit in batches           | A Boolean value (TRUE or FALSE).   |
|                             | TRUE causes an internal commit operation to be performed after compression operations on batch_size rows in version-enabled tables. Periodic commit operations can be useful or necessary if version-enabled tables have many rows affected by the compression, which can cause substantial Oracle database resources (such as rollback segments and undo tablespaces) to be used. If you specify TRUE, the auto_commit value must also be TRUE.   |
|                             | FALSE (the default) causes internal commit operations not to be performed during the compression operation.  |
| batch_size                  | Batch size for internal commit operations if commit_in_batches is TRUE; otherwise, the parameter is ignored. If specified, must be TABLE or PRIMARY_KEY_RANGE.   |
|                             | TABLE causes an internal commit operation to be performed after compressing each version-enabled table that needs to be compressed.  |
|                             | PRIMARY_KEY_RANGE specifies that each table is divided into batches of different ranges of primary key values, and an internal commit operation is to be performed after compressing each batch of rows in each version-enabled table that needs to be compressed. You must previously have generated statistics on the first column of the primary key, such as by using the DBMS_STATS.GATHER_TABLE_STATS procedure on the <table_name>_LT table associated with each affected version-enabled table. See the Usage Notes for more information. The following example generates histogram statistics:</table_name> |
|                             | <pre>EXECUTE DBMS_STATS.GATHER_TABLE_STATS('',   'cola_marketing_budget_lt',   estimate_percent=&gt;50, method_opt=&gt;'FOR COLUMNS SIZE 50 product_id');</pre>  |
| remove latest deleted rows  | A Boolean value (TRUE or FALSE).   |
| Tomovo_1uteste_uereteu_10ws | TRUE causes any LATEST row that has been deleted and that will not adversely affect conflict resolution to be removed, if workspace is LIVE. A value of TRUE is ignored for other workspaces.)   |
|                             | ${\tt FALSE}$ (the default) causes any ${\tt LATEST}$ row that has been deleted to be preserved.   |

You can compress a workspace when the explicit savepoints (all or some of them) in the workspace are no longer needed. The compression operation is useful for the following reasons:

 You can reuse savepoint names after they are deleted. (You cannot create a savepoint that has the same name as an existing savepoint.)



- Less disk storage is used for Workspace Manager structures (fewer table rows, smaller indexes, less Workspace Manager metadata).
- Because of the reduction in disk space usage, runtime performance for Workspace Manager operations is improved.

This procedure deletes implicit savepoints only if they do not have any child dependencies, and the existence of any such non-removable savepoints will not allow the entire range to be compressed as a single unit. However, you can remove or move such savepoints by using the RemoveWorkspace or RefreshWorkspace procedure, respectively.

While this procedure is executing, the current workspace is frozen in NO\_ACCESS mode, as explained in Freezing and Unfreezing Workspaces.

A workspace cannot be compressed if there are any sessions in the workspace (except for the LIVE workspace), or if any user has executed a GotoDate operation or a GotoSavepoint operation specifying a savepoint in the workspace.

If the procedure format without the <code>compress\_view\_wo\_overwrite</code> parameter is used, a value of <code>FALSE</code> is assumed for the parameter.

For information about VIEW\_WO\_OVERWRITE and other history options, see the information about the EnableVersioning procedure.

If you expect to purge a subset of your historical data periodically, such as removing historical data older than one year, plan to create a savepoint at each expected deletion point on the day it occurs. For example, if you plan to purge 2005 historical data when it is a year old, you need to create a savepoint on January 1, 2006. Then, on January 1, 2007 you can call the CompressWorkspace procedure, specifying the workspace name and the January 1, 2006 savepoint, to delete all history that occurred before 2006.

To see if a version-enabled table can be compressed in primary key range batches, check the value of the <code>BATCH\_SIZE</code> column in the <code>WM\_COMPRESS\_BATCH\_SIZES</code> metadata view, which is described in <code>WM\_COMPRESS\_BATCH\_SIZES</code>.

To specify a batch\_size value of PRIMARY\_KEY\_RANGE, you must first generate either histogram statistics (for columns of type NUMBER, INTEGER, DATE, TIMESTAMP, CHAR, or VARCHAR2) or general statistics (for columns of type NUMBER, INTEGER, DATE, or TIMESTAMP) on the first column of the primary key. The procedure DBMS\_STATS.GATHER\_TABLE\_STATS generates general statistics. If general but not histogram statistics are available for columns of type NUMBER, INTEGER, DATE, or TIMESTAMP, the Workspace Manager system parameter NUMBER\_OF\_COMPRESS\_BATCHES is used to compute the number of batches when batch\_size is specified as PRIMARY\_KEY\_RANGE. For more information about statistics, see Oracle Database Performance Tuning Guide.

If the current version within the specified workspace needs to be compressed, Workspace Manager attempts to acquire a Shared Sub eXclusive lock of the workspace. If the lock is not acquired, no error is raised, but the current version is not compressed. (See Locks Taken for Workspace Manager Operations.)

An exception is raised if <code>auto\_commit</code> is <code>TRUE</code> and an open transaction exists, if the user does not have sufficient privileges on all tables that need to be modified (including, for example, tables modified by triggers), or if the user does not have the privilege to access and merge changes in <code>workspace</code>.



To compress a workspace and all its descendant workspaces, use the CompressWorkspaceTree procedure.

## **Examples**

The following example compresses NEWWORKSPACE.

```
EXECUTE DBMS WM.CompressWorkspace ('NEWWORKSPACE');
```

The following example compresses NEWWORKSPACE, deleting all explicit savepoints between the creation of the workspace and the savepoint SP1.

```
EXECUTE DBMS WM.CompressWorkspace ('NEWWORKSPACE', 'SP1');
```

The following example compresses NEWWORKSPACE, deleting the explicit savepoint SP1 and all explicit savepoints up to but not including SP2.

```
EXECUTE DBMS WM.CompressWorkspace ('NEWWORKSPACE', 'SP1', 'SP2');
```

The following example compresses <code>B\_focus\_1</code>, accepts the default values for the <code>firstSP</code> and <code>secondSP</code> parameters (that is, deletes all explicit savepoints), and specifies <code>FALSE</code> for the <code>auto commit parameter</code>.

```
EXECUTE DBMS_WM.CompressWorkspace ('B_focus_1', auto_commit => FALSE);
```

The following example analyzes the <code>COLA\_MARKETING\_BUDGET\_LT</code> table to generate the necessary histogram statistics for the next statement, and then it compresses <code>B\_focus\_1</code>. The call to the <code>CompressWorkspace</code> procedure accepts the default values for the <code>firstSP</code>, <code>secondSP</code>, and <code>auto\_commit parameters</code>; specifies <code>TRUE</code> for the <code>commit\_in\_batches</code> parameter; and <code>specifies PRIMARY KEY RANGE</code> for the <code>batch size</code> parameter.

```
EXECUTE DBMS_STATS.GATHER_TABLE_STATS('', 'cola_marketing_budget_lt', estimate_percent=>50, method_opt=>'FOR COLUMNS SIZE 50 product_id');
EXECUTE DBMS_WM.CompressWorkspace ('B_focus_1', NULL, NULL, NULL, TRUE, 'PRIMARY KEY RANGE');
```

# 4.15 CompressWorkspaceTree

Deletes removable savepoints in a workspace and all its descendant workspaces. (*Removable savepoints* are explained in Using Savepoints.) It also minimizes the Workspace Manager metadata structures for the affected workspaces, and eliminates any redundant data that might arise from the deletion of the savepoints.

### **Syntax**

```
DBMS_WM.CompressWorkspaceTree(

workspace IN VARCHAR2,
compress_view_wo_overwrite IN BOOLEAN DEFAULT FALSE,
auto_commit IN BOOLEAN DEFAULT TRUE,
commit_in_batches IN BOOLEAN DEFAULT FALSE,
batch_size IN VARCHAR2 DEFAULT 'PRIMARY_KEY_RANGE',
remove latest deleted rows IN BOOLEAN DEFAULT FALSE);
```



Table 4-15 CompressWorkspaceTree Procedure Parameters

| Parameter                  | Description  |
|----------------------------|--|
| workspace                  | Name of the workspace. The name is case-sensitive.   |
| compress_view_wo_overwrite | A Boolean value (TRUE or FALSE).   |
|                            | TRUE causes history information to be deleted even if VIEW_WO_OVERWRITE was specified when versioning was enabled.   |
|                            | FALSE (the default) causes history information for a table not to be deleted if VIEW_WO_OVERWRITE was specified when versioning was enabled. (If VIEW_WO_OVERWRITE was not specified for a table, history information for the table is deleted regardless of the parameter value.)   |
| auto commit                | A Boolean value (TRUE or FALSE).   |
|                            | TRUE (the default) causes the operation to be executed as an autonomous database transaction that will be committed when it finishes.  |
|                            | FALSE causes the operation to be executed as part of the caller's open database transaction (if one exists). If there is no open database transaction, the operation is executed in a new database transaction. In either case, the caller is responsible for committing the transaction. For more information, see Autocommitting of Workspace Manager Operations.  |
| commit in batches          | A Boolean value (TRUE or FALSE).   |
|                            | TRUE causes an internal commit operation to be performed after compression operations on batch_size rows in version-enabled tables. Periodic commit operations can be useful or necessary if version-enabled tables have many rows affected by the compression, which can cause substantial Oracle database resources (such as rollback segments and undo tablespaces) to be used. If you specify TRUE, the auto_commit value must also be TRUE. |
|                            | FALSE (the default) causes internal commit operations not to be performed during the compression operation.  |



Table 4-15 (Cont.) CompressWorkspaceTree Procedure Parameters

| Parameter                  | Description  |
|----------------------------|--|
| batch_size                 | Batch size for internal commit operations if commit_in_batches is TRUE; otherwise, the parameter is ignored. If specified, must be TABLE or PRIMARY_KEY_RANGE.   |
|                            | TABLE causes an internal commit operation to be performed after compressing each version-enabled table that needs to be compressed.  |
|                            | PRIMARY_KEY_RANGE specifies that each table is divided into batches of different ranges of primary key values, and an internal commit operation is to be performed after compressing each batch of rows in each version-enabled table that needs to be compressed. You must previously have generated statistics on the first column of the primary key, such as by using the DBMS_STATS.GATHER_TABLE_STATS procedure on the <table_name>_LT table associated with each affected version-enabled table. See the Usage Notes for more information. The following example generates histogram statistics:</table_name> |
|                            | <pre>EXECUTE DBMS_STATS.GATHER_TABLE_STATS('', 'cola_marketing_budget_lt', estimate_percent=&gt;50, method_opt=&gt;'FOR COLUMNS SIZE 50 product_id');</pre>  |
| remove latest deleted rows | A Boolean value (TRUE or FALSE).   |
|                            | TRUE causes any LATEST row that has been deleted and that will not adversely affect conflict resolution to be removed, if workspace is LIVE. A value of TRUE is ignored for other values of the workspace parameter.)  |
|                            | ${\tt FALSE}$ (the default) causes any ${\tt LATEST}$ row that has been deleted to be preserved.   |

You can compress a workspace and all its descendant workspaces when the explicit savepoints in the affected workspaces are no longer needed (for example, if you will not need to go to or roll back to any of these savepoints). For example, in the hierarchy shown in Workspace Hierarchy, a CompressWorkspaceTree operation specifying Workspace1 compresses Workspace1, Workspace2, and Workspace3. (For an explanation of database workspace hierarchy, see Workspace Hierarchy.)

The compression operation is useful for the following reasons:

- You can reuse savepoint names after they are deleted. (You cannot create a savepoint that has the same name as an existing savepoint.)
- Runtime performance for Workspace Manager operations is improved.
- Less disk storage is used for Workspace Manager structures.

While this procedure is executing, the current workspace is frozen in NO\_ACCESS mode, as explained in Freezing and Unfreezing Workspaces.

A workspace cannot be compressed if there are any sessions in the workspace (except for the LIVE workspace), or if any user has executed a GotoDate operation or a GotoSavepoint operation specifying a savepoint in the workspace.

To see if a version-enabled table can be compressed in primary key range batches, check the value of the <code>BATCH\_SIZE</code> column in the WM\_COMPRESS\_BATCH\_SIZES metadata view, which is described in WM\_COMPRESS\_BATCH\_SIZES.

To specify a batch\_size value of PRIMARY\_KEY\_RANGE, you must first generate either histogram statistics (for columns of type NUMBER, INTEGER, DATE, TIMESTAMP, CHAR, or VARCHAR2) or general statistics (for columns of type NUMBER, INTEGER, DATE, or TIMESTAMP) on the first column of the primary key. The procedure DBMS\_STATS.GATHER\_TABLE\_STATS generates general statistics. If general but not histogram statistics are available for columns of type NUMBER, INTEGER, DATE, or TIMESTAMP, the Workspace Manager system parameter NUMBER\_OF\_COMPRESS\_BATCHES is used to compute the number of batches when batch\_size is specified as PRIMARY\_KEY\_RANGE. For more information about statistics, see Oracle Database Performance Tuning Guide.

An exception is raised if auto\_commit is TRUE and an open transaction exists, if the user does not have sufficient privileges on all tables that need to be modified (including, for example, tables modified by triggers), or if the user does not have the privilege to access and merge changes in workspace.

If the CompressWorkspaceTree operation fails in any affected workspace, the entire operation is rolled back, and no workspaces are compressed.

When the current version within any affected workspace is contained in a compressible range with at least one other version, an attempt is made to acquire a Shared Sub eXclusive lock on that workspace. If it fails to be acquired, no error is raised, but the current version is not compressed. (See Locks Taken for Workspace Manager Operations.)

To compress a single workspace (deleting all explicit savepoints or just some of them), use the CompressWorkspace procedure.

## **Examples**

The following example compresses NEWWORKSPACE and all its descendant workspaces.

```
EXECUTE DBMS_WM.CompressWorkspaceTree ('NEWWORKSPACE');
```

The following example compresses NEWWORKSPACE and all its descendant workspaces, accepts the default value for the <code>compress\_view\_wo\_overwrite</code> parameter, and specifies <code>FALSE</code> for the <code>auto commit parameter</code>.

```
EXECUTE DBMS_WM.CompressWorkspaceTree ('NEWWORKSPACE', auto_commit => FALSE);
```

The following example compresses NEWWORKSPACE and all its descendant workspaces; accepts the default value for the <code>compress\_view\_wo\_overwrite</code> and <code>auto\_commit\_parameters</code>; specifies <code>TRUE</code> for the <code>commit\_in\_batches</code> parameter; and specifies <code>PRIMARY KEY RANGE</code> for the <code>batch size</code> parameter.

```
EXECUTE DBMS_WM.CompressWorkspaceTree ('NEWWORKSPACE', NULL, NULL, TRUE, 'PRIMARY KEY RANGE');
```



# 4.16 CopyForUpdate

Allows LOB columns (BLOB, CLOB, or NCLOB) in version-enabled tables to be modified. Use this procedure only if a version-enabled table has any LOB columns.

## **Syntax**

#### **Parameters**

Table 4-16 CopyForUpdate Procedure Parameters

| Parameter    | Description   |
|--------------|---|
| table_name   | Name of the table containing one or more LOB columns. The name is not case-sensitive.   |
| where_clause | The WHERE clause (excluding the WHERE keyword) identifying the rows affected. Example: $department_id = 20$   |
|              | Only primary key columns can be specified in the WHERE clause, except in a subquery. The subquery can refer to columns that are not primary keys, but it cannot refer to a version-enabled table. |
|              | If the where_clause parameter is not specified, all rows in table_name are affected.  |

### **Usage Notes**

This procedure is intended for use only with version-enabled tables containing one or more large object (LOB) columns. The CopyForUpdate procedure must be used because updates performed using the DBMS\_LOB package do not fire INSTEAD OF triggers on the versioning views. Workspace Manager creates INSTEAD OF triggers on the versioning views to implement the copy-on-write semantics. (For non-LOB columns, you can directly perform the update operation, and the triggers work.)

### **Examples**

The following example updates the SOURCE\_CLOB column of TABLE1 for the document with DOC ID = 1.

```
Declare
  clob_var
Begin
  /* This procedure copies the LOB columns if necessary, that is,
    if the row with doc_id = 1 has not been versioned in the
      current version */
  dbms_wm.copyForUpdate('table1', 'doc_id = 1');

select source_clob into clob_var
  from table1
  where doc_id = 1 for update;

dbms_lob.write(clob_var,<amount>, <offset>, buff);
```



End;

# 4.17 CopyWorkspace

Copies all of the rows modified in a specified workspace into a target workspace.

## **Syntax**

```
DBMS_WM.CopyWorkspace(
    source_workspace IN VARCHAR2,
    target workspace IN VARCHAR2);
```

#### **Parameters**

Table 4-17 CopyWorkspace Procedure Parameters

| Parameter        | Description   |
|------------------|---|
| source_workspace | Name of the source workspace. The name is case-sensitive. |
| target_workspace | Name of the target workspace. The name is case-sensitive. |

#### **Usage Notes**

This procedure copies all of the rows that have been modified in the source workspace into the target workspace. Only tables that do not use the <code>validtime</code> option will be copied. There is no conflict checking done between the two workspaces, so any rows that already exist in the target workspace will be overwritten. For each row that exits in the source workspace, the appropriate DML will be performed in the target workspace. For example, if a row was inserted into the source but the row already exists in the target, then the row in the target will be updated with the column values from the source. Or, if a row is updated in the source but the row was deleted in the target, then the row will be inserted into the target.

Once all of the rows are copied into the target workspace, all unique, check, and foreign key constraints will be enforced on the target workspace to ensure the data remains valid. If a constraint violation is found, an error will be raised and the operation will be rolled back.

If a row in the source has been locked in exclusive or shared mode, it will not be possible to copy the row into the target, and an error will be raised. Similarly, if the target workspace has a default lock mode set by previously having executed the SetWorkspaceLockModeON procedure, then an error will be raised in this case as well, due to the row already having been versioned. As a result, it is recommended not to have locking enabled, other than workspace-exclusive, on either the source or target workspaces. In addition, if the target workspace uses the pessimistic locking setting, then an error will be raised when attempting to copy the rows to the target workspace.

The changes to the target workspace are performed in the currently open transaction, or a new transaction is started if one does not yet exist.

An exception is raised if one or more of the following apply:



- The target and source workspace are the same workspace.
- The target or source workspace parameter is 'LIVE'.
- The target or source workspace parameter is NULL.
- The user does not have ACCESS privileges on both workspaces and all versioned tables that have been modified in the source workspace.

# **Examples**

The following example copies any rows modified in the  $child_1$  workspace into  $child_2$ . Both workspace are child workspace of LIVE.

```
EXECUTE DBMS WM.CopyWorkspace('child 1', 'child 2');
```

# 4.18 CreateSavepoint

Creates a savepoint for the current version.

## **Syntax**

```
DBMS_WM.CreateSavepoint(
workspace IN VARCHAR2,
savepoint_name IN VARCHAR2,
description IN VARCHAR2 DEFAULT NULL,
auto_commit IN BOOLEAN DEFAULT TRUE);
```

#### **Parameters**

Table 4-18 CreateSavepoint Procedure Parameters

| Parameter      | Description   |
|----------------|---|
| workspace      | Name of the workspace in which to create the savepoint. The name is case-sensitive.   |
| savepoint_name | Name of the savepoint to be created. The name is case-sensitive.  |
| description    | Description of the savepoint to be created.   |
| auto commit    | A Boolean value (TRUE or FALSE).  |
|                | TRUE (the default) causes the operation to be executed as an autonomous database transaction that will be committed when it finishes.   |
|                | FALSE causes the operation to be executed as part of the caller's open database transaction (if one exists). If there is no open database transaction, the operation is executed in a new database transaction. In either case, the caller is responsible for committing the transaction. For more information, see Autocommitting of Workspace Manager Operations. |

### **Usage Notes**

There are no explicit privileges associated with savepoints; any user who can access a workspace can create a savepoint in the workspace.

This procedure can be performed while there are users in the workspace. There can be open database transactions, but only if these transactions have not modified a versioned table.



While this procedure is executing, the current workspace is frozen in READ\_ONLY mode, as explained in Freezing and Unfreezing Workspaces.

An exception is raised if one or more of the following apply:

- The user is not in the latest version in the workspace (for example, if the user has called the GotoDate procedure).
- workspace does not exist.
- savepoint name already exists.
- auto\_commit is TRUE and an open transaction exists in a parent or child workspace
  of any table that needs to be modified.
- The user does not have the privilege to go to the specified workspace.

## **Examples**

The following example creates a savepoint named Savepoint1 in the NEWWORKSPACE workspace.

```
EXECUTE DBMS WM.CreateSavepoint ('NEWWORKSPACE', 'Savepoint1');
```

# 4.19 CreateWorkspace

Creates a new workspace in the database.

# **Syntax**

Table 4-19 CreateWorkspace Procedure Parameters

| Parameter | Description  |
|-----------|--|
| workspace | Name of the workspace. The name is case-sensitive, and it must be unique (no other workspace of the same name). The name must not contain any of the following characters: " (double quotes), ' (single quote), ` (grave accent), or   (vertical bar). |



Table 4-19 (Cont.) CreateWorkspace Procedure Parameters

| Parameter   | Description   |
|-------------|---|
| isrefreshed | A Boolean value (TRUE or FALSE).  |
|             | TRUE causes the workspace to be continually refreshed. In a continually refreshed workspace (described in Continually Refreshed Workspaces), changes made in the parent workspace are automatically applied to the workspace whenever data changes are committed in the parent workspace or are merged into the parent workspace from another child workspace. That is, you do not need to call the RefreshWorkspace procedure to apply the changes. See the Usage Notes for more information about continually refreshed workspaces. |
|             | FALSE causes the workspace not to be continually refreshed. To refresh the workspace, you must call the RefreshWorkspace procedure.   |
|             | If you use the syntax without the isrefreshed parameter, the workspace is not continually refreshed.  |
| description | Description of the workspace.   |
| auto commit | A Boolean value (TRUE or FALSE).  |
| auco_commit | TRUE (the default) causes the operation to be executed as an autonomous database transaction that will be committed when it finishes.   |
|             | FALSE causes the operation to be executed as part of the caller's open database transaction (if one exists). If there is no open database transaction, the operation is executed in a new database transaction. In either case, the caller is responsible for committing the transaction. For more information, see Autocommitting of Workspace Manager Operations.   |

The new workspace is a child of the current workspace. If the session has not explicitly entered a workspace, it is in the LIVE database workspace, and the new workspace is a child of the LIVE workspace. For an explanation of database workspace hierarchy, see Workspace Hierarchy.

The owner of the workspace is the user that executed the CreateWorkspace procedure (or another procedure that executed the CreateWorkspace procedure), not the user that had the active permissions at the time the workspace was being created.

An implicit savepoint is created in the current version of the current workspace. (The current version does not have to be the latest version in the current workspace.) For an explanation of savepoints (explicit and implicit), see Using Savepoints.

While this procedure is executing, the current workspace is frozen in READ\_ONLY mode, as explained in Freezing and Unfreezing Workspaces.

This procedure does not implicitly go to the workspace created. To go to the workspace, use the GotoWorkspace procedure.

The following rules apply to continually refreshed workspaces (isrefreshed value of TRUE):



- The session must be on the latest version in order to create a continually refreshed workspace.
- You cannot turn off locking using the SetLockingOFF or SetWorkspaceLockModeOFF procedure for a continually refreshed workspace.

An exception is raised if one or more of the following apply:

- workspace already exists.
- auto\_commit is TRUE and an open transaction exists in a parent or child workspace
  of any table that needs to be modified.
- The user does not have the privilege to create a workspace.

# **Examples**

The following example creates a workspace named NEWWORKSPACE in the database.

```
EXECUTE DBMS WM.CreateWorkspace ('NEWWORKSPACE');
```

# 4.20 Delete\_Topo\_Geometry\_Layer

Deletes a topology geometry layer from a topology.

#### **Format**

### **Parameters**

Table 4-20 Delete Topo Geometry Layer Procedure Parameters

| Parameter   | Description   |
|-------------|---|
| topology    | Topology from which to delete the topology geometry layer containing the topology geometries in the specified column. The topology must have been created using the SDO_TOPO.CREATE_TOPOLOGY procedure. |
| table_name  | Name of the topology geometry layer table containing the column specified in column_name.   |
| column_name | Name of the column (of type SDO_TOPO_GEOMETRY) containing the topology geometries in the topology geometry layer to be deleted from the topology.   |

# **Usage Notes**

This procedure has the same format and meaning as the SDO\_TOPO.DELETE\_TOPO\_GEOMETRY\_LAYER procedure, which is documented in *Oracle Spatial and Graph Topology Data Model and Network Data Model Graph Developer's Guide*. However, you must use DBMS\_WM.Delete\_Topo\_Geometry\_Layer, and not SDO\_TOPO.DELETE\_TOPO\_GEOMETRY\_LAYER, to delete a topology geometry layer from a version-enabled feature table from a topology. For information about Workspace Manager support for topologies, see Spatial and Graph Topology Support.



This procedure deletes data associated with the specified topology geometry layer from the edge, node, and face tables (described in *Oracle Spatial and Graph Topology Data Model and Network Data Model Graph Developer's Guide*).

An exception is generated if topology or table\_name is not version-enabled, or if table\_name is the only feature table in topology.

## **Examples**

The following example deletes the topology geometry layer that is based on the geometries in the FEATURE column of the LAND PARCELS table from the topology named CITY DATA.

```
EXECUTE DBMS WM.Delete Topo Geometry Layer('CITY DATA', 'LAND PARCELS', 'FEATURE');
```

# 4.21 DeleteSavepoint

Deletes a savepoint and associated rows in version-enabled tables.

### **Syntax**

```
DBMS_WM.DeleteSavepoint(

workspace IN VARCHAR2,
savepoint_name IN VARCHAR2,
compress_view_wo_overwrite IN BOOLEAN DEFAULT FALSE,
auto_commit IN BOOLEAN DEFAULT TRUE,
commit_in_batches IN BOOLEAN DEFAULT FALSE,
batch_size IN VARCHAR2 DEFAULT 'PRIMARY_KEY_RANGE');
```

Table 4-21 DeleteSavepoint Procedure Parameters

| Parameter                  | Description  |
|----------------------------|--|
| workspace                  | Name of the workspace in which the savepoint was created. The name is case-sensitive.  |
| savepoint_name             | Name of the savepoint to be deleted. The name is case-sensitive.   |
| compress view wo overwrite | A Boolean value (TRUE or FALSE).   |
| compless_view_wo_overwrite | TRUE causes history information to be deleted even if VIEW_WO_OVERWRITE was specified when versioning was enabled.   |
|                            | FALSE (the default) causes history information for a table not to be deleted if VIEW_WO_OVERWRITE was specified when versioning was enabled. (If VIEW_WO_OVERWRITE was not specified for a table, history information for the table is deleted regardless of the parameter value.) |



Table 4-21 (Cont.) DeleteSavepoint Procedure Parameters

| Description  |
|--|
| A Boolean value (TRUE or FALSE).   |
| TRUE (the default) causes the operation to be executed as an autonomous database transaction that will be committed when it finishes.  |
| FALSE causes the operation to be executed as part of the caller's open database transaction (if one exists). If there is no open database transaction, the operation is executed in a new database transaction. In either case, the caller is responsible for committing the transaction. For more information, see Autocommitting of Workspace Manager Operations.  |
| A Boolean value (TRUE or FALSE).   |
| TRUE causes an internal commit operation to be performed after compression operations on batch_size rows in version-enabled tables. Periodic commit operations can be useful or necessary if version-enabled tables have many rows affected by the savepoint deletion, which can cause substantial Oracle database resources (such as rollback segments and undo tablespaces) to be used. If you specify TRUE, the auto_commit value must also be TRUE.  |
| FALSE (the default) causes internal commit operations not to be performed during the savepoint deletion operation.   |
| Batch size for internal commit operations if <code>commit_in_batches</code> is <code>TRUE</code> ; otherwise, the parameter is ignored. If specified, must be <code>TABLE</code> or <code>PRIMARY_KEY_RANGE</code> .   |
| TABLE causes an internal commit operation to be performed after compressing each version-enabled table that needs to be compressed.  |
| PRIMARY_KEY_RANGE specifies that each table is divided into batches of different ranges of primary key values, and an internal commit operation is to be performed after compressing each batch of rows in each version-enabled table that needs to be compressed. You must previously have generated statistics on the first column of the primary key, such as by using the DBMS_STATS.GATHER_TABLE_STATS procedure on the <table_name>_LT table associated with each affected version-enabled table. See the Usage Notes for more information. The following example generates histogram statistics:  EXECUTE DBMS_STATS.GATHER_TABLE_STATS('', 'cola_marketing_budget_lt', estimate_percent=&gt;50,</table_name> |
|  |

You can delete a savepoint when it is no longer needed (for example, you will not need to go to it or roll back to it).

Deleting a savepoint is useful for the following reasons:

- You can reuse a savepoint name after it is deleted. (You cannot create a savepoint that has the same name as an existing savepoint.)
- Runtime performance for Workspace Manager operations is improved.



Less disk storage is used for Workspace Manager structures.

While this procedure is executing, the current workspace is frozen in NO\_ACCESS mode, as explained in Freezing and Unfreezing Workspaces.

To delete a savepoint, you must have the WM\_ADMIN system privilege or be the owner of the workspace or the savepoint.

This procedure cannot be executed if there are any sessions with an open database transaction, or if any user has executed a GotoDate operation or a GotoSavepoint operation specifying a savepoint in the workspace.

To specify a batch\_size value of PRIMARY\_KEY\_RANGE, you must first generate either histogram statistics (for columns of type NUMBER, INTEGER, DATE, TIMESTAMP, CHAR, or VARCHAR2) or general statistics (for columns of type NUMBER, INTEGER, DATE, OR TIMESTAMP) on the first column of the primary key. The procedure DBMS\_STATS.GATHER\_TABLE\_STATS generates general statistics. If general but not histogram statistics are available for columns of type NUMBER, INTEGER, DATE, OR TIMESTAMP, the Workspace Manager system parameter NUMBER\_OF\_COMPRESS\_BATCHES is used to compute the number of batches when batch\_size is specified as PRIMARY\_KEY\_RANGE. For more information about statistics, see *Oracle Database Performance Tuning Guide*.

An exception is raised if one or more of the following apply:

- One or more sessions are already in workspace (unless the workspace is LIVE).
- workspace does not exist.
- savepoint name does not exist.
- savepoint\_name is not a removable savepoint. (Removable savepoints are explained in Using Savepoints.)
- auto\_commit is TRUE and an open transaction exists in a parent or child workspace of any table that needs to be modified.
- The user does not have the privilege to go to the specified workspace.

# **Examples**

The following example deletes a savepoint named Savepoint1 in the NEWWORKSPACE workspace.

```
{\tt EXECUTE\ DBMS\_WM.DeleteSavepoint\ ('NEWWORKSPACE',\ 'Savepoint1');}
```

# 4.22 Disable Versioning

Deletes all support structures that were created to enable the table to support versioned rows.

#### **Syntax**

```
DBMS_WM.DisableVersioning(
table_name IN VARCHAR2,
force IN BOOLEAN DEFAULT FALSE,
ignore_last_error IN BOOLEAN DEFAULT FALSE,
isTopology IN BOOLEAN DEFAULT FALSE,
keepWMValid IN BOOLEAN DEFAULT TRUE,
undo_space IN VARCHAR2 DEFAULT NULL;
```



# **Parameters**

Table 4-22 DisableVersioning Procedure Parameters

| Parameter         | Description  |
|-------------------|--|
| table_name        | Name of the table or (if isTopology is TRUE) Oracle Spatial and Graph topology, or a comma-delimited list of names of tables related by multilevel referential integrity constraints. (Multilevel referential integrity constraints are explained in Referential Integrity Support.) Table names are not case-sensitive.                                 |
| force             | A Boolean value (TRUE or FALSE).   |
| 10100             | TRUE forces all data in workspaces other than ${\tt LIVE}$ to be discarded before versioning is disabled.  |
|                   | FALSE (the default) prevents versioning from being disabled if table_name was modified in any workspace other than LIVE and if the workspace that modified table_name still exists.  |
| ignore_last_error | A Boolean value (TRUE or FALSE).   |
|                   | TRUE ignores the last error, if any, that occurred during the previous call to the DisableVersioning procedure. Information about the last error is stored in the USER_WM_VT_ERRORS and ALL_WM_VT_ERRORS static data dictionary views, which are described in Workspace Manager Static Data Dictionary Views . See the Usage Notes for more information. |
|                   | FALSE (the default) does not ignore the last error, if any, that occurred during the previous call to the DisableVersioning procedure.   |
| isTopology        | A Boolean value (TRUE or FALSE).   |
| 1510p010gy        | TRUE indicates that the value specified for the table_name parameter is the name of an Oracle Spatial and Graph topology (not a database table name), as explained in Spatial and Graph Topology Support.  |
| keepWMValid       | FALSE (the default) indicates that the value specified for the table_name parameter is not an Oracle Spatial and Graph topology name.  |
|                   | A Boolean value (TRUE or FALSE). Applies only if valid time support (described in Workspace Manager Valid Time Support) has been enabled for the table.  |
|                   | TRUE (the default) causes the $\mathtt{WM\_VALID}$ column and all data in that column to be kept in the table after the procedure completes.   |
|                   | <code>FALSE</code> causes the <code>WM_VALID</code> column to be dropped and all data in that column deleted as a result of the procedure. Only the current row for each primary key value is kept.  |
| undo_space        | The string UNLIMITED (for no specified limit) or a number representing the maximum number of bytes for undo space available for the version-enable operation. Example: '1048576' for 1 megabyte. Any value specified overrides the value of the UNDO_SPACE Workspace Manager system parameter (described in System Parameters for Workspace Manager).    |

# **Usage Notes**

This procedure is used to reverse the effect of the EnableVersioning procedure. It deletes the Workspace Manager infrastructure (support structures) for versioning of



rows, but does not affect any user data in the LIVE workspace. The workspace hierarchy and any savepoints still exist, but all rows are the same as in the LIVE workspace. (If there are multiple versions in the LIVE workspace of a row in the table for which versioning is disabled, only the most recent version of the row is kept.)

If table\_name has valid time support (described in Workspace Manager Valid Time Support), this procedure deletes the <code>WM\_VALID</code> column and all data in that column. If deleting the <code>WM\_VALID</code> column would cause a primary key constraint violation, only the row valid at the current time is retained.

If a call to the DisableVersioning procedure fails, the table is left in an inconsistent state. If this occurs, you should try to fix the cause of the error (examine the USER\_WM\_VT\_ERRORS and ALL\_WM\_VT\_ERRORS static data dictionary views to see the SQL statement and error message), and then call the DisableVersioning procedure again with the default <code>ignore\_last\_error</code> parameter value of <code>FALSE</code>. However, if the call still fails and you cannot fix the cause of the error, and if you are sure that it is safe and appropriate to ignore this error, then you have the option to ignore the error by calling the DisableVersioning procedure with the <code>ignore\_last\_error</code> parameter value of <code>TRUE</code>. Note that you are responsible for ensuring that it is safe and appropriate to ignore the error.

Some causes for the failure of the DisableVersioning procedure include the following:

- The table contains much data in workspaces and the size of the undo tablespace required for the DisableVersioning procedure is not sufficient.
- A compilation error occurred while transferring user-defined triggers from the versionenabled table to the version-disabled table.

The DisableVersioning operation fails if the force value is FALSE and any of the following apply:

- The table is being modified by any user in any workspace other than the LIVE workspace.
- There are versioned rows of the table in any workspace other than the LIVE workspace.

Only the owner of a table or a user with the  $\mbox{WM\_ADMIN}$  system privilege can disable versioning on the table.

Tables that are version-enabled and users that own version-enabled tables cannot be deleted. You must first disable versioning on the relevant table or tables.

An exception is raised if the table is not version-enabled.

For information about Workspace Manager support for tables in an Oracle Spatial and Graph topology, see Spatial and Graph Topology Support.

### **Examples**

The following example disables the EMPLOYEE table for versioning.

```
EXECUTE DBMS WM.DisableVersioning ('employee');
```

The following example disables the EMPLOYEE table for versioning and ignores the last error that occurred during the previous call to the DisableVersioning procedure.

```
EXECUTE DBMS_WM.DisableVersioning ('employee', ignore_last_error => true);
```

The following example disables the EMPLOYEE, DEPARTMENT, and LOCATION tables (which have multilevel referential integrity constraints) for versioning.

```
{\tt EXECUTE\ DBMS\_WM.Disable Versioning('employee, department, location');}
```



# 4.23 EnableVersioning

Version-enables a table, creating the necessary structures to enable the table to support multiple versions of rows.

# **Syntax**

```
DBMS_WM.EnableVersioning(
table_name IN VARCHAR2,
hist IN VARCHAR2 DEFAULT 'NONE',
isTopology IN BOOLEAN DEFAULT FALSE,
validTime IN BOOLEAN DEFAULT FALSE,
undo_space IN VARCHAR2 DEFAULT NULL,
validTimeRange IN WM_PERIOD DEFAULT NULL);
```

**Table 4-23 EnableVersioning Procedure Parameters** 

| Parameter  | Description  |
|------------|--|
| table_name | Name of the table or (if isTopology is TRUE) Oracle Spatial and Graph topology, or a comma-delimited list of names of tables related by multilevel referential integrity constraints. (Multilevel referential integrity constraints are explained in Referential Integrity Support.) The length of a table name must not exceed 25 characters. The table must not contain any columns with names that start with WM_ or WM\$. The table name and any column names must not contain any characters that need to be quoted, such as (but not restricted to) !, ?, or *. The table name is not case-sensitive.  |
| hist       | History option, for tracking modifications to table_name. Must be one of the following values:   |
|            | NONE: The timestamps for modifications to the table are not tracked. (This is the default.) A view named <table_name>_HIST (described in xxx_HIST Views) is created to contain limited history information, but it will show only the most recent modifications to the same version of the table, and it will not contain the WM_CREATETIME and WM_RETIRETIME columns. A history of modifications to the version is not maintained; that is, subsequent changes to a row in the same version overwrite earlier changes.</table_name>   |
|            | VIEW_W_OVERWRITE: The with overwrite (W_OVERWRITE) option. A view named <table_name>_HIST (described in xxx_HIST Views) is created to contain history information, but it will show only the most recent modifications to the same version of the table. A history of modifications to the version is not maintained; that is, subsequent changes to a row in the same version overwrite earlier changes.  VIEW_WO_OVERWRITE: The without overwrite (WO_OVERWRITE) option. A view named <table_name>_HIST (described in xxx_HIST Views) is created to contain history information, and it will show all modifications to the same version of the table. A history of modifications to the version is maintained; that is, subsequent changes to a row in the</table_name></table_name> |
|            | same version do not overwrite earlier changes.   |



Table 4-23 (Cont.) EnableVersioning Procedure Parameters

| Parameter      | Description  |
|----------------|--|
| isTopology     | A Boolean value (TRUE or FALSE).   |
|                | TRUE indicates that the value specified for the table_name parameter is the name of an Oracle Spatial and Graph topology (not a database table name), as explained in Spatial and Graph Topology Support.  |
|                | FALSE (the default) indicates that the value specified for the table_name parameter is not an Oracle Spatial and Graph topology name.  |
| validTime      | A Boolean value (TRUE or FALSE).   |
| Vallatine      | TRUE causes valid time support to be included. Workspace Manager valid time support is explained in Workspace Manager Valid Time Support.  |
|                | FALSE (the default) causes valid time support not to be included.  |
| undo_space     | A string containing UNLIMITED (for no specified limit) or a number representing the maximum number of bytes for undo space available for the version-enable operation. Example: '1048576' for 1 megabyte. Any value specified overrides the value of the UNDO_SPACE Workspace Manager system parameter (described in System Parameters for Workspace Manager). |
| validTimeRange | An object of type WM_PERIOD (explained in WM_PERIOD Data Type) that specifies the initial valid time range for the WM_VALID column. If you specify a value, you must also specify the validTime parameter value as TRUE. By default, if valid time support is included, the valid time range is from the current system time and until changed.                |

The table that is being version-enabled must have a primary key defined. The primary key can be a composite (multicolumn) primary key.

Only the owner of a table or a user with the  $\mbox{WM\_ADMIN}$  system privilege can enable versioning on the table.

Tables that are version-enabled and users that own version-enabled tables cannot be deleted. You must first disable versioning on the relevant table or tables.

Tables owned by SYS cannot be version-enabled, and version-enabled tables cannot have any associated indexes or triggers owned by SYS.

A table that has a redaction policy defined on it cannot be version-enabled.

A table that has an invisible column cannot be version-enabled.

A table that has a deferrable constraint cannot be version-enabled.

A table that has a "generated by default" identity column cannot be version-enabled. However, an identity column defined as "default by default on null" is allowed.

If the table has an identity column, the "by default on null" and "by default" options have the same behavior: whenever the value for the column in an INSERT statement evaluates to null, the sequence will be accessed to get the next value. (To change this behavior, use the UseDefraultValuesForNulls procedure.)



An exception is raised if one or more of the following apply:

- table name is already version-enabled.
- table\_name contains a list of tables and any of the tables has a referential integrity constraint with a table that is not in the list.
- table name contains any columns whose names start with WM\_ or WM\$.
- table\_name or the name of any related object of the table (including columns, indexes, and triggers) contains any quoted identifiers.

If the table is version-enabled with the VIEW\_WO\_OVERWRITE *hist* option specified, this option can later be disabled and re-enabled by calling the SetWoOverwriteOFF and SetWoOverwriteON procedures.

The history option enables you to log and audit modifications.

The history option affects the behavior of the GotoDate procedure. See the Usage Notes for that procedure.

If you expect to purge a subset of your historical data periodically, such as removing historical data older than one year, plan to create a savepoint at each expected deletion point on the day it occurs. For example, if you plan to purge 2005 historical data when it is a year old, you need to create a savepoint on January 1, 2006. Then, on January 1, 2007 you can call the CompressWorkspace procedure, specifying the workspace name and the January 1, 2006 savepoint, to delete all history that occurred before 2006

For information about Workspace Manager support for tables in an Oracle Spatial and Graph topology, see Spatial and Graph Topology Support.

Current notes and restrictions include the following:

- If you have referential integrity constraints on version-enabled tables, note the considerations and restrictions in Referential Integrity Support.
- If you have triggers defined on version-enabled tables, note the considerations and restrictions in Triggers on Version-Enabled Tables.
- Constraints and privileges defined on the table are carried over to the versionenabled table.
- DDL operations on version-enabled tables are subject to the procedures and restrictions described in DDL Operations Related to Version-Enabled Tables.
- Index-organized tables cannot be version-enabled.
- Object tables cannot be version-enabled.
- A table with one or more columns of LONG data type cannot be version-enabled.
- A table with one or more nested table columns cannot be version-enabled unless the ALLOW\_NESTED\_TABLE\_COLUMNS Workspace Manager system parameter is set to ON
- A table that has a redaction policy defined on it cannot be version-enabled.

#### **Examples**

The following example enables versioning on the EMPLOYEE table.

EXECUTE DBMS\_WM.EnableVersioning('employee');



The following example enables versioning on the EMPLOYEE, DEPARTMENT, and LOCATION tables, which have multilevel referential integrity constraints.

```
EXECUTE DBMS_WM.EnableVersioning('employee, department, location');
```

# 4.24 Export

Exports data from a version-enabled table (all rows, or as limited by any combination of several parameters) to a staging table.

### **Syntax**

#### **Parameters**

**Table 4-24 Export Procedure Parameters** 

| Parameter     | Description   |
|---------------|---|
| table_name    | Name of the table containing the data to be exported. The name is not case-sensitive.   |
| staging_table | Name of the table to hold the exported data. Must not exceed 25 characters. The name is not case-sensitive. If the table does not exist, a new table with this name is created, with a structure suitable for Workspace Manager export and import operations. (See the Usage Notes for more information about the staging table.) |
| workspace     | Name of the workspace from which to export the data. The name is case-sensitive.  |
| where_clause  | The WHERE clause (excluding the WHERE keyword) identifying the rows to be exported. Example: 'department_id = 20'   |
|               | Only primary key columns can be specified in the WHERE clause, except in a subquery. The subquery can refer to columns that are not primary keys, but it cannot refer to a version-enabled table.  If the where_clause parameter is not specified, all rows in table_name are exported.   |
| export_scope  | The scope (amount of data) for the export operation.  DBMS_WM.EXPORT_ALL_DATA exports all relevant data in workspace.  DBMS_WM.EXPORT_MODIFIED_DATA_ONLY (the default) exports  |
|               | only relevant data that was inserted, updated, or deleted in workspace.   |



Table 4-24 (Cont.) Export Procedure Parameters

| Parameter               | Description   |
|-------------------------|---|
| after_savepoint_name    | Name of a savepoint: only data inserted, updated, or deleted after this savepoint is exported.  |
|                         | If you do not specify after_savepoint_name or   |
|                         | as_of_savepoint_name, savepoints are ignored in determining the data to be exported.  |
|                         | See the Usage Notes for guidelines relating to the savepoint-<br>related and instant-related parameters.  |
| as_of_savepoint_name    | Name of a savepoint: only data in the workspace at the time the savepoint was created is exported.  |
|                         | <pre>If you do not specify after_savepoint_name or</pre>  |
|                         | <pre>as_of_savepoint_name, savepoints are ignored in determining the data to be exported.</pre>   |
|                         | See the Usage Notes for guidelines relating to the savepoint-<br>related and instant-related parameters.  |
| after_instant           | Date/time specification: only data inserted, updated, or deleted after this time is exported.   |
|                         | If you do not specify after_instant or as_of_instant, time is ignored in determining the data to be exported.   |
|                         | See the Usage Notes for guidelines relating to the savepoint-<br>related and instant-related parameters.  |
| as_of_instant           | Date/time specification: only data that was in the workspace at this time is exported.  |
|                         | If you do not specify after_instant or as_of_instant, time is ignored in determining the data to be exported.   |
|                         | See the Usage Notes for guidelines relating to the savepoint-<br>related and instant-related parameters.  |
| versioned db            | A Boolean value (TRUE or FALSE).  |
| verbronea_ab            | TRUE (the default) creates a staging table that contains versioning information.  |
|                         | FALSE creates a staging table that contains only user-defined columns and user-visible data.  |
| overwrite existing data | A Boolean value (TRUE or FALSE).  |
| overwrite_existing_uata | TRUE overwrites existing data in the staging table with the data that is exported.  |
|                         | FALSE (the default) preserves all existing data in the staging table, and raises an exception if the exported data conflicts with the existing data.  |
| auto commit             | A Boolean value (TRUE or FALSE).  |
| auco_commite            | TRUE (the default) causes the operation to be executed as an  |
|                         | autonomous database transaction that will be committed when it finishes.  |
|                         | FALSE causes the operation to be executed as part of the caller's open database transaction (if one exists). If there is no open database transaction, the operation is executed in a new database transaction. In either case, the caller is responsible for committing the transaction. For more information, see Autocommitting of Workspace Manager Operations. |



All data that satisfies the where\_clause in the version-enabled table table\_name, the export\_scope parameter, and any parameters relating to a time or a savepoint in workspace is exported to the staging table (staging table parameter).

Each row of data to be exported is considered to be one of the following: inserted, updated, or deleted in workspace (that is, *modified data*); or data that was not modified in workspace but can be seen in it (that is, *ancestor data*). If data is exported from the LIVE workspace, it is all modified data. If a workspace is created and no data has yet been versioned in it, and the Export procedure is called, all the data is ancestor data.

The first time you export data from a version-enabled table, the staging table should not exist; that is, do not try to create a staging table, but let the procedure create one for you using the name specified for the <code>staging\_table</code> parameter. The staging table will contain all columns in the original table (<code>table\_name</code> parameter), plus some columns for use by Workspace Manager.

After the staging table is created, you can use it for subsequent export operations from the original table, as long as you have not done any of the following DDL operations on the original table: altered any column names or data types, or modified or deleted the primary key constraint. If you have made any of these alterations to the original table, drop the staging table before you call the Export procedure, so that Workspace Manager can create a new staging table. (If you want to overwrite data in an existing staging table, you must also specify overwrite existing data as TRUE.)

The staging table must be in the current user's schema; or if it is in another schema, the current user must have the CREATE ANY TABLE and INSERT ANY TABLE privileges.

It is recommended that you specify no more than one of the following savepoint-related and instant-related parameters: after\_savepoint\_name, as\_of\_savepoint\_name, after\_instant, as\_of\_instant. If you specify after\_savepoint\_name and after\_instant, the interaction of the two parameters can have complex results. You cannot specify the following parameter combinations: after\_savepoint\_name and as\_of\_savepoint\_name, after\_instant and as of instant, or as of savepoint name and as of instant.

If <code>versioned\_db</code> is <code>TRUE</code>, the staging table has three metadata columns in addition to all user-defined columns. The three added metadata columns are WM\$DELETEDROW, and two invisible columns (WM\$FLAG and WM\$WORKSPACE) that are used internally. You can use the WM\$DELETEDROW column to determine if the row was in a deleted form in the source workspace.

An exception is raised if one or more of the following apply:

- A specified table, workspace, or savepoint does not exist.
- table name contains a nested table column.
- table\_name contains a column named WM\_VALID of type WM\_PERIOD. (That is, this
  procedure is not supported for tables with valid time support, which is explained in
  Workspace Manager Valid Time Support.)
- staging table exists but is not in a valid format for the export operation.
- staging\_table is not in the current user's schema and the current user does not have the CREATE TABLE and INSERT TABLE privileges.



- The user does not have the ACCESS\_WORKSPACE privilege for workspace or the ACCESS ANY WORKSPACE privilege.
- overwrite\_existing\_data is FALSE and data that needs to be exported already exists in staging table.
- auto\_commit is TRUE and an open transaction exists in a parent or child workspace of any table that needs to be modified.

See also Import and Export Considerations.

### **Examples**

The following example exports all data from the <code>COLA\_MARKETING\_BUDGET</code> table in workspace <code>B\_Focus\_2</code> into the staging table <code>COLA\_MARKETING\_BUDGET\_STG</code>. (The <code>EXECUTE</code> statement is actually on a single line.)

```
EXECUTE DBMS_WM.Export(table_name => 'COLA_MARKETING_BUDGET', staging_table =>
'COLA_MARKETING_BUDGET_STG', workspace => 'B_focus_2');
```

# 4.25 Export\_Schemas

Creates a dump file containing everything related to Workspace Manager. Uses the Oracle Data Pump Export utility.

### **Syntax**

#### **Parameters**

Table 4-25 Export\_Schemas Procedure Parameters

| Parameter         | Description   |
|-------------------|---|
| job_name          | Name of the Data Pump job to be used for the export operation.  |
| alt_schema        | Name of the database schema to be used for temporary storage of Workspace Manager metadata. The default is <code>WMSYS_N</code> . This schema must not already exist when the procedure is called, and it is automatically dropped when the procedure completes successfully.   |
| ignore last error | A Boolean value (TRUE or FALSE).  |
|                   | TRUE ignores the last error, if any, that occurred during the previous call to the Export_Schemas procedure. Information about the last error is stored in the DBA_WM_VT_ERRORS static data dictionary view, which is described in Workspace Manager Static Data Dictionary Views . See the Usage Notes for more information. |
|                   | FALSE (the default) does not ignore the last error, if any, that occurred during the previous call to the Export_Schemas procedure.   |



This procedure creates a dump file that contains all of the schemas that contain a version-enabled table or a parent table in a referential integrity constraint of a version-enabled table, as well as any internal Workspace Manager metadata. For any included schema, all objects and data within the schema are included in the dump file, not just the objects related to Workspace Manager. All other schemas are excluded.

This procedure makes use of an already existing Data Pump Export job. When you create this job using the <code>DBMS\_DATAPUMP.OPEN</code> procedure, the <code>operation</code> parameter must be set to <code>EXPORT</code> and the <code>mode</code> parameter must be set to <code>SCHEMA</code>. The dump file(s) and log file should also be specified before you call <code>DBMS\_WM.Export\_Schemas</code>. No procedures that modify or limit what gets exported (such as <code>DBMS\_DATAPUMP.METADATA\_FILTER</code>) should be executed on this job. The Data Pump job should not be created while using <code>SYSDBA</code> privileges.

Because the WMSYS schema cannot be exported by the Oracle Data Pump Export utility, a temporary schema is required to hold some of the required data. This schema, specified by the  $alt\_schema$  parameter, cannot exist before you call this procedure. Because this schema will be included within the generated dump file, it should be a schema that does *not* exist on the target database.

For information about using the Data Pump Utility, see Oracle Database Utilities.

If a call to the Export\_Schemas procedure fails, you should try to fix the cause of the error. Examine the DBA\_WM\_VT\_ERRORS static data dictionary view where the STATE column is equal to EXPORT to see the SQL statement and error message. Fix the cause of the error, and then call the Export\_Schemas procedure again with the default <code>ignore\_last\_error</code> parameter value of <code>FALSE</code>. However, if the call still fails and you cannot fix the cause of the error, and if you are sure that it is safe and appropriate to ignore this error, then you can ignore the error by calling the Export\_Schemas procedure with the <code>ignore\_last\_error</code> parameter value of <code>TRUE</code>. Note that you are responsible for ensuring that it is safe and appropriate to ignore the error.

If the Export\_Schemas procedure fails and if you must execute the procedure again, and if a row for this procedure exists in the DBA\_WM\_VT\_ERRORS static data dictionary view, the procedure will continue to use the original Data Pump job that was specified (you do not need to create a new job). However, if the SQL statements being executed attempt to use the original job but that job no longer exists, you must set the <code>ignore\_last\_error</code> parameter to <code>TRUE</code> and execute the Export\_Schemas procedure; and after that succeeds, execute the Export Schemas procedure again.

Before exporting a version-enabled topology using either a full database export or the DBMS\_WM.Export\_Schemas procedure, you must do the following:

- 1. Connect to the database as the owner of the topology.
- Execute the SDO\_TOPO.PREPARE\_FOR\_EXPORT procedure, to create the topology export information table, with a name in the format <topology-name>\_EXP\$. This table contains the same columns as the USER\_SDO\_TOPO\_INFO and ALL\_SDO\_TOPO\_INFO views.

An exception is raised if one or more of the following apply:

- job name does not exist.
- alt schema already exists.
- The executing user does not have the DATAPUMP\_EXP\_FULL\_DATABASE role.



Errors exist in the WMSYS schema or in any required user schemas.

See also Import and Export Considerations.

### **Examples**

The following example exports the Workspace Manager metadata using the Oracle Data Pump job named <code>EXPORT\_OWM\_SCHEMAS</code>. It assumes that the <code>DUMP\_DIR</code> directory has already been created.

```
DECLARE
   job_name varchar2(128) := 'EXPORT_OWM_SCHEMAS';
   dpj number;

BEGIN
   dpj := dbms_datapump.open('EXPORT', 'SCHEMA', null, job_name, 'COMPATIBLE');
   dbms_datapump.add_file(dpj, 'owm_schema.dmp', 'DUMP_DIR');
   dbms_datapump.add_file(dpj, 'owm_schema_export.log', 'DUMP_DIR',
   filetype=>dbms_datapump.KU$_FILE_TYPE_LOG_FILE);
   dbms_wm.export_schemas(job_name);
   dbms_datapump.detach(dpj);

exception when others then
   dbms_datapump.detach(dpj);
   raise;

END;
//
```

The following example exports the Workspace Manager metadata to the Oracle Cloud Infrastructure Object Storage using the <code>dbms\_datapump</code> API job. The example assumes that the Object Storage bucket and the credentials to access the object store are already created. Also, ensure that Oracle Workspace Manager is enabled on your Autonomous Database instance. See <a href="Enable Oracle Workspace Manager">Enable Oracle Workspace Manager</a> on Autonomous Database for more information.



Oracle Workspace Manager is enabled on Autonomous Database Serverless only in selected cloud regions. The following table lists the cloud regions that support Oracle Workspace Manager:

Table 4-26 Supported Cloud Regions for Oracle Workspace Manager

| Region Identifier |
|-------------------|
| ap-singapore-1    |
| eu-marseille-1    |
| me-abudhabi-1     |
| eu-milan-1        |
| eu-stockholm-1    |
| af-johannesburg-1 |
| eu-paris-1        |
|                   |



```
DECLARE
 hdl NUMBER; -- Datapump handle dumpFile VARCHAR2(1024) := 'https://objectstorage.<region>.oraclecloud.com/n/
<namespace-string>/b/<bucket_name>/o/';
 BEGIN
  dumpFile := dumpFile||jobName;
  dbms output.put line( jobName);
  hdl := dbms_datapump.open('EXPORT', 'SCHEMA', job_name=>jobName);
  dbms output.put line(' LOCAL ' || jobName);
  dbms datapump.add file(hdl, dumpFile, credName, '30MB', dumpType, 1);
  dbms datapump.add_file(hdl, logfile, logdir, null, logType);
  dbms wm.export schemas('ADMIN.' || jobName, 'WMSYS N');
EXCEPTION
 WHEN OTHERS THEN
   dbms output.put line(SQLERRM);
   dbms_output.put_line( dbms_utility.format_error_backtrace );
END;
```

# 4.26 FindRICSet

Finds tables that need to be version-enabled along with a specified table, due to referential integrity constraint relationships.

#### **Syntax**

#### **Parameters**

Table 4-27 FindRICSet Procedure Parameters

| Parameter    | Description  |
|--------------|--|
| table_name   | Name of the table for which to find all other tables that will need to be version-<br>enabled along with it, because of referential integrity constraint relationships.<br>The name is not case-sensitive. |
| result_table | Name of the table to hold the results. The name is not case-sensitive.   |
|              | This table must have two columns, TABLE_OWNER and TABLE_NAME, both of type VARCHAR2. If the table does not exist, a new table with this name and the required columns is created.                          |

#### **Usage Notes**

Workspace Manager has several considerations relating to referential integrity constraints, as explained in Referential Integrity Support. Sometimes, before you can version-enable a table, you must version-enable other tables that are in referential integrity constraints affecting the table. The FindRICSet procedure enables you to find all these other tables.



To display the results, use the SET SERVEROUTPUT ON statement before calling this procedure.

If the result table is not in the current user's schema, the following requirements apply:

- If the result table does not exist, the current user must have the CREATE ANY TABLE privilege.
- If the result table already exists, the current user must have the required privileges to insert into the table.

An exception is raised if one or more of the following apply:

- table name does not exist.
- result table exists but is not in a valid format.
- result\_table exists and the current user does not have the required privileges to insert into the table.
- result\_table does not exist, is specified for a schema other than the current user's schema, and the current user does not have the CREATE ANY TABLE privilege.

# **Examples**

The following example creates two tables, EMPLOYEES and DEPARTMENTS, where DEPARTMENTS.MANAGER\_ID has a foreign key relationship referencing EMPLOYEES.EMPLOYEE\_ID. The example then finds all tables that would need to be version-enabled if EMPLOYEES and DEPARTMENTS were version-enabled.

The results show that if you want to version-enable the EMPLOYEES table, you must version-enable both the EMPLOYEES and DEPARTMENTS tables; but if you want to version-enable the DEPARTMENTS table, you do not need to version-enable any other tables.

```
create table employees (employee id number primary key, employee name
varchar2(30));
create table departments (dept id number primary key, manager id number
references employees (employee id));
-- Check RICs; result table does not already exist.
EXECUTE DBMS WM.FindRICSet('EMPLOYEES', 'EMPLOYEES RESULTS');
SELECT * FROM employees results;
TABLE OWNER
                          TABLE NAME
WM DEVELOPER
              EMPLOYEES
WM DEVELOPER
                         DEPARTMENTS
EXECUTE DBMS WM.FindRICSet('DEPARTMENTS', 'DEPARTMENTS RESULTS');
SELECT * FROM departments results;
TABLE OWNER
                          TABLE NAME
______
WM DEVELOPER
                          DEPARTMENTS
```

# 4.27 FreezeWorkspace

Restricts access to a workspace and the ability of users to make changes in the workspace.



# **Syntax**

## **Parameters**

**Table 4-28 FreezeWorkspace Procedure Parameters** 

| Parameter        | Description   |
|------------------|---|
| workspace        | Name of the workspace. The name is case-sensitive.  |
| session duration | A Boolean value (TRUE or FALSE).  |
|                  | TRUE causes the workspace to be unfrozen when the session that called the FreezeWorkspace procedure disconnects from the database. This value is valid for all freeze modes.  |
|                  | FALSE causes the workspace not to be unfrozen when the session that called the FreezeWorkspace procedure disconnects from the database.   |
| freezemode       | Mode for the frozen workspace. Must be one of the following values:   |
|                  | ${\tt NO\_ACCESS:}$ No sessions are allowed in the workspace. (This is the default.)  |
|                  | READ_ONLY: Sessions are allowed in the workspace, but no write operations (insert, update, delete) are allowed.   |
|                  | 1WRITER: Sessions are allowed in the workspace, but only one user (see the freezewriter parameter) is allowed to perform write operations (insert, update, delete).   |
|                  | 1WRITER_SESSION: Sessions are allowed in the workspace, but only the database session (as opposed to the database user) that called the FreezeWorkspace procedure is allowed to perform write operations (insert, update, delete). The workspace is unfrozen after the session that called the FreezeWorkspace procedure disconnects from the database.  WM_ONLY: Only Workspace Manager operations are permitted. No sessions can directly modify data values; however, child workspaces can be merged into the workspace, and savepoints can be created in the workspace. |
| freezewriter     | The user that is allowed to make changes in the workspace. Can be specified only if $freezemode$ is $freezemode$ . The default is $freezemode$ user).   |



Table 4-28 (Cont.) FreezeWorkspace Procedure Parameters

| Parameter | Description  |
|-----------|--|
| force     | A Boolean value (TRUE or FALSE).   |
|           | TRUE forces the workspace to be frozen even if it is already frozen. For example, this value enables you to freeze the workspace with a different freezemode parameter value without having first to call the UnfreezeWorkspace procedure. |
|           | FALSE (the default) prevents the workspace from being frozen if it is already frozen.  |

If you specify the procedure syntax that does not include the <code>session\_duration</code> parameter, it is equivalent to specifying <code>FALSE</code> for that parameter: that is, the workspace is not unfrozen when the session that called the <code>FreezeWorkspace</code> procedure disconnects from the database.

The operation fails if one or more of the following apply:

- workspace is already frozen (unless force is TRUE).
- Any sessions are in workspace and freezemode is NO\_ACCESS (specified or defaulted).
- session duration is FALSE and freezemode is 1WRITER SESSION.

If freezemode is READ\_ONLY or 1WRITER, the workspace cannot be frozen if there is an active database transaction.

You can freeze a workspace only if one or more of the following apply:

- You are the owner of the specified workspace.
- You have the WM\_ADMIN system privilege, the FREEZE\_ANY\_WORKSPACE privilege, or the FREEZE WORKSPACE privilege for the specified workspace.

The LIVE workspace can be frozen only if freezemode is READ ONLY or 1WRITER.

To reverse the effect of FreezeWorkspace, use the UnfreezeWorkspace procedure.

#### **Examples**

The following example freezes the NEWWORKSPACE workspace.

EXECUTE DBMS WM.FreezeWorkspace ('NEWWORKSPACE');

# 4.28 GetBulkLoadVersion

Returns a version number that can be specified in the call to the BeginBulkLoading procedure and in the SQL\*Loader control file.





Effective with Oracle Database Release 12.1, this function is not necessary, and it always returns a null value.

#### **Format**

#### **Parameters**

Table 4-29 GetBulkLoadVersion Function Parameters

| Parameter     | Description  |
|---------------|--|
| workspace     | Name of the workspace for which to return the bulk load version. The name is case-sensitive.   |
| savepoint_var | The version in the workspace in which data will be bulk loaded. Must be one of the following: LATEST or ROOT_VERSION.  |
|               | LATEST (the default) is the current version in the workspace.  |
|               | ROOT_VERSION is into the root version (version number 0, which is in the LIVE workspace). The root version is the ancestor of all other versions, so data in the root version is visible from all other workspaces (unless non-LIVE workspaces have updated the data). You can specify ROOT_VERSION only if workspace is LIVE. |

#### **Usage**

Effective with Oracle Database Release 12.1, this function is not necessary and it always returns a null value. The BeginBulkLoading procedure automatically determines the bulk load version based on the workspace name and the optional savepoint name. (However, the bulk loading process in effect for previous releases is still supported.)

Before you can begin bulk loading data into a version-enabled table, you must call the BeginBulkLoading procedure. You must end the bulk loading session by calling either the CommitBulkLoading procedure (to commit changes made when the data was loaded) or the RollbackBulkLoading procedure (to roll back changes made when the data was loaded). For more information about bulk loading with Workspace Manager, see Bulk Loading into Version-Enabled Tables.

An exception is raised if one or more of the following apply:

- workspace does not exist.
- savepoint var is not a valid value.
- savepoint var is ROOT VERSION but workspace is not LIVE.

#### **Examples**

The following example gets a bulk load version number for the w1 workspace, and starts the bulk load operation into the EMP table in that workspace.



```
DECLARE
  version INTEGER;
BEGIN
  SELECT DBMS_WM.GetBulkLoadVersion ('W1') INTO version FROM DUAL;
  DBMS_WM.BeginBulkLoading ('EMP', 'W1', version);
END;
//
```

# 4.29 GetConflictWorkspace

Returns the name of the workspace on which the session has performed the SetConflictWorkspace procedure.

#### **Format**

DBMS WM.GetConflictWorkspace() RETURN VARCHAR2;

#### **Parameters**

None.

#### **Usage Notes**

If the SetConflictWorkspace procedure has not been executed, the name of the current workspace is returned.

### **Examples**

The following example displays the name of the workspace on which the session has performed the SetConflictWorkspace procedure.

```
SELECT DBMS_WM.GetConflictWorkspace FROM DUAL;

GETCONFLICTWORKSPACE

B focus 2
```

# 4.30 GetDiffVersions

Returns the names of the (workspace, savepoint) pairs on which the session has performed the SetDiffVersions operation.

# **Format**

DBMS WM.GetDiffVersions() RETURN VARCHAR2;

#### **Parameters**

None.

# **Usage Notes**

The returned string is in the format '(WS1, SP1), (WS2, SP2)'. This format, including the parentheses, is intended to help you if you later want to use parts of the returned string in a call to the SetDiffVersions procedure.



### **Examples**

The following example displays the names of the (workspace, savepoint) pairs on which the session has performed the SetDiffVersions operation.

# 4.31 GetLockMode

Returns the locking mode for the current session, which determines whether or not access is enabled to versioned rows and corresponding rows in the previous version.

#### **Format**

```
DBMS WM.GetLockMode() RETURN VARCHAR2;
```

#### **Parameters**

None.

#### **Usage Notes**

This function returns E, S, C, or NULL.

- For explanations of  $\mathbb{E}$  (exclusive),  $\mathbb{S}$  (shared), and  $\mathbb{C}$  (carry-forward), see the description of the lockmode parameter of the SetLockingON procedure.
- NULL indicates that locking is not in effect. (Calling the SetLockingOFF procedure results in this setting.)

For an explanation of Workspace Manager locking, see Lock Management with Workspace Manager. See also the descriptions of the SetLockingON and SetLockingOFF procedures.

## **Examples**

The following example displays the locking mode in effect for the session.

# 4.32 GetMultiWorkspaces

Returns the names of workspaces visible in the multiworkspace views for version-enabled tables.

#### **Format**

DBMS\_WM.GetMultiWorkspaces() RETURN VARCHAR2;



#### **Parameters**

None.

#### **Usage Notes**

This procedure returns the names of workspaces visible in the multiworkspace views, which are described in xxx MW Views.

If no workspaces are visible in the multiworkspace views, NULL is returned. If more than one workspace name is returned, names are separated by a comma (for example: workspace1, workspace2, workspace3).

To make a workspace visible in the multiworkspace views, use the SetMultiWorkspaces procedure.

### **Examples**

The following example displays the names of workspaces visible in the multiworkspace views.

SELECT DBMS WM.GetMultiWorkspaces FROM DUAL;

# 4.33 GetOpContext

Returns the context of the current operation for the current session.

#### **Format**

DBMS WM.GetOpContext() RETURN VARCHAR2;

#### **Parameters**

None.

### **Usage Notes**

This function returns one of the following values:

- DML: The current operation is driven by data manipulation language (DML) initiated by the user.
- IMPORT: The current operation was initiated by a Import procedure call.
- MERGE\_REMOVE: The current operation was initiated by a MergeWorkspace
  procedure call with the remove\_workspace parameter set to TRUE or a MergeTable
  procedure call with the remove\_data parameter set to TRUE.
- MERGE\_NOREMOVE: The current operation was initiated by a MergeWorkspace
  procedure call with the remove\_workspace parameter set to FALSE or a MergeTable
  procedure call with the remove data parameter set to FALSE.
- WORKSPACE\_COPY: The current operation was initiated by a CopyWorkspace procedure call.

The returned value can be used in user-defined triggers to take appropriate action based on the current operation.



## **Examples**

The following example displays the context of the current operation.

```
SELECT DBMS_WM.GetOpContext FROM DUAL;

GETOPCONTEXT

DML
```

# 4.34 GetOriginalDDL

Returns the original DDL of the version-enabled table as it existed before the call to the EnableVersioning procedure.

#### **Format**

#### **Parameters**

Table 4-30 GetOriginalDDL Procedure Parameters

| Parameter | Description  |
|-----------|--|
| table_id  | Name of the table for which to return the original DDL for creating the table. The name is not case-sensitive.   |
| ddl_stmts | The original DDL statements for creating the table and any indexes, triggers, and grants on the table.   |
|           | The type KU\$DLLS is defined as TABLE OF KU\$_DDL. The type KU\$DDL is defined as (DDLTEXT CLOB, PARSEDITEMS KU\$_PARSED_ITEMS). The type KU\$_PARSED_ITEMS is defined as TABLE OF KU\$_PARSED_ITEM. The type KU\$_PARSED_ITEM is defined as (ITEM VARCHAR2(30), VALUE VARCHAR2(4000), OBJECT_ROW NUMBER). |
| ddl_clob  | (Same information as for ddl_stmts, but using the type CLOB.)  |

# **Usage**

When the EnableVersioning procedure is called, DDL statements are executed on the table that modify its structure and that of related objects. (Some of these changes are outlined in Infrastructure for Version-Enabling of Tables.) The GetOriginalDDL procedure returns a series of DDL statements (CREATE TABLE, CREATE INDEX, CREATE TRIGGER, GRANT, and so on) that represent the table as if it was not a version-enabled table. These statements can then be used to create the table in a non-versioned form in another schema or in another database. This new table can then be version-enabled or used in its non-versioned form.



An exception is raised if either of the following applies:

- table\_id does not exist.
- You do not have access to table\_id.

# **Examples**

The following example returns the original DDL statements for the COLA MARKETING BUDGET table into a variable of type KU\$ DLLS.

# 4.35 GetPhysicalTableName

Returns the name (<table\_name>\_LT form) of the physical table for a version-enabled table.

#### **Format**

```
DBMS_WM.GetPhysicalTableName(
  table_owner IN VARCHAR2,
  table name IN VARCHAR2) RETURN VARCHAR2;
```

#### **Parameters**

Table 4-31 GetPhysicalTableName Function Parameters

| Parameter   | Description  |
|-------------|--|
| table_owner | Name of the schema that owns table_name.   |
| table_name  | Name of the version-enabled table for which to return the name of its associated physical table. |

### **Usage**

If table\_name is a version-enabled table, this function returns the name of the table, whose name is in the form <table\_name>\_LT, that was created by Workspace Manager when the EnableVersioning procedure was called. For information about these <table\_name>\_LT tables, see Infrastructure for Version-Enabling of Tables.

If table\_name is a not a version-enabled table, this function returns table\_name. Thus, you can also use this function to check whether or not a table is version-enabled (that is, by checking whether a name in the form <table\_name>\_LT or the original table name is returned).

If the user executing the function does not have access to the table or the table does not exist, the function returns a null value.



### **Examples**

The following example displays the physical table name associated with the COLA MARKETING BUDGET table after that table is version-enabled.

# 4.36 GetPrivs

Returns a comma-delimited list of all privileges that the current user has for the specified workspace.

#### **Format**

```
DBMS_WM.GetPrivs(
   workspace IN VARCHAR2) RETURN VARCHAR2;
```

#### **Parameters**

#### **Table 4-32 GetPrivs Function Parameters**

| Parameter | Description   |
|-----------|---|
| workspace | Name of the workspace for which to return the list of privileges. The name is case-sensitive. |

# Usage

For information about Workspace Manager privileges, see Privilege Management with Workspace Manager.

### **Examples**

The following example displays the privileges that the current user has for the  $B_{focus_2}$  workspace.

# 4.37 GetSessionInfo

Retrieves information about the current workspace and session context.

#### **Format**

```
DBMS_WM.GetSessionInfo(
   workspace   OUT VARCHAR2,
```



```
context          OUT VARCHAR2,
context type    OUT VARCHAR2);
```

#### **Parameters**

Table 4-33 GetSessionInfo Procedure Parameters

| Parameter    | Description  |
|--------------|--|
| workspace    | Name of the workspace that the current session is in.  |
| context      | The context of the current session in the workspace, expressed as one of the following: LATEST, a savepoint name, or an instant (point in time) in 'DD-MON-YYYY HH24:MI:SS' date format. (See the Usage Notes for details.)  |
| context_type | The type of context for the current session in the workspace.  Specifically, one of the following values: LATEST (if context is LATEST),  SAVEPOINT (if context is a savepoint name), or INSTANT (if context is an instant). |

## **Usage Notes**

This procedure is useful if you need to know where a session is (workspace and context) -- for example, after you have performed a combination of GotoWorkspace, GotoSavepoint, and GotoDate operations.

After the procedure successfully executes, the context parameter contains one of the following values:

- LATEST: The session is currently on the LATEST logical savepoint (explained in Using Savepoints), and it can see changes as they are made in the workspace.
   The context is automatically set to LATEST when the session enters the workspace (using the GotoWorkspace procedure).
- A savepoint name: The session is currently on a savepoint in the workspace. The
  session cannot see changes as they are made in the latest version of the
  workspace, but instead sees a static view of the data as of the savepoint creation
  time. The session context is set to the savepoint name after a call to the
  GotoSavepoint procedure.
- An instant (a point in time): The session is currently on a specific point in time. The
  session cannot see changes as they are made in the latest version of the
  workspace, but instead sees a static view of the data as of the specific time. The
  session context is set to an instant after a call to the GotoDate procedure.

For detailed information about the session context, see Session Context Information for Workspace Manager.

## **Examples**

The following example retrieves and displays information about the current workspace and context in the session.

```
DECLARE
   current_workspace VARCHAR2(128);
   current_context VARCHAR2(128);
   current_context_type VARCHAR2(128);
BEGIN
```



# 4.38 GetSystemParameter

Returns the value of a Workspace Manager system parameter.

### **Syntax**

```
DBMS_WM.GetSytstemParameter(
   name     IN VARCHAR2)     RETURN VARCHAR2;
```

#### **Parameters**

Table 4-34 GetSystemParameter Procedure Parameters

| Parameter | Description   |
|-----------|---|
| name      | Name of the Workspace Manager system parameter for which to set the value. The name must be one of the following: ALLOW CAPTURE EVENTS, |
|           | ALLOW_MULTI_PARENT_WORKSPACES, ALLOW_NESTED_TABLE_COLUMNS, CR WORKSPACE MODE, FIRE TRIGGERS FOR NONDML EVENTS.                          |
|           | NONCR_WORKSPACE_MODE.   |

#### **Usage Notes**

For information about Workspace Manager system parameters, see System Parameters for Workspace Manager.

An exception is raised if the name value is not valid.

# **Examples**

The following checks if multiparent workspaces (described in Multiparent Workspaces) are allowed.

```
SELECT DBMS_WM.GetSystemParameter ('ALLOW_MULTI_PARENT_WORKSPACES') FROM DUAL;

DBMS_WM.GETSYSTEMPARAMETER('ALLOW_MULTI_PARENT_WORKSPACES')

ON
```

# 4.39 GetValidFrom

Returns the ValidFrom attribute of the current session valid time. (Valid time support is described in Workspace Manager Valid Time Support.)

#### **Format**

DBMS WM.GetValidFrom() RETURN TIMESTAMP WITH TIME ZONE;

#### **Parameters**

None.

#### **Usage Notes**

To set the session valid time period, use the SetValidTime procedure.

To get the ValidTill attribute of the current session valid time, use the GetValidTill function.

### **Examples**

The following example displays the ValidFrom attribute of the current session valid time.

# 4.40 GetValidTill

Returns the ValidTill attribute of the current session valid time. (Valid time support is described in Workspace Manager Valid Time Support.)

#### **Format**

 ${\tt DBMS\_WM.GetValidTill()} \ \ {\tt RETURN} \ \ {\tt TIMESTAMP} \ \ {\tt WITH} \ \ {\tt TIME} \ \ {\tt ZONE};$ 

#### **Parameters**

None.

#### **Usage Notes**

To set the session valid time period, use the SetValidTime procedure.

To get the ValidFrom attribute of the current session valid time, use the GetValidFrom function.

#### **Examples**

The following example displays the ValidTill attribute of the current session valid time.



# 4.41 GetVersion

Returns the current version of Workspace Manager.

#### **Format**

DBMS\_WM.GetVersion() RETURN VARCHAR2;

#### **Parameters**

None.

#### **Usage Notes**

The value returned is the same as that in the WM\_INSTALLATION view for the VALUE column where the NAME column value is <code>OMW VERSION</code>.

### **Examples**

The following example displays the Workspace Manager version number.

```
SELECT DBMS_WM.GetVersion FROM DUAL;

GETOPCONTEXT

12.2.0.1.0
```

# 4.42 GetWMMetadataSpace

Returns the number of bytes currently used to store the Workspace Manager metadata.

#### **Format**

DBMS WM.GetWMMetadataSpace() RETURN NUMBER;

#### **Parameters**

None.

#### **Usage Notes**

The Workspace Manager metadata (views, internal tables, and other objects) is by default stored in the default tablespace of the WMSYS user. You cannot directly control the size of the Workspace Manager metadata, but you can control its placement by using the Move\_Proc procedure to move the metadata to a different tablespace. You can use the GetWMMetadataSpace function to determine the approximate minimum space that you will need to have available in the tablespace into which you are considering moving the Workspace Manager metadata.

# **Examples**

The following example displays the number of bytes currently used to store the Workspace Manager metadata.

```
SELECT DBMS_WM.GetWMMetadataSpace FROM DUAL;
GETWMMETADATASPACE
```



6750208

# 4.43 GetWorkspace

Returns the current workspace for the session.

#### **Format**

DBMS\_WM.GetWorkspace() RETURN VARCHAR2;

## **Parameters**

None.

## **Usage Notes**

None.

# **Examples**

The following example displays the current workspace for the session.

```
SELECT DBMS_WM.GetWorkspace FROM DUAL;

GETWORKSPACE

B focus 2
```

# 4.44 GotoDate

Goes to a point at or near the specified date and time in the current workspace.

## **Syntax**

```
DBMS_WM.GotoDate(
  in_date     IN VARCHAR2,
  fmt     IN VARCHAR2 DEFAULT 'mmddyyyyhh24miss',
  nlsparam     IN VARCHAR2 DEFAULT NULL,
  tsWtz     IN BOOLEAN DEFAULT FALSE);
```

## **Parameters**

**Table 4-35 GotoDate Procedure Parameters** 

| Parameter | Description   |
|-----------|---|
| in_date   | Date and time for the read-only view of the workspace. (See the Usage Notes for details.)   |
|           | If $in\_date$ is a VARCHAR2 string, it is a date string or a timestamp with time zone, depending on the value of the <code>tsWtz</code> parameter.                            |
| fmt       | Date format. The options are the same as for the TO_TIMESTAMP_TZ function, which is described in <i>Oracle Database SQL Language Reference</i> .  Default: 'mmddyyyyhh24miss' |



Table 4-35 (Cont.) GotoDate Procedure Parameters

| Parameter | Description  |
|-----------|--|
| nlsparam  | Globalization support options. The options are the same as for the TO_TIMESTAMP_TZ function, which is described in <i>Oracle Database SQL Language Reference</i> . |
| tsWtz     | Timestamp with time zone flag. A Boolean value (TRUE or FALSE).  |
|           | ${\tt TRUE}$ means that ${\tt in\_date}$ is considered a timestamp with time zone information.   |
|           | FALSE (the default) means that in_date is a date string.   |

You are presented a read-only view of the current workspace at or near the specified date and time. The exact time point depends on the history option for tracking changes to data in version-enabled tables, as set by the EnableVersioning procedure or modified by the SetWoOverwriteOFF or SetWoOverwriteON procedure:

- NONE: The read-only view reflects the first savepoint after in date.
- VIEW\_W\_OVERWRITE: The read-only view reflects the data values in effect at in\_date, except if in\_date is between two savepoints and data was changed between the two savepoints. In this case, data that had been changed between the savepoints might be seen as empty or as having a previous value. To ensure the most complete and accurate view of the data, specify the VIEW\_WO\_OVERWRITE history option when version-enabling a table.
- VIEW\_WO\_OVERWRITE: The read-only view reflects the data values in effect at in\_date.

For an explanation of the history options, see the description of the hist parameter for the EnableVersioning procedure.

The following example scenario shows the effect of the VIEW\_WO\_OVERWRITE setting. Assume the following sequence of events:

- 1. The MANAGER NAME value in a row is Adams.
- **2.** Savepoint SP1 is created.
- 3. The MANAGER NAME value is changed to Baxter.
- 4. The time point that will be specified as in date (in step 7) occurs.
- 5. The MANAGER\_NAME value is changed to Chang. (Thus, the value has been changed both before and after in date since the first savepoint and before the second savepoint.)
- Savepoint SP2 is created.
- 7. A GotoDate operation is executed, specifying the time point in step 4 as in date.

In the preceding scenario:

• If the history option in effect is VIEW\_WO\_OVERWRITE, the MANAGER\_NAME value after step 7 is Baxter. After step 5, the versioned table has three rows, each with a different MANAGER\_NAME value (Adams, Baxter, Chang), because each change is made in a new copy of the row.



- If the history option in effect is VIEW\_W\_OVERWRITE, no value is seen after step 7. The updates in steps 3 and 5 are made in the same copy of the row, and the update in step 5 overwrites the update in step 3. As a result, after step 5 the versioned table has two rows, with MANAGER\_NAME values Adams and Chang. Because the MANAGER\_NAME value (Baxter) that was in effect at the specified instant has been overwritten, no row is visible.
- If the history option in effect is NONE, the MANAGER\_NAME value after step 7 is Chang, because the first savepoint after the specified instant is SP2. After step 5, the versioned table has two rows, with MANAGER\_NAME values Adams and Chang.

The GotoDate procedure should be executed while users exist in the workspace. There are no explicit privileges associated with this procedure.

### **Examples**

The following example goes to a point at or near midnight at the start of 08-Jun-2004, depending on the history option currently in effect.

```
EXECUTE DBMS WM.GotoDate ('08-JUN-04', 'DD-MON-YY');
```

# 4.45 GotoSavepoint

Goes to the specified savepoint in the current workspace.

# **Syntax**

```
DBMS_WM.GotoSavePoint(
   savepoint name IN VARCHAR2 DEFAULT 'LATEST');
```

#### **Parameters**

**Table 4-36 GotoSavepoint Procedure Parameters** 

| Parameter      | Description   |
|----------------|---|
| savepoint_name | Name of the savepoint. The name is case-sensitive. If savepoint_name is not specified, the default is LATEST. |

#### **Usage Notes**

You are presented a read-only view of the workspace at the time of savepoint creation. This procedure is useful for examining the workspace from different savepoints before performing a rollback to a specific savepoint by calling the RollbackToSP procedure to delete all rows from that savepoint forward.

This operation can be executed while users exist in the workspace. There are no explicit privileges associated with this operation.

If you do not want to roll back to the savepoint, you can call the GotoSavepoint procedure with a null parameter to go to the currently active version in the workspace. (This achieves the same result as calling the GotoWorkspace procedure and specifying the workspace.)

For more information about savepoints, including the LATEST savepoint, see Using Savepoints.



### **Examples**

The following example goes to the savepoint named Savepoint1.

```
EXECUTE DBMS WM.GotoSavepoint ('Savepoint1');
```

# 4.46 GotoWorkspace

Moves the current session to the specified workspace.

### **Syntax**

```
DBMS_WM.GotoWorkspace(
   workspace IN VARCHAR2);
```

#### **Parameters**

**Table 4-37 GotoWorkspace Procedure Parameters** 

| Parameter | Description  |
|-----------|--|
| workspace | Name of the workspace. The name is case-sensitive. |

#### **Usage Notes**

After a user goes to a workspace, modifications to data can be made there.

To go to the live database, specify workspace as LIVE. Because many operations are prohibited when any users (including you) are in the workspace, it is often convenient to go to the LIVE workspace before performing operations on created workspaces.

An exception is raised if one or more of the following apply:

- workspace does not exist.
- The user does not have ACCESS\_WORKSPACE privilege for workspace.
- workspace has been frozen in NO ACCESS mode (see the FreezeWorkspace procedure).

#### **Examples**

The following example includes the user in the NEWWORKSPACE workspace. The user will begin to work in the latest version in that workspace.

```
EXECUTE DBMS_WM.GotoWorkspace ('NEWWORKSPACE');
```

The following example includes the user in the LIVE database workspace. By default, when users connect to a database, they are placed in this workspace.

```
EXECUTE DBMS_WM.GotoWorkspace ('LIVE');
```

# 4.47 GrantGraphPriv

Grants privileges on multiparent graph workspaces to users and roles. The grant\_option parameter enables the grantee to grant the specified privileges to other users and roles.



## **Syntax**

#### **Parameters**

**Table 4-38 GrantGraphPriv Procedure Parameters** 

| Parameter      | Description   |  |
|----------------|---|--|
| priv_types     | A string of one or more keywords representing privileges. (Privilege Management with Workspace Manager discusses Workspace Manager privileges.) Use commas to separate privilege keywords. The available keywords are ACCESS_WORKSPACE, MERGE_WORKSPACE, CREATE_WORKSPACE, REMOVE_WORKSPACE, ROLLBACK_WORKSPACE, and FREEZE_WORKSPACE.                              |  |
| leaf_workspace | Name of the leaf workspace in the directed acyclic graph. (Leaf workspaces, directed acyclic graphs, and other concepts related to multiparent workspaces are explained in Multiparent Workspaces.) The name is case-sensitive.   |  |
| grantee        | Name of the user (can be the PUBLIC user group) or role to which to grant priv_types.   |  |
| node_types     | List of letters (in parentheses and comma-delimited) representing the types of nodes on which to grant the privileges: $\mathbb R$ for the root of the graph, $\mathbb I$ for the specified intermediate node, $\mathbb L$ for the leaf of the graph. The default is all types of nodes.  |  |
| grant_option   | Specify YES to enable the grant option for grantee, or NO (the default) to disable the grant option for grantee. The grant option allows grantee to grant the privileges specified in priv_types on the workspace specified in leaf_workspace to other users and roles.   |  |
| auto commit    | A Boolean value (TRUE or FALSE).  |  |
| auto_commit    | TRUE (the default) causes the operation to be executed as an autonomous database transaction that will be committed when it finishes.   |  |
|                | FALSE causes the operation to be executed as part of the caller's open database transaction (if one exists). If there is no open database transaction, the operation is executed in a new database transaction. In either case, the caller is responsible for committing the transaction. For more information, see Autocommitting of Workspace Manager Operations. |  |

#### **Usage Notes**

Contrast this procedure with GrantWorkspacePriv , which grants workspace-level Workspace Manager privileges on workspaces other than multiparent graph workspaces.

If a user gets a privilege from more than one source and if any of those sources has the grant option for that privilege, the user has the grant option for the privilege. For



example, assume that user SCOTT has been granted the ACCESS\_WORKSPACE privilege with grant\_option as NO, but that the PUBLIC user group has been granted the ACCESS\_WORKSPACE privilege with grant\_option as YES. Because user SCOTT is a member of PUBLIC, user SCOTT has the ACCESS WORKSPACE privilege with the grant option.

The WM\_ADMIN\_ROLE role has all Workspace Manager privileges with the grant option. The WM ADMIN ROLE role is automatically given to the DBA role.

The ACCESS\_WORKSPACE or ACCESS\_ANY\_WORKSPACE privilege is needed for all other Workspace Manager privileges.

To revoke workspace-level privileges on multiparent graph workspaces, use the RevokeGraphPriv procedure.

An exception is raised if one or more of the following apply:

- grantee is not a valid user or role in the database.
- You do not have the privilege to grant priv types.
- auto\_commit is TRUE and an open transaction exists in a parent or child workspace of any table that needs to be modified.

### **Examples**

The following example enables user Smith to access all types of nodes in the directed acyclic graph in which the NEWWORKSPACE workspace is the leaf workspace and to merge changes in these workspaces, and it allows Smith to grant the two specified privileges on the leaf workspace to other users.

```
DBMS_WM.GrantGraphPriv ('ACCESS_WORKSPACE, MERGE_WORKSPACE', 'NEWWORKSPACE', 'Smith', 'YES');
```

# 4.48 GrantPrivsOnPolicy

Grants the privileges required to call the EnableVersioning procedure on a table that contains the specified Oracle Label Security (OLS) policy.

# **Syntax**

```
DBMS_WM.GrantPrivsOnPolicy(
   policy name IN VARCHAR2);
```

#### **Parameters**

Table 4-39 GrantPrivsOnPolicy Procedure Parameters

| Parameter   | Description   |
|-------------|---|
| policy_name | Name of the policy for which privileges need to be granted. |

#### **Usage Notes**

This procedure grants the necessary privileges on an OLS policy to the WMSYS schema. These privileges are required when executing workspace operations. If multiple tables protected by the same policy need to be version-enabled, this procedure only needs to be executed once.



# **Examples**

The following grants the necessary privileges on a policy named my policy.

```
EXECUTE DBMS_WM.GrantPrivsOnPolicy('my_policy');
```

# 4.49 GrantSystemPriv

Grants system-level privileges (not restricted to a particular workspace) to users and roles. The <code>grant\_option</code> parameter enables the grantee to grant the specified privileges to other users and roles.

### **Syntax**

```
DBMS_WM.GrantSystemPriv(
priv_types IN VARCHAR2,
grantee IN VARCHAR2,
grant_option IN VARCHAR2 DEFAULT 'NO',
auto_commit IN BOOLEAN DEFAULT TRUE);
```

#### **Parameters**

Table 4-40 GrantSystemPriv Procedure Parameters

| Parameter    | Description   |  |
|--------------|---|--|
| priv_types   | A string of one or more keywords representing privileges. (Privilege Management with Workspace Manager discusses Workspace Manager privileges.) Use commas to separate privilege keywords. The available keywords are ACCESS_ANY_WORKSPACE, MERGE_ANY_WORKSPACE, CREATE_ANY_WORKSPACE, REMOVE_ANY_WORKSPACE, ROLLBACK_ANY_WORKSPACE, and FREEZE_ANY_WORKSPACE.      |  |
| grantee      | Name of the user (can be the PUBLIC user group) or role to which to grant priv_types.   |  |
| grant_option | Specify YES to enable the grant option for grantee, or NO (the default) to disable the grant option for grantee. The grant option allows grantee to grant the privileges specified in priv_types to other users and roles.  |  |
| auto_commit  | A Boolean value (TRUE or FALSE).  |  |
|              | TRUE (the default) causes the operation to be executed as an autonomous database transaction that will be committed when it finishes.   |  |
|              | FALSE causes the operation to be executed as part of the caller's open database transaction (if one exists). If there is no open database transaction, the operation is executed in a new database transaction. In either case, the caller is responsible for committing the transaction. For more information, see Autocommitting of Workspace Manager Operations. |  |

# **Usage Notes**

Contrast this procedure with GrantWorkspacePriv , which grants workspace-level Workspace Manager privileges with keywords that do not contain ANY and which has a workspace parameter.

If a user gets a privilege from more than one source and if any of those sources has the grant option for that privilege, the user has the grant option for the privilege. For



example, assume that user SCOTT has been granted the ACCESS\_ANY\_WORKSPACE privilege with grant\_option as NO, but that the PUBLIC user group has been granted the ACCESS\_ANY\_WORKSPACE privilege with grant\_option as YES. Because user SCOTT is a member of PUBLIC, user SCOTT has the ACCESS\_ANY\_WORKSPACE privilege with the grant option.

The WM\_ADMIN\_ROLE role has all Workspace Manager privileges with the grant option. The WM ADMIN ROLE role is automatically given to the DBA role.

The ACCESS\_WORKSPACE or ACCESS\_ANY\_WORKSPACE privilege is needed for all other Workspace Manager privileges.

To see which users have been granted Workspace Manager system-level privileges, examine the DBA\_WM\_SYS\_PRIVS metadata view, which is described in DBA\_WM\_SYS\_PRIVS.

To revoke system-level privileges, use the RevokeSystemPriv procedure.

An exception is raised if one or more of the following apply:

- grantee is not a valid user or role in the database.
- You do not have the privilege to grant priv types.
- auto\_commit is TRUE and an open transaction exists in a parent or child workspace of any table that needs to be modified.

# **Examples**

The following example enables user Smith to access any workspace in the database, but does not allow Smith to grant the ACCESS ANY WORKSPACE privilege to other users.

```
EXECUTE DBMS_WM.GrantSystemPriv ('ACCESS_ANY_WORKSPACE', 'Smith', 'NO');
```

# 4.50 GrantWorkspacePriv

Grants workspace-level privileges to users and roles. The <code>grant\_option</code> parameter enables the grantee to grant the specified privileges to other users and roles.

### **Syntax**

#### **Parameters**

Table 4-41 GrantWorkspacePriv Procedure Parameters

| Parameter  | Description   |  |
|------------|---|--|
| priv_types | A string of one or more keywords representing privileges. (Privilege Management with Workspace Manager discusses Workspace Manager privileges.) Use commas to separate privilege keywords. The available keywords |  |
|            | are ACCESS_WORKSPACE, MERGE_WORKSPACE, CREATE_WORKSPACE,  |  |
|            | REMOVE_WORKSPACE, ROLLBACK_WORKSPACE, and FREEZE_WORKSPACE.   |  |



Table 4-41 (Cont.) GrantWorkspacePriv Procedure Parameters

| Parameter    | Description   |  |
|--------------|---|--|
| workspace    | Name of the workspace. The name is case-sensitive.  |  |
| grantee      | Name of the user (can be the PUBLIC user group) or role to which to grant priv_types.   |  |
| grant_option | Specify YES to enable the grant option for grantee, or NO (the default) to disable the grant option for grantee. The grant option allows grantee to grant the privileges specified in priv_types on the workspace specified in workspace to other users and roles.  |  |
| auto commit  | A Boolean value (TRUE or FALSE).  |  |
| adeo_commite | TRUE (the default) causes the operation to be executed as an autonomous database transaction that will be committed when it finishes.   |  |
|              | FALSE causes the operation to be executed as part of the caller's open database transaction (if one exists). If there is no open database transaction, the operation is executed in a new database transaction. In either case, the caller is responsible for committing the transaction. For more information, see Autocommitting of Workspace Manager Operations. |  |

Contrast this procedure with GrantSystemPriv, which grants system-level Workspace Manager privileges with keywords in the form xxx\_ANY\_WORKSPACE (ACCESS\_ANY\_WORKSPACE, MERGE\_ANY\_WORKSPACE, and so on). Contrast this procedure also with GrantGraphPriv, which grants privileges on multiparent graph workspaces to users and roles.

If a user gets a privilege from more than one source and if any of those sources has the grant option for that privilege, the user has the grant option for the privilege. For example, assume that user SCOTT has been granted the ACCESS\_WORKSPACE privilege with grant\_option as NO, but that the PUBLIC user group has been granted the ACCESS\_WORKSPACE privilege with grant\_option as YES. Because user SCOTT is a member of PUBLIC, user SCOTT has the ACCESS\_WORKSPACE privilege with the grant option.

The WM\_ADMIN\_ROLE role has all Workspace Manager privileges with the grant option. The WM\_ADMIN\_ROLE role is automatically given to the DBA role.

The ACCESS\_WORKSPACE or ACCESS\_ANY\_WORKSPACE privilege is needed for all other Workspace Manager privileges.

To revoke workspace-level privileges, use the RevokeWorkspacePriv procedure.

An exception is raised if one or more of the following apply:

- grantee is not a valid user or role in the database.
- You do not have the privilege to grant priv types.
- auto\_commit is TRUE and an open transaction exists in a parent or child workspace of any table that needs to be modified.



## **Examples**

The following example enables user Smith to access the NEWWORKSPACE workspace and merge changes in that workspace, and allows Smith to grant the two specified privileges on NEWWORKSPACE to other users.

```
DBMS_WM.GrantWorkspacePriv ('ACCESS_WORKSPACE, MERGE_WORKSPACE', 'NEWWORKSPACE', 'Smith', 'YES');
```

# 4.51 Import

Imports data from a staging table (all rows, or as limited by any combination of several parameters) into a version-enabled table in a specified workspace.

## **Syntax**

```
DBMS_WM.Import(
staging_table IN VARCHAR2,
to_table IN VARCHAR2,
to_workspace IN VARCHAR2,
from_workspace IN VARCHAR2
from_workspace IN VARCHAR2 DEFAULT NULL,
where_clause IN VARCHAR2 DEFAULT NULL,
import_scope IN VARCHAR2 DEFAULT DBMS_WM.IMPORT_ALL_DATA,
ancestor_savepoint_workspace IN VARCHAR2 DEFAULT NULL,
ancestor_savepoint_name IN VARCHAR2 DEFAULT NULL,
apply_locks IN BOOLEAN DEFAULT FALSE,
enforceUCFlag IN BOOLEAN DEFAULT TRUE,
auto commit IN BOOLEAN DEFAULT TRUE,
auto commit IN BOOLEAN DEFAULT TRUE);
```

### **Parameters**

**Table 4-42 Import Procedure Parameters** 

| Parameter      | Description   |
|----------------|---|
| staging_table  | Name of the table that holds the data that had previously been exported using the Export procedure. The name is not casesensitive.  |
| to_table       | Name of the table into which to import the data. The name is not case-sensitive.  |
| to_workspace   | Name of the workspace in which to import the data. The name is case-sensitive.  |
| from_workspace | Name of the workspace from which to import the data. The name is case-sensitive. If the staging table contains versioning information, you must specify from_workspace.                           |
| where_clause   | The WHERE clause (excluding the WHERE keyword) identifying the rows to be imported. Example: 'department_id = 20'   |
|                | Only primary key columns can be specified in the WHERE clause, except in a subquery. The subquery can refer to columns that are not primary keys, but it cannot refer to a version-enabled table. |
|                | If the where_clause parameter is not specified, all rows in staging_table are imported.   |



Table 4-42 (Cont.) Import Procedure Parameters

| Parameter                    | Description  |
|------------------------------|--|
| import_scope                 | The scope (amount of data) for the import operation.   |
|                              | ${\tt DBMS\_WM.IMPORT\_ALL\_DATA}$ (the default) imports all relevant data.  |
|                              | DBMS_WM.IMPORT_MODIFIED_DATA_ONLY imports only relevant data that has been inserted, updated, or deleted in from_workspace.  |
| ancestor_savepoint_workspace | Name of the workspace containing the ancestor savepoint specified in ancestor_savepoint_name. For the current release, if you specify ancestor_savepoint_workspace, the value must be LIVE.  |
|                              | If you specify this parameter, you must also specify ancestor_savepoint_name.  |
| ancestor_savepoint_name      | Name of a savepoint in ancestor_savepoint_workspace. All data that was ancestor data at the time of the export operation (see the Usage Notes for the Export procedure) is imported to the specified savepoint. For the current version, if you specify ancestor_savepoint_name, the value must be DBMS_WM.ROOT_VERSION. |
|                              | If you specify this parameter, you must also specify ancestor_savepoint_workspace.   |
| apply locks                  | A Boolean value (TRUE or FALSE).   |
| appry_rocks                  | TRUE causes any locks that were present on the exported data to be applied to the data when importing, unless a more restrictive lock mode is in effect for the current session.   |
|                              | FALSE (the default) ignores any locks on rows in the staging table, but instead always uses the lock mode is in effect for the current session.  |
| enforceUCFlag                | A Boolean value (TRUE or FALSE).   |
| enforceourlag                | TRUE (the default) enforces any unique constraints defined on to_table, ensuring that the import operation does not violate any such constraints.  |
|                              | FALSE does not enforce any unique constraints defined on to_table for the import operation.  |
| enforceRICFlag               | A Boolean value (TRUE or FALSE).   |
|                              | TRUE (the default) enforces any referential integrity constraints defined on to_table, ensuring that the import operation does not violate any such constraints.   |
|                              | FALSE does not enforce any referential integrity constraints defined on to_table for the import operation.   |



Table 4-42 (Cont.) Import Procedure Parameters

| Parameter   | Description   |
|-------------|---|
| auto_commit | A Boolean value (TRUE or FALSE).  |
|             | TRUE (the default) causes the operation to be executed as an autonomous database transaction that will be committed when it finishes.   |
|             | FALSE causes the operation to be executed as part of the caller's open database transaction (if one exists). If there is no open database transaction, the operation is executed in a new database transaction. In either case, the caller is responsible for committing the transaction. For more information, see Autocommitting of Workspace Manager Operations. |

All data that satisfies the where\_clause parameter value in the staging table named staging\_table and the import\_scope parameter value is imported into the version-enabled table named to table.

The data must have been previously exported to the staging table using the Export procedure.

Each row of data to be imported is considered to be one of the following: inserted, updated, or deleted in from\_workspace (that is, *modified data*); or data that was not modified in from\_workspace but can be seen in it (that is, *ancestor data*). If data is exported from the LIVE workspace, it is all modified data.

An exception is raised if one or more of the following apply:

- A specified table or workspace does not exist.
- staging table is not in a valid format for the import operation.
- to\_table is not a version-enabled table, or does not have an appropriate definition (for example, contains columns not in the staging table).
- from workspace is null and staging table contains versioning information.
- ancestor\_savepoint\_name is not a valid savepoint in ancestor\_savepoint\_workspace.
- auto\_commit is TRUE and an open transaction exists in a parent or child workspace of any table that needs to be modified.

See also Import and Export Considerations.

#### **Examples**

The following example imports modified data from the staging table COLA\_MARKETING\_BUDGET\_STG in workspace B\_focus\_2 into the COLA\_MARKETING\_BUDGET table in workspace B Focus 1. (The EXECUTE statement is actually on a single line.)

```
EXECUTE DBMS_WM.Import(staging_table => 'COLA_MARKETING_BUDGET_STG',
  to_table => 'COLA_MARKETING_BUDGET', to_workspace => 'B_focus_1',
  from_workspace => 'B_focus_2');
```



# 4.52 Import Schemas

Imports the entire Workspace Manager installation from a dump file that had been created by the Export Schemas procedure. Uses the Oracle Data Pump Import utility.

### **Syntax**

#### **Parameters**

**Table 4-43** Import Schemas Procedure Parameters

| Parameter         | Description   |
|-------------------|---|
| job_name          | Name of the Data Pump job to be used for the import operation.  |
| alt_schema        | Name of the database schema to be used for temporary storage of Workspace Manager metadata. The default is <code>WMSYS_N</code> . This schema must not already exist when the procedure is called, and it is automatically dropped when the procedure completes successfully.   |
| ignore_last_error | A Boolean value (TRUE or FALSE).  |
|                   | TRUE ignores the last error, if any, that occurred during the previous call to the Import_Schemas procedure. Information about the last error is stored in the DBA_WM_VT_ERRORS static data dictionary view, which is described in Workspace Manager Static Data Dictionary Views . See the Usage Notes for more information. |
|                   | FALSE (the default) does not ignore the last error, if any, that occurred during the previous call to the Import_Schemas procedure.   |

# **Usage Notes**

This procedure uses a dump file that had been created using the <code>Export\_Schemas</code> procedure. There must be no existing version-enabled tables or workspaces, other than <code>LIVE</code>, before you call this procedure. All objects of the schemas contained in the dump file are imported. If any system or workspace privileges or any privileges on version-enabled tables were granted to users that were not contained in the generated dump file, those schemas must be created before you call this procedure; otherwise, the grants will be lost.

This procedure makes use of an already existing Data Pump Import job. When you create this job using the <code>DBMS\_DATAPUMP.OPEN</code> procedure, the <code>operation</code> parameter must be set to <code>IMPORT</code> and the <code>mode</code> parameter must be set to <code>FULL</code>. The dump file(s) and log file should also be specified before you call this procedure. No procedures that modify or limit what gets imported (such as <code>DBMS\_DATAPUMP.METADATA\_FILTER</code>) should be executed on this job. . The Data Pump job should not be created while using <code>SYSDBA</code> privileges.



The schema specified by the alt\_schema parameter cannot exist before you call this procedure. It must also be the same schema as specified for alt\_schema when you called the Export\_Schemas procedure.

For information about using the Data Pump Utility, see Oracle Database Utilities.

If a call to the Import\_Schemas procedure fails, you should try to fix the cause of the error. Examine the DBA\_WM\_VT\_ERRORS static data dictionary view where the STATE column is equal to IMPORT to see the SQL statement and error message. Fix the cause of the error, and then call the Import\_Schemas procedure again with the default <code>ignore\_last\_error</code> parameter value of <code>FALSE</code>. However, if the call still fails and you cannot fix the cause of the error, and if you are sure that it is safe and appropriate to ignore this error, then you can ignore the error by calling the Import\_Schemas procedure with the <code>ignore\_last\_error</code> parameter value of <code>TRUE</code>. Note that you are responsible for ensuring that it is safe and appropriate to ignore the error.

If the Import\_Schemas procedure fails and if you must execute the procedure again, and if a row for this procedure exists in the DBA\_WM\_VT\_ERRORS static data dictionary view, the procedure will continue to use the original Data Pump job that was specified (you do not need to create a new job). However, if the SQL statements being executed attempt to use the original job but that job no longer exists, you must set the <code>ignore\_last\_error</code> parameter to <code>TRUE</code> and execute the Import Schemas procedure again.

An exception is raised if one or more of the following apply:

- job name does not exist.
- alt schema already exists.
- The executing user does not have the DATAPUMP IMP FULL DATABASE role.
- Errors exist in the WMSYS or user schemas.

See also Import and Export Considerations.

#### **Examples**

The following example imports the Workspace Manager metadata using the Oracle Data Pump job named IMPORT OWM SCHEMAS.

```
DECLARE
   job_name varchar2(128) := upper('IMPORT_OWM_SCHEMAS') ;
   dpj number ;

BEGIN
   dpj := dbms_datapump.open('IMPORT', 'FULL', null, job_name, 'COMPATIBLE') ;
   dbms_datapump.add_file(dpj, 'owm_schema.dmp', 'DUMP_DIR') ;
   dbms_datapump.add_file(dpj, 'owm_schema_import.log', 'DUMP_DIR',
   filetype=>dbms_datapump.KU$_FILE_TYPE_LOG_FILE) ;
   dbms_wm.import_schemas(job_name) ;
   dbms_datapump.detach(dpj);

exception when others then
   dbms_datapump.detach(dpj);
   raise ;

END;
//
```

The following example imports the Workspace Manager metadata from the Oracle Cloud Infrastructure Object Storage using the <code>dbms\_datapump</code> API job. The example uses a preauthenticated request URL to access the <code>owm\_test.dmp</code> dump file in the Object Storage.



Ensure that Oracle Workspace Manager is enabled on your Autonomous Database instance. See Enable Oracle Workspace Manager on Autonomous Database for more information.



Oracle Workspace Manager is enabled on Autonomous Database Serverless only in selected cloud regions. The following table lists the cloud regions that support Oracle Workspace Manager:

**Table 4-44** Supported Cloud Regions for Oracle Workspace Manager

| Region Name                         | Region Identifier |
|-------------------------------------|-------------------|
| Singapore (Singapore)               | ap-singapore-1    |
| France South (Marseille)            | eu-marseille-1    |
| UAE Central (Abu Dhabi)             | me-abudhabi-1     |
| Italy Northwest (Milan)             | eu-milan-1        |
| Sweden Central (Stockholm)          | eu-stockholm-1    |
| South Africa Central (Johannesburg) | af-johannesburg-1 |
| France Central (Paris)              | eu-paris-1        |

```
DECLARE
 hdl NUMBER; -- Datapump handle dumpFile VARCHAR2(1024) := 'https://
objectstorage.<region>.oraclecloud.com/p/<encrypted string>/n/<namespace-</pre>
string>/b/<bucket_name>/o/owm_test.dmp';
 dumpType NUMBER := dbms_datapump.ku$_file_type_uridump_file;
 credName VARCHAR2(1024) := 'CRED_NAME';
 BEGIN
 hdl := dbms datapump.open('IMPORT', 'FULL', null, job name, 'COMPATIBLE');
 dbms output.put line(' LOCAL ' | | job name);
 dbms datapump.add file(hdl, dumpFile, credName, null, dumpType);
 dbms datapump.add file(hdl, logfile, logdir, null, logType);
 dbms wm.import schemas('ADMIN.' || job name, 'WMSYS N');
EXCEPTION
 WHEN OTHERS THEN
   dbms output.put line(SQLERRM);
   dbms output.put line( dbms utility.format error backtrace );
END;
```

# 4.53 Initialize After Import

Creates (initializes) a version enabled topology that was imported from another database.

#### **Format**

#### **Parameters**

Table 4-45 Initialize After Import Procedure Parameters

| Parameter      | Description  |
|----------------|--|
| topology       | Topology that was imported from another database.  |
| tg_layer_owner | Owner of the topology layer. If this parameter is null (the default), the current user is the owner. |

#### **Usage Notes**

This procedure creates the specified version-enabled topology and related database structures, adjusts the topology ID values in all feature tables, and creates the feature layers in the correct order. It also generates the necessary Workspace Manager metadata on the spatial topology index tables that get created. For information about Workspace Manager support for topologies, see Spatial and Graph Topology Support.

After importing a version-enabled topology using either a full database import or the DBMS\_WM.Import\_Schemas procedure, you must do the following (with the last step being to execute the DBMS\_WM.Initialize\_After\_Import procedure):

- Connect to the target database, that is, the database in which to create a topology with
  the same name, structures, and data as the topology exported from the source database.
  Connect as the user for the schema that is to own the topology to be created.
- 2. Ensure that the target database does not already contain a topology with the same name as the topology in the .dmp file.
- 3. Perform the import using either a full database import or the DBMS.Import\_Schemas procedure.
- **4.** Execute the DBMS\_WM.Initialize\_After\_Import procedure. (Do *not* execute the SDO\_TOPO.Initialize\_After\_Import procedure.)

#### **Examples**

The following example creates the topology named <code>CITY\_DATA</code> using information from the imported tables, including <code>CITY\_DATA\_EXP\$</code>, which was created using the <code>SDO\_TOPO.Prepare\_For\_Export</code> procedure.

```
EXECUTE DBMS_WM.INITIALIZE_AFTER_IMPORT('CITY_DATA');
```

# 4.54 IsWorkspaceOccupied

Checks whether or not a workspace has any active sessions.



#### **Syntax**

```
DBMS_WM.IsWorkspaceOccupied(
   workspace IN VARCHAR2) RETURN VARCHAR2;
```

#### **Parameters**

Table 4-46 IsWorkspaceOccupied Function Parameters

| Parameter | Description  |
|-----------|--|
| workspace | Name of the workspace. The name is case-sensitive. |

#### **Usage Notes**

This function returns YES if the workspace has any active sessions, and it returns NO if the workspace has no active sessions.

An exception is raised if the LIVE workspace is specified or if the user does not have the privilege to access the workspace.

### **Examples**

The following example checks if any sessions are in the B focus 2 workspace.

## 4.55 LockRows

Controls access to versioned rows in a specified table and to corresponding rows in the parent workspace.

#### **Syntax**

```
DBMS_WM.LockRows(
workspace IN VARCHAR2,
table_name IN VARCHAR2,
where_clause IN VARCHAR2 DEFAULT '',
lock_mode IN VARCHAR2 DEFAULT 'E',
Xmin IN NUMBER DEFAULT NULL,
Ymin IN NUMBER DEFAULT NULL,
Xmax IN NUMBER DEFAULT NULL,
Ymax IN NUMBER DEFAULT NULL);
```



**Table 4-47 LockRows Procedure Parameters** 

| Parameter    | Description  |
|--------------|--|
| workspace    | Name of the workspace. The latest versions of rows visible from the workspace are locked. If a row has not been modified in this workspace, the locked version could be in an ancestor workspace. The name is case-sensitive.  |
|              | A value of NONE can be used if lock_mode is set to VE (version-exclusive). This causes the latest versions of rows to be locked, regardless of the workspaces from which they are visible.   |
| table_name   | Name of the table or (if Xmin, Ymin, Xmax, and Ymax are specified) Spatial and Graph topology in which rows are to be locked. The name is not casesensitive.   |
| where_clause | The WHERE clause (excluding the WHERE keyword) identifying the rows to be locked. Example: 'department_id = 20'  |
|              | Only primary key columns can be specified in the WHERE clause, except in a subquery. The subquery can refer to columns that are not primary keys, but it cannot refer to a version-enabled table.  |
|              | If where_clause is not specified, all rows in table_name are locked.   |
|              | Do not specify the where_clause parameter if table_name specifies a Spatial and Graph topology name.   |
| lock_mode    | Mode with which to set the locks: $\mathbb E$ (exclusive), $\mathbb W \mathbb E$ (workspace-exclusive), $\mathbb V \mathbb E$ (version-exclusive), or $\mathbb S$ (shared). The default is $\mathbb E$ .   |
|              | $\mathbb{E}$ (exclusive) mode locks the rows in the previous version and the corresponding rows in the current version; no other users in the workspace for either version can change any values.  |
|              | WE (workspace-exclusive) mode locks the rows in the previous version and the corresponding rows in the current version such that only the user that set the lock can change the values in the current workspace; however, other users in other workspaces can change the values.   |
|              | VE (version-exclusive) mode locks the rows in the previous version and the corresponding rows in the current version such that only the user that set the lock can change the values; no other users (in any workspace) can change the values.   |
|              | S (shared) mode locks the rows in the previous version and the corresponding rows in the current version; however, other users in the workspace for the current version (but no users in the workspace for the previous version) can change values in these rows.  |
| Xmin, Ymin   | For Oracle Spatial and Graph topologies only (see Locking Considerations with Topologies), the X and Y coordinate values, respectively, of the lower-left corner of the window containing the rows to be locked. You must specify these parameters if you specified a topology name for table_name; otherwise, do not specify these parameters.  |
| Xmax, Ymax   | For Oracle Spatial and Graph topologies only (see Locking Considerations with Topologies), the X and Y coordinate values, respectively, of the upper-right corner of the window containing the rows to be locked. You must specify these parameters if you specified a topology name for table_name; otherwise, do not specify these parameters. |



This procedure affects Workspace Manager locking, which occurs in addition to any standard Oracle database locking. For an explanation of Workspace Manager locking, see Lock Management with Workspace Manager.

This procedure does not affect whether Workspace Manager locking is set on or off (determined by the SetLockingON and SetLockingOFF procedures).

To unlock rows, use the UnlockRows procedure.

For information about Workspace Manager locking for tables in an Oracle Spatial and Graph topology, see Locking Considerations with Topologies.

#### **Examples**

The following example locks rows in the EMPLOYEES table where last\_name = 'Smith' in the NEWWORKSPACE workspace.

```
EXECUTE DBMS WM.LockRows ('NEWWORKSPACE', 'employees', 'last name = ''Smith''');
```

# 4.56 MergeTable

Applies changes to one or more tables (all rows or as specified in the WHERE clause) in a workspace to its parent workspace.

For a multiparent workspace (explained in Multiparent Workspaces), applies changes to one or more tables (all rows or as specified in the WHERE clause) from all non-root workspaces in the directed acyclic graph to the multiparent root workspace.

#### **Syntax**

**Table 4-48 MergeTable Procedure Parameters** 

| Parameter | Description   |
|-----------|---|
| workspace | Name of the workspace. The name is case-sensitive.  |
| table_id  | Name of the table or tables containing rows to be merged into the parent workspace. To specify multiple tables, separate the names with commas (for example, 'table1, table2'). The names are not case-sensitive. |



Table 4-48 (Cont.) MergeTable Procedure Parameters

| Parameter        | Description   |
|------------------|---|
| where_clause     | The WHERE clause (excluding the WHERE keyword) identifying the rows to be merged into the parent workspace. Example: 'department_id = 20'   |
|                  | Only primary key columns can be specified in the WHERE clause, except in a subquery. The subquery can refer to columns that are not primary keys, but it cannot refer to a version-enabled table.   |
|                  | If the where_clause parameter is not specified, all rows in table_name are merged.  |
| create_savepoint | A Boolean value (TRUE or FALSE).  |
| create_savepoint | TRUE creates an implicit savepoint in the parent workspace before the merge operation. For a multiparent workspace, creates an implicit savepoint in the multiparent root workspace before the merge operation. (Implicit and explicit savepoints are described in Using Savepoints.)   |
|                  | FALSE (the default) does not create an implicit savepoint in the parent workspace before the merge operation.   |
| remove_data      | A Boolean value (TRUE or FALSE).  |
| Temove_data      | TRUE removes the data in the table (as specified by the where_clause parameter) in the child workspace. For a multiparent workspace, it removes the data in the table (as specified by the where_clause parameter) in the non-root workspaces in the directed acyclic graph. The remove_data option is permitted only if workspace has no child workspaces (that is, it is a leaf workspace). |
|                  | FALSE (the default) does not remove the data in the table in the child workspace.   |
| auto_commit      | A Boolean value (TRUE or FALSE).  |
| auto_commit      | TRUE (the default) causes the operation to be executed as an autonomous database transaction that will be committed when it finishes.   |
|                  | FALSE causes the operation to be executed as part of the caller's open database transaction (if one exists). If there is no open database transaction, the operation is executed in a new database transaction. In either case, the caller is responsible for committing the transaction. For more information, see Autocommitting of Workspace Manager Operations.                           |

All data that satisfies the where\_clause parameter value in the version-enabled table named table name in workspace is applied to the parent workspace of workspace.

If the <code>create\_savepoint</code> parameter value is <code>true</code>, an implicit savepoint is created only if one does not already exist on the intended version. This intended version is the LATEST version in the parent workspace if that version contains modified rows. Otherwise, this is the previous version to the LATEST version as long as the workspace has more than a single version.

Any locks that are held by rows being merged are released.



If there are conflicts between the workspace being merged and its parent workspace, the merge operation fails and the user must manually resolve conflicts using the <table\_name>\_CONF view. (Conflict resolution is explained in Resolving Conflicts Before a Merge or Refresh Operation.)

A table cannot be merged in the LIVE workspace (because that workspace has no parent workspace).

An exception is raised if one or more of the following apply:

- The user does not have access to table id.
- The user does not have the MERGE\_WORKSPACE privilege for workspace or the MERGE ANY WORKSPACE privilege.
- remove\_data is TRUE and there are any child workspaces of any workspace to be removed.
- auto\_commit is TRUE and an open transaction exists in a parent or child workspace
  of any table that needs to be modified.
- The merge involving a multiparent workspace would cause the violation of a referential integrity constraint or unique constraint in any continually refreshed child workspace of the multiparent root workspace.

### **Examples**

The following example merges changes to the EMP table (in the USER3 schema) where last name = 'Smith' in NEWWORKSPACE to its parent workspace.

```
EXECUTE DBMS_WM.MergeTable ('NEWWORKSPACE', 'user3.emp', 'last_name =
''Smith''');
```

# 4.57 MergeWorkspace

Applies all changes in a workspace to its parent workspace, and optionally removes the workspace.

For a multiparent workspace (explained in Multiparent Workspaces), applies all changes in the workspace to all other workspaces in the directed acyclic graph, and optionally removes the non-root workspaces in the directed acyclic graph.

#### **Syntax**

#### **Parameters**

### **Table 4-49 MergeWorkspace Procedure Parameters**

| Parameter | Description  |
|-----------|--|
| workspace | Name of the workspace. The name is case-sensitive. |



Table 4-49 (Cont.) MergeWorkspace Procedure Parameters

| Parameter        | Description   |
|------------------|---|
| create_savepoint | A Boolean value (TRUE or FALSE).  |
|                  | TRUE creates an implicit savepoint in the parent workspace before the merge operation. (Implicit and explicit savepoints are described in Using Savepoints.)  |
|                  | FALSE (the default) does not create an implicit savepoint in the parent workspace before the merge operation.   |
| remove workspace | A Boolean value (TRUE or FALSE).  |
| Temove_workspace | TRUE removes workspace after the merge operation. For a multiparent workspace, all non-root workspaces in the directed acyclic graph are removed.   |
|                  | FALSE (the default) does not remove workspace after the merge operation; the workspace continues to exist.  |
| auto commit      | A Boolean value (TRUE or FALSE).  |
| auto_committe    | TRUE (the default) causes the operation to be executed as an autonomous database transaction that will be committed when it finishes.   |
|                  | FALSE causes the operation to be executed as part of the caller's open database transaction (if one exists). If there is no open database transaction, the operation is executed in a new database transaction. In either case, the caller is responsible for committing the transaction. For more information, see Autocommitting of Workspace Manager Operations. |

All data in all version-enabled tables in workspace is merged to the parent workspace of workspace, and workspace is removed if remove\_workspace is TRUE.

If workspace is a continually refreshed child workspace, an exclusive lock is taken on the parent workspace. This exclusive lock blocks other operations on the parent workspace, such as GotoWorkspace, which would try to take a shared lock.

If the <code>create\_savepoint</code> parameter value is <code>true</code>, an implicit savepoint is created only if one does not already exist on the intended version. This intended version is the LATEST version in the parent workspace if that version contains modified rows. Otherwise, this is the previous version to the LATEST version as long as the workspace has more than a single version.

Only the current row version for any given row is merged into the parent workspace. To retain all intermediate row versions and historical copies in the child workspace, the value of remove\_workspace must be FALSE (the default). For more information about how Workspace Manager creates row versions and manages historical copies, see Creation of Row Versions and Historical Copies.

While this procedure is executing, the current workspace is frozen in  $NO\_ACCESS$  mode and the parent workspace is frozen in  $READ\_ONLY$  mode, as explained in Freezing and Unfreezing Workspaces.

If there are conflicts between the workspace being merged and its parent workspace, the merge operation fails and the user must manually resolve conflicts using the



<table\_name>\_CONF view. (Conflict resolution is explained in Resolving Conflicts Before a Merge or Refresh Operation.)

If the <code>remove\_workspace</code> parameter value is <code>TRUE</code>, the workspace to be merged must be a leaf workspace, that is, a workspace with no descendant workspaces. (For an explanation of workspace hierarchy, see <code>Workspace Hierarchy</code>.)

To update rows in the child workspace and merge those changes into the parent workspace in the same transaction, you must specify <code>autocommit=FALSE</code> and ensure that no other session (that is, other than the one performing the update transaction) is in the child workspace.

An exception is raised if one or more of the following apply:

- The user does not have the MERGE\_WORKSPACE privilege for workspace or the MERGE ANY WORKSPACE privilege.
- The user does not have sufficient privileges on all tables that need to be modified (including, for example, tables modified by triggers).
- auto\_commit is TRUE and there is an open database transaction in any workspace under workspace in the workspace hierarchy.
- remove\_workspace is TRUE and there are any sessions in any workspaces under workspace in the workspace hierarchy.
- remove\_workspace is TRUE and there are any child workspaces of any workspace to be removed.
- auto\_commit is TRUE and an open transaction exists in a parent or child workspace
  of any table that needs to be modified.
- The merge of a multiparent workspace would cause the violation of a referential integrity constraint or unique constraint in any continually refreshed child workspace of the multiparent root workspace.

#### **Examples**

The following example merges changes in NEWWORKSPACE to its parent workspace.

```
EXECUTE DBMS WM.MergeWorkspace ('NEWWORKSPACE');
```

## 4.58 Move Proc

Moves the Workspace Manager metadata to a specified tablespace.

#### **Syntax**

Table 4-50 Move\_Proc Procedure Parameters

| Parameter       | Description   |
|-----------------|---|
| dest_tablespace | The table space to which to move the Workspace Manager metadata. The default value is the <code>SYSAUX</code> tablespace. |



The Workspace Manager metadata (views, internal tables, and other objects) is by default stored in the default tablespace of the WMSYS user. You cannot directly control the size of the Workspace Manager metadata, but you can control its placement by using this procedure to move the metadata from its current tablespace to a different tablespace. If you call this procedure without specifying the <code>dest\_tablespace</code> parameter, the Workspace manager metadata is moved to the SYSAUX tablespace.

Before you move the metadata, you can use the GetWMMetadataSpace function to determine the approximate minimum space that you will need to have available in the tablespace into which you are considering moving the Workspace Manager metadata.

#### **Examples**

The following example moves the Workspace Manager metadata to the TBLSP 1 tablespace.

```
EXECUTE DBMS WM.Move proc('TBLSP 1');
```

# 4.59 PurgeTable

Removes rows (all rows, or as limited by any combination of several parameters) from a version-enabled table, and optionally inserts them into an archive table.

#### **Syntax**

```
DBMS_WM.PurgeTable(
table_id IN VARCHAR2,
archive_table IN VARCHAR2,
where_clause IN VARCHAR2,
workspace IN VARCHAR2 DEFAULT 'LIVE',
savepoint_name IN VARCHAR2 DEFAULT NULL,
instant IN TIMESTAMP WITH TIME ZONE DEFAULT NULL,
purgeAfter IN BOOLEAN DEFAULT TRUE);
```

**Table 4-51 PurgeTable Procedure Parameters** 

| Parameter     | Description   |
|---------------|---|
| table_id      | Name of the table containing the data to be exported. The name is not case-sensitive.   |
| archive_table | Name of the table into which to insert the purged rows. If this parameter is specified as NULL, purged rows are not archived. If this parameter is specified as other than NULL and if there is an open transaction, the transaction is committed before the table is created, and a new transaction is opened. |
| where_clause  | The WHERE clause (excluding the WHERE keyword) identifying the rows to be purged. Example: 'department_id = 20'   |
|               | Only primary key columns can be specified in the WHERE clause, except in a subquery. The subquery can refer to columns that are not primary keys, but it cannot refer to a version-enabled table.   |
|               | If the where_clause parameter is not specified, all rows in table_name are purged.  |



Table 4-51 (Cont.) PurgeTable Procedure Parameters

| Parameter      | Description  |
|----------------|--|
| - Farameter    | Description  |
| workspace      | Name of the workspace from which to purge the data. The name is case-<br>sensitive.  |
| savepoint_name | Name of a savepoint: only data in the workspace either after or before (depending on the purgeAfter value) the time the savepoint was created is purged. |
|                | You cannot specify both the savepoint_name and instant parameters.   |
| instant        | Date/time specification: only data that was in the workspace either after or before (depending on the purgeAfter value) this time is purged.             |
|                | You cannot specify both the savepoint_name and instant parameters.   |
| purgeAfter     | A Boolean value (TRUE or FALSE).   |
| pargeniter     | TRUE (the default) causes rows in the workspace after any specified savepoint_name or instant value to be purged.  |
|                | FALSE causes rows in the workspace before any specified  |
|                | savepoint_name or instant value to be purged.  |

This procedure removes rows from a version-enabled table that is rooted at workspace. If the <code>purgeAfter</code> parameter value is <code>TRUE</code> (the default), applicable <code>child</code> rows rooted at the specified workspace are removed; if the <code>purgeAfter</code> parameter value is <code>FALSE</code>, applicable <code>ancestor</code> rows rooted at the specified workspace are removed.

You can use the <code>where\_clause</code> parameter and the <code>savepoint\_name</code> or <code>instant</code> parameter to limit the rows that are purged. For most uses of the procedure, you will probably want to specify a <code>where\_clause</code> value to limit the rows to be purged; otherwise all rows are purged (unless limited by the <code>savepoint\_name</code> or <code>instant parameter</code>).

An exclusive lock is obtained on the version-enabled table for the duration of the procedure.

#### **Examples**

The following example purges any rows where the ID (primary ley) column value is 20 in the USER2. TEST table of the project workspace and its descendent workspaces. (The EXECUTE statement is actually on a single line.)

EXECUTE DBMS\_WM.PurgeTable('user2.test', where\_clause=>'id=20',
workspace=>'project', purgeAfter=>TRUE);

# 4.60 RecoverAllMigratingTables

Attempts to complete the migration process on all tables that were left in an inconsistent state after the Workspace Manager migration procedure failed.



#### **Syntax**

```
DBMS_WM.RecoverAllMigratingTables(
   ignore last error IN BOOLEAN DEFAULT FALSE);
```

#### **Parameters**

Table 4-52 RecoverAllMigratingTables Procedure Parameters

| Parameter         | Description   |
|-------------------|---|
| ignore last error | A Boolean value (TRUE or FALSE).  |
| -g                | TRUE ignores the last error, if any, that occurred during the migration process. Information about the last error is stored in the USER_WM_VT_ERRORS and ALL_WM_VT_ERRORS static data dictionary views, which are described in Workspace Manager Static Data Dictionary Views . See the Usage Notes for more information. |
|                   | ${\tt FALSE}$ (the default) does not ignore the last error, if any, that occurred during the migration process.   |

#### **Usage Notes**

If an error occurs while upgrading (migrating) to the current Workspace Manager release, one or more version-enabled tables can be left in an inconsistent state. If the upgrade procedure fails, you should try to fix the cause of the error (examine the USER\_WM\_VT\_ERRORS or ALL\_WM\_VT\_ERRORS metadata view to see the SQL statement and error message), and then call the RecoverMigratingTable procedure (for a single table) or RecoverAllMigratingTables procedure (for all tables) with the default ignore\_last\_error parameter value of FALSE, to try to complete the upgrade process.

However, if the call still fails and you cannot fix the cause of the error, and if you are sure that it is safe and appropriate to ignore this error, then you have the option to ignore the error by calling the RecoverMigratingTable or RecoverAllMigratingTables procedure with the <code>ignore\_last\_error</code> parameter value of <code>TRUE</code>. Note that you are responsible for ensuring that it is safe and appropriate to ignore the error.

## **Examples**

The following example attempts to recover all version-enabled tables that were left in an inconsistent state when the upgrade procedure failed.

EXECUTE DBMS WM.RecoverAllMigratingTables;

The following example attempts to recover all version-enabled tables that were left in an inconsistent state when the upgrade procedure failed, and it ignores the last error that caused the upgrade procedure to fail.

EXECUTE DBMS WM.RecoverAllMigratingTables(TRUE);

# 4.61 RecoverFromDroppedUser

Performs necessary operations after the dropping of one or more database users that owned one or more version-enabled tables.



#### **Syntax**

```
DBMS_WM.RecoverFromDroppedUser(
  ignore last error IN BOOLEAN DEFAULT FALSE);
```

#### **Parameters**

Table 4-53 RecoverFromDroppedUser Procedure Parameters

| Parameter         | Description   |
|-------------------|---|
| ignore last error | A Boolean value (TRUE or FALSE).  |
| ·                 | TRUE ignores the last error, if any, that occurred during the previous call to the RecoverFromDroppedUser procedure. Information about the last error is stored in the USER_WM_VT_ERRORS and ALL_WM_VT_ERRORS static data dictionary views, which are described in Workspace Manager Static Data Dictionary Views . See the Usage Notes for more information. |
|                   | FALSE (the default) does not ignore the last error, if any, that occurred during the previous call to the RecoverFromDroppedUser procedure.   |

#### **Usage Notes**

If a database user with one or more version-enabled tables is dropped, you must execute this procedure as soon as possible. This procedure removes any foreign key constraints in existing tables that depended on any of the version-enabled tables that were dropped as a result of dropping the user that owned these tables. This procedure also fixes any invalid database metadata.

If a call to the RecoverFromDroppedUser procedure fails, the table is left in an inconsistent state. If this occurs, you should try to fix the cause of the error (examine the DBA\_WM\_VT\_ERRORS metadata view to see the SQL statement and error message), and then call the RecoverFromDroppedUser procedure again with the default <code>ignore\_last\_error</code> parameter value of <code>FALSE</code>. However, if the call still fails and you cannot fix the cause of the error, and if you are sure that it is safe and appropriate to ignore this error, then you have the option to ignore the error by calling the RecoverFromDroppedUser procedure with the <code>ignore\_last\_error</code> parameter value of <code>TRUE</code>. Note that you are responsible for ensuring that it is safe and appropriate to ignore the error.

To execute this procedure, you must connect to the database instance as a user with SYSDBA privileges.

## **Examples**

The following drops a user named HERMAN that owns one or more version-enabled tables, and then performs the necessary operations after the drop operation.

DROP USER herman CASCADE;
EXECUTE DBMS WM.RecoverFromDroppedUser;



# 4.62 RecoverMigratingTable

Attempts to complete the migration process on a table that was left in an inconsistent state after the Workspace Manager migration procedure failed.

#### **Syntax**

#### **Parameters**

Table 4-54 RecoverMigratingTable Procedure Parameters

| Parameter         | Description   |
|-------------------|---|
| table_name        | Name of the version-enabled table to be recovered from the migration error. The name is not case-sensitive.   |
| ignore last error | A Boolean value (TRUE or FALSE).  |
| -,                | TRUE ignores the last error, if any, that occurred during the migration process. Information about the last error is stored in the USER_WM_VT_ERRORS and ALL_WM_VT_ERRORS static data dictionary views, which are described in Workspace Manager Static Data Dictionary Views . See the Usage Notes for more information. |
|                   | FALSE (the default) does not ignore the last error, if any, that occurred during the migration process.   |

## **Usage Notes**

If an error occurs while upgrading to the current Workspace Manager release, one or more version-enabled tables can be left in an inconsistent state. If the upgrade procedure fails, you should try to fix the cause of the error (examine the USER\_WM\_VT\_ERRORS or ALL\_WM\_VT\_ERRORS metadata view to see the SQL statement and error message), and then call the RecoverMigratingTable procedure (for a single table) or RecoverAllMigratingTables procedure (for all tables) with the default ignore\_last\_error parameter value of FALSE, to try to complete the upgrade process.

However, if the call still fails and you cannot fix the cause of the error, and if you are sure that it is safe and appropriate to ignore this error, then you have the option to ignore the error by calling the RecoverMigratingTable or RecoverAllMigratingTables procedure with the <code>ignore\_last\_error</code> parameter value of <code>TRUE</code>. Note that you are responsible for ensuring that it is safe and appropriate to ignore the error.

An exception is raised if table name does not exist or is not version-enabled.

#### **Examples**

The following example attempts to recover the <code>COLA\_MARKETING\_BUDGET</code> table from the error that caused the upgrade procedure to fail.

```
EXECUTE DBMS WM.RecoverMigratingTable('COLA MARKETING BUDGET');
```

The following example attempts to recover the <code>COLA\_MARKETING\_BUDGET</code> table and ignores the last error that caused the upgrade procedure to fail.



EXECUTE DBMS WM.RecoverMigratingTable('COLA MARKETING BUDGET', TRUE);

## 4.63 RefreshTable

Applies to a workspace all changes made to a table (all rows or as specified in the WHERE clause) in its parent workspace.

For a multiparent workspace (explained in Multiparent Workspaces), applies changes from the non-leaf workspaces in the directed acyclic graph to the specified leaf workspace for a specified table. (The table data in the intermediate workspaces is not changed.)

## **Syntax**

#### **Parameters**

Table 4-55 RefreshTable Procedure Parameters

| Parameter    | Description   |
|--------------|---|
| workspace    | Name of the workspace. The name is case-sensitive.  |
| table_id     | Name of the table containing the rows to be refreshed using values from the parent workspace. The name is not case-sensitive.   |
| where_clause | The WHERE clause (excluding the WHERE keyword) identifying the rows to be refreshed from the parent workspace. Example: 'department_id = 20'  |
|              | Only primary key columns can be specified in the WHERE clause, except in a subquery. The subquery can refer to columns that are not primary keys, but it cannot refer to a version-enabled table.   |
|              | If the where_clause parameter is not specified, all rows in table_name are refreshed.   |
| auto commit  | A Boolean value (TRUE or FALSE).  |
| adeo_commite | TRUE (the default) causes the operation to be executed as an autonomous database transaction that will be committed when it finishes.   |
|              | FALSE causes the operation to be executed as part of the caller's open database transaction (if one exists). If there is no open database transaction, the operation is executed in a new database transaction. In either case, the caller is responsible for committing the transaction. For more information, see Autocommitting of Workspace Manager Operations. |

#### **Usage Notes**

This procedure applies to workspace all changes in rows that satisfy the where\_clause parameter value in the version-enabled table named table\_id in the parent workspace since the time when workspace was created or last refreshed.



If there are conflicts between the workspace being refreshed and its parent workspace, the refresh operation fails and the user must manually resolve conflicts using the <table\_name>\_CONF view. (Conflict resolution is explained in Resolving Conflicts Before a Merge or Refresh Operation.)

This procedure is ignored if workspace is a continually refreshed workspace.

A table cannot be refreshed in the  $\mbox{LIVE}$  workspace (because that workspace has no parent workspace).

An exception is raised if the user does not have access to table\_id, if the user does not have the MERGE\_WORKSPACE privilege for workspace or the MERGE\_ANY\_WORKSPACE privilege, or if auto\_commit is TRUE and an open transaction exists in a parent or child workspace of any table that needs to be modified.

### **Examples**

The following example refreshes NEWWORKSPACE by applying changes made to the EMPLOYEES table where last name = 'Smith' in its parent workspace.

```
EXECUTE DBMS WM.RefreshTable ('NEWWORKSPACE', 'employees', 'last_name = ''Smith''');
```

# 4.64 RefreshWorkspace

Applies to a workspace all changes made in its parent workspace.

For a multiparent workspace (explained in Multiparent Workspaces), applies changes from the non-leaf workspaces in the directed acyclic graph to the specified leaf workspace. The changes are propagated beginning with the multiparent root workspace and continuing with the intermediate workspaces.

#### **Syntax**

Table 4-56 RefreshWorkspace Procedure Parameters

| Parameter   | Description  |
|-------------|--|
| workspace   | Name of the workspace. The name is case-sensitive.   |
| auto_commit | A Boolean value (TRUE or FALSE).  TRUE (the default) causes the operation to be executed as an autonomous database transaction that will be committed when it finishes.  FALSE causes the operation to be executed as part of the caller's open database transaction (if one exists). If there is no open database transaction, the operation is executed in a new database transaction. In either case, the caller is responsible for committing the transaction. For more information, see Autocommitting of Workspace Manager Operations. |



Table 4-56 (Cont.) RefreshWorkspace Procedure Parameters

| Parameter | Description   |
|-----------|---|
| copy_data | A Boolean value (TRUE or FALSE).  |
|           | TRUE causes all changes in the parent workspace since the creation or last refresh of the child workspace to be copied to the child workspace. No changes occur in any descendent of the child workspace, and the history of changes to the child workspace is preserved.   |
|           | FALSE (the default) causes minimal data to be copied to the child workspace. The parent version of the child workspace is updated in order for the child workspace and its descendents to have access to the modified rows from the parent workspace. No history of changes to the child workspace is recorded for the operation. |

This procedure applies to workspace all changes made to version-enabled tables in the parent workspace since the time when workspace was created or last refreshed.

If there are conflicts between the workspace being refreshed and its parent workspace, the refresh operation fails and the user must manually resolve conflicts using the <table\_name>\_CONF view. (Conflict resolution is explained in Resolving Conflicts Before a Merge or Refresh Operation.)

The specified workspace and the parent workspace are frozen in READ\_ONLY mode, as explained in Freezing and Unfreezing Workspaces.

The LIVE workspace cannot be refreshed (because it has no parent workspace).

This procedure is ignored if workspace is a continually refreshed workspace.

An exception is raised if the user does not have the MERGE\_WORKSPACE privilege for workspace or the MERGE\_ANY\_WORKSPACE privilege, if the user does not have sufficient privileges on all tables that need to be modified (including, for example, tables modified by triggers), or if auto\_commit is TRUE and an open transaction exists in a parent or child workspace of any table that needs to be modified.

#### **Examples**

The following example refreshes NEWWORKSPACE by applying changes made in its parent workspace.

EXECUTE DBMS\_WM.RefreshWorkspace ('NEWWORKSPACE');

# 4.65 RemoveAsParentWorkspace

Removes a workspace as a parent workspace in a multiparent workspace environment.

#### **Syntax**

```
DBMS_WM.RemoveAsParentWorkspace(
mp_leafworkspace IN VARCHAR2,
parent_workspace IN VARCHAR2,
auto_commit IN BOOLEAN DEFAULT TRUE);
```



#### **Parameters**

Table 4-57 RemoveAsParentWorkspace Procedure Parameters

| Parameter         | Description   |
|-------------------|---|
| mp_leaf_workspace | Name of the child workspace (multiparent leaf workspace) from which to remove parent_workspace as a parent workspace. The name is casesensitive.  |
| parent_workspace  | Name of the workspace to remove as a parent workspace of mp_leaf_workspace. The name is case-sensitive.   |
| auto commit       | A Boolean value (TRUE or FALSE).  |
|                   | TRUE (the default) causes the operation to be executed as an autonomous database transaction that will be committed when it finishes.   |
|                   | FALSE causes the operation to be executed as part of the caller's open database transaction (if one exists). If there is no open database transaction, the operation is executed in a new database transaction. In either case, the caller is responsible for committing the transaction. For more information, see Autocommitting of Workspace Manager Operations. |

#### **Usage Notes**

This procedure is part of the support for the multiparent workspaces feature, which is described in Multiparent Workspaces. This procedure must be used only on a parent workspace that was previously added to the child workspace using the AddAsParentWorkspace procedure.

This procedure does not remove any workspaces. It only makes parent\_workspace no longer a parent workspace of mp\_leaf\_workspace.

An exception is raised if one or more of the following apply:

- mp leaf workspace or parent workspace does not exist.
- mp\_leaf\_workspace has versioned any data in parent\_workspace or an ancestor of parent\_workspace, and this workspace would no longer be an ancestor of mp\_leaf\_workspace if the operation were to be performed.
- There are any sessions with open database transactions in mp leaf workspace.
- auto\_commit is TRUE and an open transaction exists in a parent or child workspace of any table that needs to be modified.

#### **Examples**

The following example removes Workspace4 as a parent workspace of Workspace3. (See the hierarchy illustration in Multiparent Workspaces.)

EXECUTE DBMS\_WM.RemoveAsParentWorkspace ('Workspace3', 'Workspace4');



# 4.66 RemoveDeferredWorkspaces

Removes the rows and locks from any version enabled tables associated with workspaces that were removed by specifying either FAST or REMOVE\_LOCKS for the defer\_option parameter of the RemoveWorkspace or RemoveWorkspaceTree procedure.

#### **Syntax**

```
DBMS_WM.RemoveDeferredWorkspaces(
    auto commit IN BOOLEAN DEFAULT TRUE);
```

#### **Parameters**

**Table 4-58 RemoveWorkspace Procedure Parameters** 

| Parameter   | Description   |
|-------------|---|
| auto commit | A Boolean value (TRUE or FALSE).  |
|             | ${\tt TRUE}$ (the default) causes the operation to be executed as an autonomous database transaction that will be committed when it finishes.   |
|             | FALSE causes the operation to be executed as part of the caller's open database transaction (if one exists). If there is no open database transaction, the operation is executed in a new database transaction. In either case, the caller is responsible for committing the transaction. For more information, see Autocommitting of Workspace Manager Operations. |

#### **Usage Notes**

After a workspace has been removed using RemoveWorkspace or RemoveWorkspaceTree and specifying FAST or REMOVE\_LOCKS for the defer\_option parameter, the only way to remove the rows associated with that workspace is to execute this procedure. In addition, if FAST was used, any locks that still remain will be released.

This procedure removes the rows and any remaining metadata for all workspaces that had deferred removal. It is not possible to specify a subset of the deferred workspaces to be removed. Any workspaces that need to removed after being deferred will appear in the DBA\_WORKSPACES view with a <code>DEFERRED\_REMOVAL</code> value for the <code>FREEZE\_MODE</code> column. Until a workspace in this state is removed, it is not possible to create a new workspace using the same name.

WM ADMIN privileges are necessary to execute this procedure.

### **Examples**

The following example removes the rows and locks from any version enabled tables associated with workspaces that were removed by specifying either FAST or REMOVE\_LOCKS for the defer\_option parameter of the RemoveWorkspace or RemoveWorkspaceTree procedure.

EXECUTE DBMS\_WM.RemoveDeferredWorkspaces;



## 4.67 RemoveUserDefinedHint

Removes a user-defined hint: that is, causes the default optimizer hint to be used with SQL statements executed by the DBMS\_WM package on a specified version-enabled table or all version-enabled tables.

#### **Syntax**

#### **Parameters**

Table 4-59 RemoveUserDefinedHint Procedure Parameters

| Parameter | Description  |
|-----------|--|
| hint_id   | Numeric ID that uniquely identifies the user-defined hint. Must match an existing hint ID previously specified in a call to the AddUserDefinedHint procedure.  |
| table_id  | Name of the table from which to remove the hint. The name is not case-sensitive. If this value is null and if the table_id parameter was null in the call to the AddUserDefinedHint procedure that added the hint, the hint is no longer used with any version-enabled tables for any SQL statements that specify the hint ID. |
|           | However, if this value is null and if the table_id parameter was <i>not</i> null in the call to the AddUserDefinedHint procedure that added the hint, the RemoveUserDefinedHint procedure will not remove any hints that were defined for the originally specified tables.   |

#### **Usage Notes**

Use this procedure only to remove or modify the effect of a user-defined hint that you previously specified using the AddUserDefinedHint procedure. (See the Usage Notes for that procedure.)

## **Examples**

The following example removes, for the SCOTT.TABLE1 table, the user-defined hint from SQL statements associated with the hint with the hint ID 1101, and causes the default hint to be used instead.

```
EXECUTE DBMS_WM.RemoveUSerDefinedHint (1101, 'scott.table1');
```

# 4.68 RemoveWorkspace

Discards all row versions associated with a workspace and deletes the workspace.

#### **Syntax**



#### **Parameters**

Table 4-60 RemoveWorkspace Procedure Parameters

| Parameter    | Description   |
|--------------|---|
| Parameter    | Description   |
| workspace    | Name of the workspace. The name is case-sensitive.  |
| auto commit  | A Boolean value (TRUE or FALSE).  |
| _            | TRUE (the default) causes the operation to be executed as an autonomous database transaction that will be committed when it finishes.   |
|              | FALSE causes the operation to be executed as part of the caller's open database transaction (if one exists). If there is no open database transaction, the operation is executed in a new database transaction. In either case, the caller is responsible for committing the transaction. For more information, see Autocommitting of Workspace Manager Operations. |
| defer_option | Specifies whether rows and locks associated with the workspace for version-enabled tables are removed or if the removal is to be deferred until later. This allows you to accept or override the value of the REMOVEWORKSPACE_DEFERRED system parameter.  |
|              | The value can be null, OFF, FAST, or REMOVE_LOCKS. For an explanation of the REMOVEWORKSPACE_DEFERRED system parameter and its possible values, see System Parameters for Workspace Manager.  |

#### **Usage Notes**

The RemoveWorkspace operation can only be performed on leaf workspaces (the bottom-most workspaces in a branch in the hierarchy). For an explanation of database workspace hierarchy, see Workspace Hierarchy.

If the workspace being removed is a child workspace, its parent workspace is exclusively locked for the duration of the operation.

There must be no other users in the workspace being removed.

An exception is raised if the user does not have the REMOVE\_WORKSPACE privilege for workspace or the REMOVE\_ANY\_WORKSPACE privilege, if the user does not have sufficient privileges on all tables that need to be modified (including, for example, tables modified by triggers), or if auto\_commit is TRUE and an open transaction exists in a parent or child workspace of any table that needs to be modified.

## **Examples**

The following example removes the NEWWORKSPACE workspace.

EXECUTE DBMS\_WM.RemoveWorkspace('NEWWORKSPACE');

# 4.69 RemoveWorkspaceTree

Discards all row versions associated with a workspace and its descendant workspaces, and deletes the affected workspaces.



#### **Syntax**

#### **Parameters**

Table 4-61 RemoveWorkspaceTree Procedure Parameters

| Parameter     | Description   |
|---------------|---|
| workspace     | Name of the workspace. The name is case-sensitive.  |
| auto commit   | A Boolean value (TRUE or FALSE).  |
| dd60_00/mi/20 | TRUE (the default) causes the operation to be executed as an autonomous database transaction that will be committed when it finishes.   |
|               | FALSE causes the operation to be executed as part of the caller's open database transaction (if one exists). If there is no open database transaction, the operation is executed in a new database transaction. In either case, the caller is responsible for committing the transaction. For more information, see Autocommitting of Workspace Manager Operations. |
| defer_option  | Specifies whether rows and locks associated with the workspace for version-<br>enabled tables are removed or if the removal is to be deferred until later. This<br>allows you to accept or override the value of the REMOVEWORKSPACE_DEFERRED<br>system parameter.  |
|               | The value can be null, OFF, FAST, or REMOVE_LOCKS. For an explanation of the REMOVEWORKSPACE_DEFERRED system parameter and its possible values, see System Parameters for Workspace Manager.  |

#### **Usage Notes**

The RemoveWorkspaceTree operation should be used with extreme caution, because it removes support structures and rolls back changes in a workspace and all its descendants down to the leaf workspace or workspaces. For example, in the hierarchy shown in Workspace Hierarchy, a RemoveWorkspaceTree operation specifying Workspace1 removes Workspace1, Workspace2, and Workspace3. (For an explanation of database workspace hierarchy, see Workspace Hierarchy.)

There must be no other users in workspace or any of its descendant workspaces.

An exception is raised if the user does not have the REMOVE\_WORKSPACE privilege for workspace or any of its descendant workspaces, if the user does not have sufficient privileges on all tables that need to be modified (including, for example, tables modified by triggers), or if auto\_commit is TRUE and an open transaction exists in a parent or child workspace of any table that needs to be modified.

#### **Examples**

The following example removes the NEWWORKSPACE workspace and all its descendant workspaces.

EXECUTE DBMS\_WM.RemoveWorkspaceTree('NEWWORKSPACE');



# 4.70 RenameSavepoint

Renames a savepoint in a specified workspace.

#### **Syntax**

```
DBMS_WM.RenameSavepoint(

workspace_name IN VARCHAR2,
savepoint_name IN VARCHAR2;
new_savepoint_name IN VARCHAR2;
```

#### **Parameters**

#### Table 4-62 RenameSavepoint Procedure Parameters

| Parameter          | Description   |
|--------------------|---|
| workspace_name     | Name of the existing workspace in which the savepoint to be renamed exists. The name is case-sensitive. |
| savepoint_name     | Name of the existing explicit savepoint to be renamed. (Must not be an implicit savepoint.)             |
| new_savepoint_name | New name to be given to the savepoint. Must not be the name of an existing savepoint.                   |

## **Usage Notes**

An exception is raised if the user does not own the workspace or savepoint or does not have the  $\mathtt{WM\_ADMIN}$  system privilege.

### **Examples**

The following example renames savepoint  ${\tt SP1}$  in the LIVE workspace to 2009 milestone.

```
EXECUTE DBMS_WM.RenameSavepoint('LIVE', 'SP11', '2009 milestone');
```

# 4.71 RenameWorkspace

Renames a workspace.

## **Syntax**



#### **Parameters**

**Table 4-63 RenameWorkspace Procedure Parameters** 

| Parameter          | Description   |
|--------------------|---|
| workspace_name     | Name of the existing workspace to be renamed. The name is case-sensitive.   |
| new_workspace_name | New name to be given to the workspace. The new name must not be ${\tt LIVE}$ or the name of an existing workspace, and it must not contain any of the following characters: " (double quotes), ' (single quote), ` (grave accent), or   (vertical bar). |

#### **Usage Notes**

This procedure automatically updates the metadata for existing version-enabled tables to refer to the new workspace name. The time required for the procedure to complete will depend on the number of version-enabled tables.

An exception is raised if the user does not own the workspace or does not have the  $\mbox{WM\_ADMIN}$  system privilege.

## **Examples**

The following example renames workspace WS1 to Construction Project.

```
EXECUTE DBMS WM.RenameWorkspace('WS1', 'Construction Project');
```

## 4.72 ResolveConflicts

Resolves conflicts between workspaces.

#### **Syntax**

Table 4-64 ResolveConflicts Procedure Parameters

| Parameter  | Description   |
|------------|---|
| workspace  | Name of the workspace to check for conflicts with other workspaces. The name is case-sensitive. |
| table_name | Name of the table to check for conflicts. The name is not case-sensitive.                       |



Table 4-64 (Cont.) ResolveConflicts Procedure Parameters

| Parameter        | Description   |
|------------------|---|
| where_clause     | The WHERE clause (excluding the WHERE keyword) identifying the rows to be refreshed from the parent workspace. Example: 'department_id = 20'  |
|                  | Only primary key columns can be specified in the WHERE clause, except in a subquery. The subquery can refer to columns that are not primary keys, but it cannot refer to a version-enabled table.   |
| keep             | Workspace in favor of which to resolve conflicts: PARENT, CHILD, or BASE.   |
| 1                | PARENT causes the parent workspace rows to be copied to the child workspace.  |
|                  | CHILD does not cause the child workspace rows to be copied immediately to the parent workspace. However, the conflict is considered resolved, and the child workspace rows are copied to the parent workspace when the child workspace is merged.   |
|                  | BASE causes the base rows to be copied to the child workspace but not to the parent workspace. However, the conflict is considered resolved; and when the child workspace is merged, the base rows are copied to the parent workspace. Note that BASE is ignored for insert-insert conflicts where a base row does not exist; in this case, the keep parameter value must be PARENT or CHILD. |
| resolve bnase ne | A Boolean value (TRUE or FALSE). Applies only if the value of keep is BASE.   |
| resorve_snase_ne | TRUE allows the resolution of conflicts in favor of the base row, even when the base row was nonexistent, as is the case in an insert-insert conflict.  |
|                  | FALSE (the default) disallows the resolution of conflicts in favor of nonexistent base rows. If a nonexistent base row is encountered while other conflicts are being resolved, the conflict is effectively ignored and will not be considered resolved.  |

This procedure checks the condition identified by the table\_name and where\_clause parameters, and it finds any conflicts between row values in workspace and its parent workspace. This procedure resolves conflicts by using the row values in the parent or child workspace, as specified in the keep parameter; however, the conflict resolution is not actually merged until you commit the transaction (standard database commit operation) and call the CommitResolve procedure to end the conflict resolution session. (For more information about conflict resolution, including an overall view of the process, see Resolving Conflicts Before a Merge or Refresh Operation.)

For example, assume that for Department 20 (DEPARTMENT\_ID = 20), the MANAGER\_NAME in the LIVE and Workspace1 workspaces is tom. Then, the following operations occur:

- 1. The manager\_name for Department 20 is changed in the LIVE database workspace from Tom to Mary.
- 2. The change is committed (a standard database commit operation).
- 3. The manager\_name for Department 20 is changed in Workspace1 from Tom to Franco.
- **4.** The MergeWorkspace procedure is called to merge Workspace1 changes to the LIVE workspace.



At this point, however, a conflict exists with respect to MANAGER\_NAME for Department 20 in Workspace1 (Franco, which conflicts with Mary in the LIVE workspace), and therefore the call to MergeWorkspace does not succeed.

5. The ResolveConflicts procedure is called with the following parameters: ('Workspace1', 'department', 'department id = 20', 'child').

After the MergeWorkspace operation in step 7, the MANAGER\_NAME value will be Franco in both the Workspace1 and LIVE workspaces.

- 6. The change is committed (a standard database commit operation).
- 7. The MergeWorkspace procedure is called to merge Workspace1 changes to the LIVE workspace.

The following considerations apply during a conflict resolution session:

- A ResolveConflicts operation prevents other workspace operations (such as a merge, refresh, or removal) on the target workspace or table until after the CommitResolve or RollbackResolve procedure is executed.
- Multiple sessions can perform ResolveConflicts operations and perform insert, update, and delete operations on the same table. However, during such operations, the target rows are locked. If more than one session attempts to perform an insert, update, or delete operation on the same row or to resolve a conflict affecting the same row, the first session is allowed to continue; and after that session executes the CommitResolve or RollbackResolve procedure, another session is allowed to proceed.

For more information about conflict resolution, see Resolving Conflicts Before a Merge or Refresh Operation.

#### **Examples**

The following example resolves conflicts involving rows in the DEPARTMENT table in Workspace1 where DEPARTMENT\_ID is 20, and uses the values in the child workspace to resolve all such conflicts. It then merges the results of the conflict resolution by first committing the transaction (standard commit) and then calling the MergeWorkspace procedure.

```
EXECUTE DBMS_WM.BeginResolve ('Workspace1');
EXECUTE DBMS_WM.ResolveConflicts ('Workspace1', 'department', 'department_id = 20', 'child');
COMMIT;
EXECUTE DBMS WM.CommitResolve ('Workspace1');
```

# 4.73 RevokeGraphPriv

Revokes (removes) privileges on multiparent graph workspaces from users and roles for a specified leaf workspace.

#### **Syntax**



#### **Parameters**

Table 4-65 RevokeGraphPriv Procedure Parameters

| Parameter      | Description   |
|----------------|---|
| priv_types     | A string of one or more keywords representing privileges. (Privilege Management with Workspace Manager discusses Workspace Manager privileges.) Use commas to separate privilege keywords. The available keywords are ACCESS_WORKSPACE, MERGE_WORKSPACE, CREATE_WORKSPACE, REMOVE_WORKSPACE, and ROLLBACK_WORKSPACE.  |
| leaf_workspace | Name of the leaf workspace in the directed acyclic graph. (Leaf workspaces, directed acyclic graphs, and other concepts related to multiparent workspaces are explained in Multiparent Workspaces.) The name is case-sensitive.   |
| grantee        | Name of the user (can be the <code>PUBLIC</code> user group) or role from which to revoke <code>priv_types</code> .   |
| node_types     | List of letters (in parentheses and comma-delimited) representing the types of nodes on which to revoke the privileges: $\mathbb R$ for the root of the graph, $\mathbb I$ for the specified intermediate node, $\mathbb L$ for the leaf of the graph. The default is all types of nodes.   |
| auto commit    | A Boolean value (TRUE or FALSE).  |
|                | TRUE (the default) causes the operation to be executed as an autonomous database transaction that will be committed when it finishes.   |
|                | FALSE causes the operation to be executed as part of the caller's open database transaction (if one exists). If there is no open database transaction, the operation is executed in a new database transaction. In either case, the caller is responsible for committing the transaction. For more information, see Autocommitting of Workspace Manager Operations. |

#### **Usage Notes**

Contrast this procedure with RevokeWorkspacePriv , which grants workspace-level Workspace Manager privileges on workspaces other than multiparent graph workspaces.

To grant workspace-level privileges on multiparent graph workspaces, use the GrantGraphPriv procedure.

An exception is raised if one or more of the following apply:

- grantee is not a valid user or role in the database.
- You were not the grantor of priv types to grantee.
- auto\_commit is TRUE and an open transaction exists in a parent or child workspace of any table that needs to be modified.

#### **Examples**

The following example disallows user Smith from accessing all types of nodes in the directed acyclic graph in which the NEWWORKSPACE workspace is the leaf workspace and from merging changes in these workspaces.



```
EXECUTE DBMS_WM.RevokeWorkspacePriv ('ACCESS_WORKSPACE, MERGE_WORKSPACE',
'NEWWORKSPACE', 'Smith');
```

# 4.74 RevokeSystemPriv

Revokes (removes) system-level privileges from users and roles.

#### **Syntax**

#### **Parameters**

Table 4-66 RevokeSystemPriv Procedure Parameters

| Parameter   | Description   |
|-------------|---|
| priv_types  | A string of one or more keywords representing privileges. (Privilege Management with Workspace Manager discusses Workspace Manager privileges.) Use commas to separate privilege keywords. The available keywords are ACCESS_ANY_WORKSPACE, MERGE_ANY_WORKSPACE, CREATE_ANY_WORKSPACE, REMOVE_ANY_WORKSPACE, and ROLLBACK_ANY_WORKSPACE.                            |
| grantee     | Name of the user (can be the PUBLIC user group) or role from which to revoke priv_types.  |
| auto_commit | A Boolean value (TRUE or FALSE).  |
|             | TRUE (the default) causes the operation to be executed as an autonomous database transaction that will be committed when it finishes.   |
|             | FALSE causes the operation to be executed as part of the caller's open database transaction (if one exists). If there is no open database transaction, the operation is executed in a new database transaction. In either case, the caller is responsible for committing the transaction. For more information, see Autocommitting of Workspace Manager Operations. |

#### **Usage Notes**

Contrast this procedure with RevokeWorkspacePriv , which revokes workspace-level Workspace Manager privileges with keywords in the form xxx\_WORKSPACE (ACCESS\_WORKSPACE, MERGE\_WORKSPACE, and so on).

To grant system-level privileges, use the GrantSystemPriv procedure.

An exception is raised if one or more of the following apply:

- grantee is not a valid user or role in the database.
- You were not the grantor of priv\_types to grantee.
- auto\_commit is TRUE and an open transaction exists in a parent or child workspace of any table that needs to be modified.

#### **Examples**

The following example disallows user Smith from accessing workspaces and merging changes in workspaces.



```
EXECUTE DBMS_WM.RevokeSystemPriv ('ACCESS_ANY_WORKSPACE, MERGE_ANY_WORKSPACE', 'Smith');
```

# 4.75 RevokeWorkspacePriv

Revokes (removes) workspace-level privileges from users and roles for a specified workspace.

#### **Syntax**

#### **Parameters**

Table 4-67 RevokeWorkspacePriv Procedure Parameters

| Parameter   | Description   |
|-------------|---|
| priv_types  | A string of one or more keywords representing privileges. (Privilege Management with Workspace Manager discusses Workspace Manager privileges.) Use commas to separate privilege keywords. The available keywords are ACCESS_WORKSPACE, MERGE_WORKSPACE, CREATE_WORKSPACE, REMOVE_WORKSPACE, and ROLLBACK_WORKSPACE.  |
| workspace   | Name of the workspace. The name is case-sensitive.  |
| grantee     | Name of the user (can be the <code>PUBLIC</code> user group) or role from which to revoke <code>priv_types</code> .   |
| auto commit | A Boolean value (TRUE or FALSE).  |
| ddo_oonanii | TRUE (the default) causes the operation to be executed as an autonomous database transaction that will be committed when it finishes.   |
|             | FALSE causes the operation to be executed as part of the caller's open database transaction (if one exists). If there is no open database transaction, the operation is executed in a new database transaction. In either case, the caller is responsible for committing the transaction. For more information, see Autocommitting of Workspace Manager Operations. |

#### **Usage Notes**

Contrast this procedure with RevokeSystemPriv , which revokes system-level Workspace Manager privileges with keywords in the form xxx\_ANY\_WORKSPACE (ACCESS\_ANY\_WORKSPACE, MERGE\_ANY\_WORKSPACE, and so on). Also contrast this procedure with RevokeGraphPriv , which grants workspace-level Workspace Manager privileges on multiparent graph workspaces

To grant workspace-level privileges, use the GrantWorkspacePriv procedure.

An exception is raised if one or more of the following apply:

- grantee is not a valid user or role in the database.
- You were not the grantor of priv types to grantee.



 auto\_commit is TRUE and an open transaction exists in a parent or child workspace of any table that needs to be modified.

#### **Examples**

The following example disallows user Smith from accessing the NEWWORKSPACE workspace and merging changes in that workspace.

```
EXECUTE DBMS_WM.RevokeWorkspacePriv ('ACCESS_WORKSPACE, MERGE_WORKSPACE',
'NEWWORKSPACE', 'Smith');
```

# 4.76 RollbackBulkLoading

Rolls back changes made to a version-enabled table during a bulk load operation.

## **Syntax**

#### **Parameters**

Table 4-68 RollbackBulkLoading Procedure Parameters

| Parameter         | Description  |
|-------------------|--|
| table_name        | Name of the version-enabled table into which data will be bulk loaded. The name is not case-sensitive.   |
| ignore_last_error | A Boolean value (TRUE or FALSE).  TRUE ignores the last error, if any, that occurred during the previous call to the RollbackBulkLoading procedure. Information about the last error is stored in the USER_WM_VT_ERRORS and ALL_WM_VT_ERRORS static data dictionary views, which are described in Workspace Manager Static Data Dictionary Views . See the Usage Notes for more information. |
|                   | FALSE (the default) does not ignore the last error, if any, that occurred during the previous call to the RollbackBulkLoading procedure.   |

#### **Usage Notes**

For information about the requirements for bulk loading data into version-enabled tables, see Bulk Loading into Version-Enabled Tables.

This procedure re-creates all the views that were dropped by the BeginBulkLoading procedure.

If a call to the RollbackBulkLoading procedure fails, you should try to fix the cause of the error. Examine the USER\_WM\_VT\_ERRORS and ALL\_WM\_VT\_ERRORS static data dictionary views to see the SQL statement and error message. Fix the cause of the error, and then call the RollbackBulkLoading procedure again with the default <code>ignore\_last\_error</code> parameter value of <code>FALSE</code>. However, if the call still fails and you cannot fix the cause of the error, and if you are sure that it is safe and appropriate to ignore this error, then you have the option to ignore the error by calling the RollbackBulkLoading procedure with the



ignore\_last\_error parameter value of TRUE. Note that you are responsible for ensuring that it is safe and appropriate to ignore the error.

An exception is raised if one or more of the following apply:

- table name does not exist.
- table name is not version-enabled.
- The BeginBulkLoading procedure has not been called on the table.
- The user does not own the table or does not have the WM ADMIN system privilege.

#### **Examples**

The following example rolls back changes made to  $\[mathbb{EMP}$  table during a bulk load operation.

```
EXECUTE DBMS WM.RollbackBulkLoading ('EMP');
```

## 4.77 RollbackDDL

Rolls back (cancels) DDL (data definition language) changes made during a DDL session for a specified table, and ends the DDL session.

#### **Syntax**

```
DBMS_WM.RollbackDDL(
    table name IN VARCHAR2);
```

#### **Parameters**

Table 4-69 RollbackDDL Procedure Parameters

| Parameter  | Description  |
|------------|--|
| table_name | Name of the version-enabled table. The name is not case-sensitive. |

#### **Usage Notes**

This procedure rolls back (cancels) changes that were made to a version-enabled table and to any indexes and triggers based on the version-enabled table during a DDL session. It also deletes the *<table-name>\_LTS* skeleton table that was created by the BeginDDL procedure.

For detailed information about performing DDL operations related to version-enabled tables, see DDL Operations Related to Version-Enabled Tables.

An exception is raised if one or more of the following apply:

- table name does not exist or is not version-enabled.
- An open DDL session does not exist for table\_name. (That is, the BeginDDL procedure has not been called specifying this table, or the CommitDDL or RollbackDDL procedure was already called specifying this table.)



#### **Examples**

The following example begins a DDL session, adds a column named COMMENTS to the COLA\_MARKETING\_BUDGET table by using the skeleton table named COLA MARKETING BUDGET LTS, and ends the DDL session by canceling the change.

```
EXECUTE DBMS_WM.BeginDDL('COLA_MARKETING_BUDGET');
ALTER TABLE cola_marketing_budget_lts ADD (comments VARCHAR2(100));
EXECUTE DBMS WM.RollbackDDL('COLA MARKETING BUDGET');
```

## 4.78 RollbackResolve

Quits a conflict resolution session and discards all changes in the workspace since the BeginResolve procedure was executed.

### **Syntax**

```
DBMS_WM.RollbackResolve(
    workspace IN VARCHAR2);
```

#### **Parameters**

#### Table 4-70 RollbackResolve Procedure Parameters

| Parameter | Description  |
|-----------|--|
| workspace | Name of the workspace. The name is case-sensitive. |

#### **Usage Notes**

This procedure quits the current conflict resolution session (started by the BeginResolve procedure), and discards all changes in the workspace since the start of the conflict resolution session. Contrast this procedure with CommitResolve, which saves all changes.

While the conflict resolution session is being rolled back, the workspace is frozen in <code>lwriter</code> mode, as explained in Freezing and Unfreezing Workspaces.

For more information about conflict resolution, see Resolving Conflicts Before a Merge or Refresh Operation.

An exception is raised if one or more of the following apply:

- There are one or more open database transactions in workspace.
- The procedure was called by a user that does not have the WM\_ADMIN system privilege or that did not execute the BeginResolve procedure on workspace.

## **Examples**

The following example quits the conflict resolution session in Workspace1 and discards all changes.

```
EXECUTE DBMS WM.RollbackResolve ('Workspace1');
```



# 4.79 RollbackTable

Discards all changes made in the workspace to a specified table (all rows or as specified in the WHERE clause).

## **Syntax**

```
DBMS_WM.RollbackTable(
workspace IN VARCHAR2,
table_id IN VARCHAR2,
sp_name IN VARCHAR2 DEFAULT '',
where_clause IN VARCHAR2 DEFAULT '',
remove_locks IN BOOLEAN DEFAULT TRUE,
auto_commit IN BOOLEAN DEFAULT TRUE);
```

Table 4-71 RollbackTable Procedure Parameters

| Parameter    | Description   |
|--------------|---|
| workspace    | Name of the workspace. The name is case-sensitive.  |
| table_id     | Name of the table containing rows to be discarded. The name is not case-sensitive.  |
| sp_name      | Name of the savepoint to which to roll back. The name is case-sensitive. The default is to discard all changes (that is, ignore any savepoints).  |
| where_clause | The WHERE clause (excluding the WHERE keyword) identifying the rows to be discarded. Example: 'department_id = 20'  |
|              | Only primary key columns can be specified in the WHERE clause, except in a subquery. The subquery can refer to columns that are not primary keys, but it cannot refer to a version-enabled table.   |
|              | If the where_clause parameter is not specified, all rows that meet the criteria of the other parameters are discarded.  |
| remove_locks | A Boolean value (TRUE or FALSE).  |
| 100.00       | TRUE (the default) releases those locks on rows in the parent workspace that satisfy the condition in the where_clause parameter and that were not versioned in the child workspace. This option has no effect if a savepoint is specified (sp_name parameter).   |
|              | FALSE does not release any locks in the parent workspace.   |
| auto commit  | A Boolean value (TRUE or FALSE).  |
| aaco_commite | ${\tt TRUE}$ (the default) causes the operation to be executed as an autonomous database transaction that will be committed when it finishes.   |
|              | FALSE causes the operation to be executed as part of the caller's open database transaction (if one exists). If there is no open database transaction, the operation is executed in a new database transaction. In either case, the caller is responsible for committing the transaction. For more information, see Autocommitting of Workspace Manager Operations. |



You cannot roll back to a savepoint if any implicit savepoints were created since the specified savepoint, unless you first merge or remove the descendant workspaces that caused the implicit savepoints to be created. For example, referring to Figure 1-2 in Using Savepoints, the user in Workspace1 cannot roll back to savepoint SP1 until Workspace3 (which caused implicit savepoint SPc to be created) is merged or removed.

An exception is raised if one or more of the following apply:

- workspace does not exist.
- You do not have the privilege to roll back workspace or any affected table.
- A database transaction affecting table id is open in any workspace.
- auto\_commit is TRUE and an open transaction exists in a parent or child workspace of any table that needs to be modified.

## **Examples**

The following example rolls back all changes made to the EMP table (in the USER3 schema) in the NEWWORKSPACE workspace since that workspace was created.

```
EXECUTE DBMS WM.RollbackTable ('NEWWORKSPACE', 'user3.emp');
```

## 4.80 RollbackToSP

Discards all data changes made in the workspace to version-enabled tables since the specified savepoint.

#### **Syntax**

Table 4-72 RollbackToSP Procedure Parameters

| Parameter      | Description   |
|----------------|---|
| workspace      | Name of the workspace. The name is case-sensitive.  |
| savepoint_name | Name of the savepoint to which to roll back changes. The name is case-<br>sensitive.  |
| auto commit    | A Boolean value (TRUE or FALSE).  |
| 000_0020       | TRUE (the default) causes the operation to be executed as an autonomous database transaction that will be committed when it finishes.   |
|                | FALSE causes the operation to be executed as part of the caller's open database transaction (if one exists). If there is no open database transaction, the operation is executed in a new database transaction. In either case, the caller is responsible for committing the transaction. For more information, see Autocommitting of Workspace Manager Operations. |



While this procedure is executing, the workspace is frozen in NO ACCESS mode.

Contrast this procedure with RollbackWorkspace, which rolls back all changes made since the creation of the workspace.

You cannot roll back to a savepoint if any implicit savepoints were created since the specified savepoint, unless you first merge or remove the descendant workspaces that caused the implicit savepoints to be created. For example, referring to Figure 1-2 in Using Savepoints, the user in Workspace1 cannot roll back to savepoint SP1 until Workspace3 (which caused implicit savepoint SPc to be created) is merged or removed.

An exception is raised if one or more of the following apply:

- workspace does not exist.
- savepoint name does not exist.
- auto\_commit is TRUE and an open transaction exists in a parent or child workspace
  of any table that needs to be modified.
- One or more implicit savepoints were created in workspace after savepoint\_name, and the descendant workspaces that caused the implicit savepoints to be created still exist.
- You do not have the privilege to roll back workspace or any affected table.
- Any sessions are in workspace.

#### **Examples**

The following example rolls back any changes made in the NEWWORKSPACE workspace to all tables since the creation of Savepoint1.

```
EXECUTE DBMS WM.RollbackToSP ('NEWWORKSPACE', 'Savepoint1');
```

# 4.81 RollbackWorkspace

Discards all data changes made in the workspace to version-enabled tables.

#### **Syntax**

**Table 4-73 RollbackWorkspace Procedure Parameters** 

| Parameter | Description  |
|-----------|--|
| workspace | Name of the workspace. The name is case-sensitive. |



Table 4-73 (Cont.) RollbackWorkspace Procedure Parameters

| Parameter   | Description   |
|-------------|---|
| auto commit | A Boolean value (TRUE or FALSE).  |
|             | TRUE (the default) causes the operation to be executed as an autonomous database transaction that will be committed when it finishes.   |
|             | FALSE causes the operation to be executed as part of the caller's open database transaction (if one exists). If there is no open database transaction, the operation is executed in a new database transaction. In either case, the caller is responsible for committing the transaction. For more information, see Autocommitting of Workspace Manager Operations. |

#### **Usage Notes**

Only leaf workspaces can be rolled back. That is, a workspace cannot be rolled back if it has any descendant workspaces. (For an explanation of workspace hierarchy, see Workspace Hierarchy.)

Contrast this procedure with RollbackToSP, which rolls back changes to a specified savepoint.

Like the RemoveWorkspace procedure, RollbackWorkspace deletes the data in the workspace; however, unlike the RemoveWorkspace procedure, RollbackWorkspace does not delete the Workspace Manager workspace structure.

While this procedure is executing, the specified workspace is frozen in NO\_ACCESS mode, as explained in Freezing and Unfreezing Workspaces.

An exception is raised if one or more of the following apply:

- workspace has any descendant workspaces.
- workspace does not exist.
- auto\_commit is TRUE and an open transaction exists in a parent or child workspace of any table that needs to be modified.
- You do not have the privilege to roll back workspace or any affected table.
- Any sessions are in workspace.

#### **Examples**

The following example rolls back any changes made in the NEWWORKSPACE workspace since that workspace was created.

EXECUTE DBMS\_WM.RollbackWorkspace ('NEWWORKSPACE');

### 4.82 SetCaptureEvent

Enables or disables the capture of all Workspace Manager events or events of a specific type.



#### **Syntax**

```
DBMS_WM.SetCaptureEvent(
   event_name     IN VARCHAR2,
   capture     IN VARCHAR2 DEFAULT 'ON');
```

#### **Parameters**

**Table 4-74 SetCaptureEvent Procedure Parameters** 

| Parameter  | Description   |
|------------|---|
| event_name | One of the following values: ALL_EVENTS, TABLE_MERGE_W_REMOVE_DATA, TABLE_MERGE_WO_REMOVE_DATA, TABLE_REFRESH, TABLE_ROLLBACK, WORKSPACE_COMPRESS, WORKSPACE_CREATE, WORKSPACE_MERGE_W_REMOVE, WORKSPACE_MERGE_WO_REMOVE, WORKSPACE_REFRESH, WORKSPACE_REMOVE, WORKSPACE_ROLLBACK, WORKSPACE_VERSION. |
|            | ALL_EVENTS includes all Workspace Manager events. The other values reflect specific event types, which are listed and explained in List of Workspace Manager Events.  |
| capture    | ON (the default) enables the capture of event_name events.  OFF disables the capture of event_name events.  |

#### **Usage Notes**

For information about Workspace Manager events, see Workspace Manager Events.

This procedure requires that the Workspace Manager system parameter <code>ALLOW\_CAPTURE\_EVENTS</code> be set to <code>ON</code>. To check the value of a Workspace Manager system parameter, use the <code>GetSystemParameter</code> procedure; to set a Workspace Manager system parameter, use the <code>SetSystemParameter</code> procedure.

You can use this procedure to control which types of events are captured. For example, you can enable the capture of all events, and then disable the capture of a few types of events; or you can disable the capture of all events, and then enable the capture of a few types of events.

To see which types of events are currently being captured, examine the <a href="https://www.events.info">WM\_EVENTS\_INFO</a> in <a href="https://www.events.info">WM\_EVENTS\_INFO</a>.

If this procedure completes successfully, it commits the caller's open database transaction.

An exception is raised if one or more of the following apply:

- You do not have the WM ADMIN system privilege.
- The value of the ALLOW\_CAPTURE\_EVENTS system parameter is OFF and you are trying to set event name to ON (the default value for that parameter).
- event name is not valid.



#### **Examples**

The following example captures all Workspace Manager events except workspace compression events, by first specifying that all events are to be captured, and then excluding workspace compression events.

```
-- Allow Workspace Manager events to be captured. (Required for SetCaptureEvent)

EXECUTE DBMS_WM.SetSystemParameter ('ALLOW_CAPTURE_EVENTS', 'ON');

-- Start capturing all Workspace Manager events.

EXECUTE DBMS_WM.SetCaptureEvent ('ALL_EVENTS','ON');

-- Exclude workspace compression events.

EXECUTE DBMS WM.SetCaptureEvent ('WORKSPACE COMPRESS','OFF');
```

### 4.83 SetCompressWorkspace

Creates rows in the WM\_COMPRESSIBLE\_TABLES metadata view with information about version-enabled tables that need to be compressed if workspace compression operations are performed.

#### **Syntax**

```
DBMS_WM.SetCompressWorkspace(
  workspace IN VARCHAR2,
  firstSP IN VARCHAR2 DEFAULT NULL,
  secondSP IN VARCHAR2 DEFAULT NULL);
```

#### **Parameters**

**Table 4-75 SetCompressWorkspace Procedure Parameters** 

| Parameter | Description  |
|-----------|--|
| workspace | Name of the workspace. The name is case-sensitive.   |
| firstSP   | Savepoint on the first version of the compression range. Savepoint names are case-sensitive.   |
|           | If only workspace and firstSP are specified, all rows in version-enabled tables affected between workspace creation and firstSP are checked to see if they need to be compressed in a workspace compression operation is performed.                                    |
|           | If workspace, firstSP, and secondSP are specified, all rows in version-enabled tables affected between firstSP and secondSP are checked.   |
|           | If only workspace is specified (no savepoints), all rows in version-enabled tables are checked.  |
| secondSP  | Savepoint on the first version of the compression range. All rows in version-<br>enabled tables from firstSP to secondSP are checked to see if they need to be<br>compressed in a workspace compression operation is performed. Savepoint<br>names are case-sensitive. |

#### **Usage Notes**

You can (but do not need to) use this procedure before calling the CompressWorkspace or CompressWorkspaceTree procedure.



This procedure creates rows in the WM\_COMPRESSIBLE\_TABLES metadata view (described in WM\_COMPRESSIBLE\_TABLES) only for version-enabled tables that would need to be compressed during a workspace compression operation.

#### **Examples**

The following example creates rows in the WM\_COMPRESSIBLE\_TABLES metadata view for any version-enabled tables that would need to be compressed during an operation that compressed the B focus 1 workspace.

```
EXECUTE DBMS WM.SetCompressWorkspace ('B focus 1');
```

### 4.84 SetConflictWorkspace

Determines whether or not conflicts exist between a workspace and its parent.

#### **Syntax**

```
DBMS_WM.SetConflictWorkspace(
   workspace IN VARCHAR2);
```

#### **Parameters**

**Table 4-76 SetConflictWorkspace Procedure Parameters** 

| Parameter | Description  |
|-----------|--|
| workspace | Name of the workspace. The name is case-sensitive. |

#### **Usage Notes**

This procedure checks for any conflicts between workspace and its parent workspace, and it modifies the content of the <table\_name>\_CONF views (explained in xxx\_CONF Views) as needed.

A SELECT operation from the <table\_name>\_CONF views for all tables modified in a workspace displays all rows in the workspace that are in conflict with the parent workspace. (To obtain a list of tables that have conflicts for the current conflict workspace setting, use the SQL statement SELECT \* FROM ALL\_WM\_VERSIONED\_TABLES WHERE conflict = 'YES';. The SQL statement SELECT \* FROM <table\_name>\_CONF displays conflicts for <table\_name> between the current workspace and its parent workspace.)

Any conflicts must be resolved before a workspace can be merged or refreshed. To resolve a conflict, you must use the ResolveConflicts procedure, and then merge the result of the resolution by using the MergeWorkspace procedure.

#### **Examples**

The following example checks for any conflicts between B\_focus\_2 and its parent workspace, and modifies the contents of the <table\_name>\_CONF views as needed.

```
EXECUTE DBMS_WM.SetConflictWorkspace ('B_focus_2');
```



### 4.85 SetDiffVersions

Finds differences in values in version-enabled tables for two savepoints and their common ancestor (base). It modifies the contents of the differences views that describe these differences.

#### **Syntax**

```
DBMS_WM.SetDiffVersions(
   workspace1 IN VARCHAR2,
   workspace2 IN VARCHAR2,
   onlyModified IN BOOLEAN DEFAULT FALSE);

Or

DBMS_WM.SetDiffVersions(
   workspace1 IN VARCHAR2,
   savepoint1 IN VARCHAR2,
   workspace2 IN VARCHAR2,
   savepoint2 IN VARCHAR2,
   onlyModified IN BOOLEAN DEFAULT FALSE);
```

#### **Parameters**

#### Table 4-77 SetDiffVersions Procedure Parameters

| Parameter    | Description   |
|--------------|---|
| workspace1   | Name of the first workspace to be checked for differences in version-enabled tables. The name is case-sensitive.  |
| savepoint1   | Name of the savepoint in workspace1 for which values are to be checked. The name is case-sensitive.   |
|              | If <code>savepoint1</code> and <code>savepoint2</code> are not specified, the rows in version-enabled tables for the <code>LATEST</code> savepoint in each workspace are checked. (The <code>LATEST</code> savepoint is explained in Using Savepoints.)   |
| workspace2   | Name of the second workspace to be checked for differences in version-enabled tables. The name is case-sensitive.   |
| savepoint2   | Name of the savepoint in workspace2 for which values are to be checked. The name is case-sensitive.   |
| onlyModified | A Boolean value (TRUE or FALSE).  |
| 1            | TRUE removes from the _DIFF any rows that have a $\mathbb{NC}$ (no change) or $\mathbb{NE}$ (nonexistent) value for the WM_CODE column. This improves the performance of the view when these rows are not needed. As such, each primary key can have from one through three rows, instead of the usual three. |
|              | FALSE (the default) causes queries on the _DIFF view to always return three rows for each primary key value: one for the base row, and one for each of the specified savepoints.  |

#### **Usage Notes**

This procedure modifies the contents of the differences views (xxx\_DIFF), which are described in xxx\_DIFF Views. Each call to the procedure populates one or more sets of three rows, each set consisting of:



- Values for the common ancestor
- Values for workspace1 (savepoint1 or LATEST savepoint values)
- Values for workspace2 (savepoint2 or LATEST savepoint values)

You can then select rows from the appropriate xxx\_DIFF view or views to check comparable table values in the two savepoints and their common ancestor. The common ancestor (or base) is identified as DiffBase in xxx\_DIFF view rows.

#### **Examples**

The following example checks the differences in version-enabled tables for the  $B_focus_1$  and  $B_focus_2$  workspaces. (The output has been reformatted for readability.)

```
-- Add rows to difference view: COLA_MARKETING_BUDGET_DIFF EXECUTE DBMS_WM.SetDiffVersions ('B_focus_1', 'B_focus_2');
-- View the rows that were just added.
SELECT * from COLA MARKETING BUDGET DIFF;
```

| PRODUCT_ID | PRODUCT_NAME | MANAGER | BUDGET | WM_DIFFVER        | WMCODE |
|------------|--------------|---------|--------|-------------------|--------|
|            |              |         |        |                   |        |
| 1          | cola_a       | Alvarez | 2      | DiffBase          | NC     |
| 1          | cola_a       | Alvarez | 1.5    | B_focus_1, LATEST | U      |
| 1          | cola_a       | Alvarez | 2      | B_focus_2, LATEST | NC     |
| 2          | cola_b       | Burton  | 2      | DiffBase          | NC     |
| 2          | cola_b       | Beasley | 3      | B_focus_1, LATEST | U      |
| 2          | cola_b       | Burton  | 2.5    | B_focus_2, LATEST | U      |
| 3          | cola_c       | Chen    | 1.5    | DiffBase          | NC     |
| 3          | cola_c       | Chen    | 1      | B_focus_1, LATEST | U      |
| 3          | cola_c       | Chen    | 1.5    | B_focus_2, LATEST | NC     |
| 4          | cola_d       | Davis   | 3.5    | DiffBase          | NC     |
| 4          | cola_d       | Davis   | 3      | B_focus_1, LATEST | U      |
| 4          | cola_d       | Davis   | 2.5    | B_focus_2, LATEST | U      |

12 rows selected.

xxx\_DIFF Views explains how to interpret and use the information in the differences (xxx\_DIFF) views.

# 4.86 SetLockingOFF

Disables Workspace Manager locking for the current session.

#### **Syntax**

DBMS WM.SetLockingOFF();

#### **Parameters**

None.

#### **Usage Notes**

This procedure turns off Workspace Manager locking that was set on by the SetLockingON procedure. Existing locks applied by this session remain locked. All new changes by this session are not locked.



#### **Examples**

The following example sets locking off for the session.

EXECUTE DBMS\_WM.SetLockingOFF;

## 4.87 SetLockingON

Enables Workspace Manager locking for the current session.

#### **Syntax**

DBMS\_WM.SetLockingON(
 lockmode IN VARCHAR2);

#### **Parameters**

**Table 4-78 SetLockingON Procedure Parameters** 

| Parameter | Description  |
|-----------|--|
| lockmode  | Locking mode. Must be E, WE, VE, S, or C.  |
|           | $\mathbb{E}$ (exclusive) mode locks the rows in the previous version and the corresponding rows in the current version; no other users in the workspace for either version can change any values.  |
|           | WE (workspace-exclusive) mode locks the rows in the previous version and the corresponding rows in the current version such that only the user that set the lock can change the values in the current workspace; however, other users in other workspaces can change the values. |
|           | VE (version-exclusive) mode locks the rows in the previous version and the corresponding rows in the current version such that only the user that set the lock can change the values; no other users (in any workspace) can change the values.                                   |
|           | S (shared) mode locks the rows in the previous version and the corresponding rows in the current version; however, other users in the workspace for the current version (but no users in the workspace for the previous version) can change values in these rows.                |
|           | C (carry-forward) mode locks rows in the current workspace with the same locking mode as the corresponding rows in the previous version. (If a row is not locked in the previous version, its corresponding row in the current version is not locked.)                           |

#### **Usage Notes**

This procedure affects Workspace Manager locking, which occurs in addition to any standard Oracle database locking. Workspace Manager locks can be used to prevent conflicts. When a user locks a row, the corresponding row in the parent workspace is also locked. Thus, when this workspace merges with the parent at merge time, it is guaranteed that this row will not have a conflict.

For information about Workspace Manager lock management, see Lock Management with Workspace Manager.

Exclusive locking (lockmode value of  ${\tt E}$ ) prevents the use of what-if scenarios in which different values for one or more columns are tested. Thus, plan any testing of scenarios when exclusive locking is not in effect.



Locking is enabled at the user session level, and the locking mode stays in effect until any of the following occurs:

- The session goes to another workspace or connects to the database, in which case the locking mode is set to c (carry-forward) unless another locking mode has been specified using the SetWorkspaceLockModeON procedure.
- The session executes the SetLockingOFF procedure.

The locks remain in effect for the duration of the workspace, unless unlocked by the UnlockRows procedure. (Existing locks are not affected by the SetLockingOFF procedure.)

There are no specific privileges associated with locking. Any session that can go to a workspace can set locking on.

#### **Examples**

The following example sets exclusive locking on for the session.

```
EXECUTE DBMS WM.SetLockingON ('E');
```

All rows locked by this user remain locked until the workspace is merged or rolled back.

### 4.88 SetMultiWorkspaces

Makes the specified workspace or workspaces visible in the multiworkspace views for version-enabled tables.

#### **Syntax**

```
DBMS_WM.SetMultiWorkspaces(
    workspaces IN VARCHAR2);
```

#### **Parameters**

**Table 4-79 SetMultiWorkspaces Procedure Parameters** 

| Parameter  | Description   |
|------------|---|
| workspaces | The workspace or workspaces for which information is to be added to the multiworkspace views (described in xxx_MW Views). The workspace names are case-sensitive. |
|            | To specify more than one workspace (but no more than eight), use a comma to separate workspace names. For example: 'workspace1, workspace2'                       |

#### **Usage Notes**

This procedure adds rows to the multiworkspace views (xxx\_MW). See xxx\_MW Views for information about the contents and uses of these views.

To see the names of workspaces visible in the multiworkspace views, use the GetMultiWorkspaces function.

An exception is raised if one or more of the following apply:



- The user does not have the privilege to go to one or more of the workspaces named in workspaces.
- A workspace named in workspaces is not valid.

#### **Examples**

The following example adds information to the multiworkspace views for version-enabled tables in the  $\tt B \ focus \ 1$  workspace.

```
EXECUTE DBMS WM.SetMultiWorkspaces ('B focus 1');
```

The following example shows the use of the SetMultiWorkspaces procedure to view information without leaving the current workspace, and the use of the GotoWorkspace procedure to view the same information.

```
-- These two pairs of statements select the same information.

EXECUTE DBMS_WM.SetMultiWorkspaces ('myworkspace');

SELECT * from mytable_mw;

EXECUTE DBMS_WM.GotoWorkspace ('myworkspace');

SELECT * from mytable;
```

To select only the rows modified in myworkspace, change the first SELECT statement in the preceding example to the following:

```
SELECT * from mytable mw WHERE wm modified by = 'myworkspace';
```

The following example shows the latest rows in the combined ancestor versions of the workspaces named myworkspace and yourworkspace. If the same row is selected from more than workspace, that row is shown only once. Note that there may be more than one row for a primary key because different workspaces might be selecting different versions of the primary key.

```
EXECUTE DBMS_WM.SetMultiWorkspaces ('myworkspace, yourworkspace');
SELECT * from mytable mw;
```

# 4.89 SetSystemParameter

Sets the value of a Workspace Manager system parameter.

#### **Syntax**

```
DBMS_WM.SetSystemParameter(
   name IN VARCHAR2,
   value IN VARCHAR2);
```

#### **Parameters**

Table 4-80 SetSystemParameter Procedure Parameters

| Parameter | Description  |
|-----------|--|
| name      | Name of the Workspace Manager system parameter for which to set the value.  The name must be one of the parameter names listed in the table in System  Parameters for Workspace Manager. |
| value     | Value for the specified Workspace Manager system parameter, as explained in the table in System Parameters for Workspace Manager.  |

#### **Usage Notes**

For information about Workspace Manager system parameters, see System Parameters for Workspace Manager.

If this procedure completes successfully, it commits the caller's open database transaction.

An exception is raised if one or more of the following apply:

- The user does not have the WM ADMIN system privilege.
- The system parameter name is not valid.
- The value is not valid for the system parameter.
- You tried to disallow capturing of events, and one or more types of events were being captured. You must first disable the capturing of all events (for example, by calling the SetCaptureEvent procedure and specifying ALL\_EVENTS for event\_type and OFF for capture).
- You tried to disallow multiparent workspaces, and one or more multiparent
  workspaces already existed. You must first ensure that all workspaces have no
  more than one parent workspace (for example, by calling the
  RemoveAsParentWorkspace procedure as needed).
- You tried to disallow nested table columns, and one or more tables with a nested table column were version-enabled. You must first disable versioning on all tables with nested table columns.
- You tried to change CR\_WORKSPACE\_MODE or NONCR\_WORKSPACE\_MODE to
   PESSIMISTIC\_LOCKING, and data exists in a non-LIVE workspace for the
   corresponding type of workspace (continually refreshed or not continually
   refreshed).

#### **Examples**

The following example allows multiparent workspaces (described in Multiparent Workspaces) to be created.

```
EXECUTE DBMS_WM.SetSystemParameter ('ALLOW_MULTI_PARENT_WORKSPACES', 'ON');
```

### 4.90 SetTriggerEvents

Enables the execution of a trigger for a specified set of triggering events. The trigger will not be executed for events not specified

#### **Syntax**



#### **Parameters**

Table 4-81 SetTriggerEvents Procedure Parameters

| Parameter     | Description  |
|---------------|--|
| triggerName   | Name of the trigger for which to set one or more events.   |
| triggerEvents | A comma-delimited list of trigger event names, where each trigger event name is one of the following string constants: |
|               | DBMS_WM.DML: Only for DML operations.  |
|               | DBMS_WM.TABLE_IMPORT: Import table (using the Import procedure).   |
|               | DBMS_WM.TABLE_MERGE_W_REMOVE_DATA: Merge table and remove data.  |
|               | DBMS_WM.TABLE_MERGE_WO_REMOVE_DATA: Merge table without removing data.   |
|               | DBMS_WM.WORKSPACE_MERGE_W_REMOVE: Merge workspace and remove the workspace   |
|               | DBMS_WM.WORKSPACE_MERGE_WO_REMOVE: Merge workspace without removing the workspace.                                     |

#### **Usage Notes**

For information about using triggers with Workspace Manager, see Triggers on Version-Enabled Tables.

By default, user-defined triggers are executed for both DML and workspace events, unless the default behavior is changed by using the Workspace Manager system parameter <code>FIRE\_TRIGGERS\_FOR\_NONDML\_EVENTS</code> (described in System Parameters for Workspace Manager). You can use the <code>SetTriggerEvents</code> procedure to override the current <code>FIRE\_TRIGGERS\_FOR\_NONDML\_EVENTS</code> setting for specific triggers; however, if you later change the value of the <code>FIRE\_TRIGGERS\_FOR\_NONDML\_EVENTS</code> system parameter, this new value overrides any setting previously specified using the <code>SetTriggerEvents</code> procedure.

If this procedure completes successfully, it commits the caller's open database transaction.

An exception is raised if one or more of the following apply:

- The user is not the trigger owner or does not have the WM ADMIN system privilege.
- triggerName does not exist.
- one or more triggerEvents values are not valid.

#### **Examples**

The following example enables the trigger SCOTT. InsertTrigger only for DML events.

```
EXECUTE DBMS WM.setTriggerEvents('SCOTT.InsertTrigger', DBMS WM.DML);
```

The following example enables the trigger SCOTT.InsertTrigger for DML events and table merge operations.

```
EXECUTE DBMS_WM.setTriggerEvents('SCOTT.InsertTrigger', dbms_wm.DML || ',' || dbms_wm.TABLE_MERGE_WO_REMOVE_DATA || ',' || dbms_wm.TABLE_MERGE_W REMOVE_DATA);
```



### 4.91 SetValidTime

Sets the session valid time period. (Valid time support is described in Workspace Manager Valid Time Support.)

#### **Syntax**

```
DBMS_WM.SetValidTime(
    validFrom IN TIMESTAMP WITH TIME ZONE DEFAULT DBMS_WM.CURRENT_TIME,
    validTill IN TIMESTAMP WITH TIME ZONE DEFAULT DBMS_WM.UNTIL CHANGED);
```

#### **Parameters**

#### Table 4-82 SetValidTime Procedure Parameters

| Parameter | Description   |
|-----------|---|
| validFrom | The start of the session valid time period. The default value is the current timestamp value.                                 |
| validTill | The end of the session valid time period. The default is that the time remains valid until the session valid time is changed. |

#### **Usage Notes**

For information about Workspace Manager valid time support, see Workspace Manager Valid Time Support. WM\_PERIOD Data Type explains how validFrom and validTill values are interpreted.

If this procedure is not invoked in the session or if it is invoked with no parameters, all rows that are valid at the current time are considered valid, and the valid time period is considered to be from the current time forward without limit.

#### **Examples**

The following example sets the session valid time to include all of the year 2003.

```
EXECUTE DBMS_WM.SetValidTime(TO_DATE('01-01-2003', 'MM-DD-YYYY'), TO DATE('01-01-2004', 'MM-DD-YYYY'));
```

### 4.92 SetValidTimeFilterOFF

Removes the valid time filter for the current session.

#### **Syntax**

```
DBMS WM.SetValidTimeFilterOFF();
```

#### **Parameters**

None.

#### **Usage Notes**

This procedure reverses the effect of the SetValid Time Filter ON procedure, and causes the previously defined valid time filter to be ignored for queries against tables with valid



time support. Workspace Manager valid time support is explained in Workspace Manager Valid Time Support.

See also the Usage Notes for the SetValidTimeFilterON procedure.

#### **Examples**

The following example removes the valid time filter for the current session.

EXECUTE DBMS WM.SetValidTimeFilterOFF;

### 4.93 SetValidTimeFilterON

Sets a valid time filter for the current session (that is, a time to be applied to version-enabled tables.

#### **Syntax**

```
DBMS_WM.SetValidTimeFilterON(
    filtertime IN TIMESTAMP WITH TIME ZONE DEFAULT NULL);
```

#### **Parameters**

Table 4-83 SetValidTimeFilterON Procedure Parameters

| Parameter  | Description   |
|------------|---|
| filtertime | Date to be used as a filter when querying version-enabled tables that have valid time support.  |
|            | The default value is the current time; that is, each select operation on a version-enabled table with valid time support returns data that is valid as of the current time. |

#### **Usage Notes**

A **valid time filter** is a time that is applied to queries against version-enabled tables that have valid time support. When a valid time filter is set for the current session, only rows that are valid for the specified time are returned. Workspace Manager valid time support is explained in Workspace Manager Valid Time Support.

The purpose for setting a valid time filter is usually to work with only one row for a given primary key value. For example, assume that for the current valid time period, the session has two rows for employee Adams: the first row is valid from 01-Mar-2004 to 30-Apr-2005, and the second row is valid from 01-May-2005 until it is changed. If you set the valid time filter to 01-Jan-2005 and select all rows for Adams, only the first row (the one valid from 01-Mar-2004 to 30-Apr-2005) is returned. If you remove the valid time filter and select all rows for Adams, both rows are returned.

The filtertime value must be in the valid time range for the session. You can set the valid time range using the SetValidTime procedure.

#### **Examples**

The following example sets a valid time filter so that for queries against version-enabled tables with valid time support, only rows that are valid on January 1, 2005 are returned.

```
EXECUTE DBMS WM.SetValidTimeFilterOn(TO DATE('2005-01-01', 'yyyy-mm-dd'));
```



### 4.94 SetWMValidUpdateModeOFF

Disables sequenced and nonsequenced update operations and sequenced delete operations on tables that have valid time support.

#### **Syntax**

DBMS WM.SetWMValidUpdateModeOFF();

#### **Parameters**

None.

#### **Usage Notes**

This procedure disables sequenced and nonsequenced update operations and sequenced delete operations on tables that have valid time support. Workspace Manager valid time support is explained in Workspace Manager Valid Time Support; sequenced and nonsequenced update operations and sequenced delete operations are explained in Update Operations.

When sequenced update and delete operations are enabled, when an update or delete operation is performed on a table with valid time support, the session's current valid time period is used so that only rows valid during that period are updated or deleted. However, calling the SetWMValidUpdateModeOFF procedure enables all row data to be updated or deleted, regardless of the valid time period, and causes WM\_VALID column values in the table not to be updated. (This procedure does not affect insert or query operations on tables with valid time support.)

See also the Usage Notes for the SetWMValidUpdateModeON procedure.

#### **Examples**

The following example disables sequenced and nonsequenced update operations and sequenced delete operations on tables that have valid time support.

EXECUTE DBMS WM.SetWMValidUpdateModeOFF;

### 4.95 SetWMValidUpdateModeON

Enables sequenced and nonsequenced update operations and sequenced delete operations on tables that have valid time support.

#### **Syntax**

DBMS WM.SetWMValidUpdateModeON();

#### **Parameters**

None.

#### **Usage Notes**

This procedure enables sequenced and nonsequenced update operations and sequenced delete operations on tables that have valid time support. Sequenced update and delete operations are enabled when a table is version-enabled with valid



time support or when valid time support is added to a version-enabled table; however, sequenced update and delete operations can be disabled using the SetWMValidUpdateModeOFF procedure.

Workspace Manager valid time support is explained in Workspace Manager Valid Time Support; sequenced and nonsequenced update operations and sequenced delete operations are explained in Insert Operations.

#### **Examples**

The following example enables sequenced and nonsequenced update operations and sequenced delete operations on tables that have valid time support. It reverses the effect of the SetWMValidUpdateModeOFF procedure.

EXECUTE DBMS\_WM.SetWMValidUpdateModeON;

### 4.96 SetWoOverwriteOFF

Disables the VIEW\_WO\_OVERWRITE history option that was enabled by the EnableVersioning or SetWoOverwriteON procedure, changing the option to VIEW W OVERWRITE (with overwrite).

#### **Syntax**

DBMS WM.SetWoOverwriteOFF();

#### **Parameters**

None.

#### **Usage Notes**

This procedure affects the recording of history information in the views named <table\_name>\_HIST by changing the VIEW\_WO\_OVERWRITE option to VIEW\_W\_OVERWRITE. That is, from this point forward, the views show only the most recent modifications to the same version of the table. A history of modifications to the version is not maintained; that is, subsequent changes to a row in the same version overwrite earlier changes.

This procedure affects only tables that were version-enabled with the hist parameter set to VIEW WO OVERWRITE in the call to the EnableVersioning procedure.

The <table\_name>\_HIST views are described in xxx\_HIST Views. The VIEW\_WO\_OVERWRITE and VIEW\_W\_OVERWRITE options are further described in the description of the EnableVersioning procedure.

The history option affects the behavior of the GotoDate procedure. See the Usage Notes for that procedure.

The result of the SetWoOverwriteOFF procedure remains in effect only for the duration of the current session. To reverse the effect of this procedure, use the SetWoOverwriteON procedure.

#### **Examples**

The following example disables the VIEW WO OVERWRITE history option.

EXECUTE DBMS WM.SetWoOverwriteOFF;



### 4.97 SetWoOverwriteON

Enables the VIEW\_WO\_OVERWRITE history option that was disabled by the SetWoOverwriteOFF procedure.

#### **Syntax**

DBMS WM.SetWoOverwriteON();

#### **Parameters**

None.

#### **Usage Notes**

This procedure affects the recording of history information in the views named <table\_name>\_HIST by changing the VIEW\_W\_OVERWRITE option to VIEW\_WO\_OVERWRITE (without overwrite). That is, from this point forward, the views show all modifications to the same version of the table. A history of modifications to the version is maintained; that is, subsequent changes to a row in the same version do not overwrite earlier changes.

This procedure affects only tables that were affected by a previous call to the SetWoOverwriteOFF procedure.

The <table\_name>\_HIST views are described in xxx\_HIST Views. The VIEW\_WO\_OVERWRITE and VIEW\_W\_OVERWRITE options are further described in the description of the EnableVersioning procedure.

The VIEW\_WO\_OVERWRITE history option can be overridden when a workspace is compressed by specifying the <code>compress\_view\_wo\_overwrite</code> parameter as <code>TRUE</code> with the <code>CompressWorkspace</code> or <code>CompressWorkspaceTree</code> procedure.

The history option affects the behavior of the GotoDate procedure. See the Usage Notes for that procedure.

To reverse the effect of this procedure, use the SetWoOverwriteOFF procedure.

#### **Examples**

The following example enables the VIEW WO OVERWRITE history option.

```
EXECUTE DBMS WM.SetWoOverwriteON;
```

# 4.98 SetWorkspaceLockModeOFF

Disables Workspace Manager locking for the specified workspace.

#### **Syntax**



#### **Parameters**

Table 4-84 SetWorkspaceLockModeOFF Procedure Parameters

| Parameter   | Description   |
|-------------|---|
| workspace   | Name of the workspace for which to set the locking mode off. The name is case-<br>sensitive.  |
| auto_commit | A Boolean value (TRUE or FALSE).  |
|             | TRUE (the default) causes the operation to be executed as an autonomous database transaction that will be committed when it finishes.   |
|             | FALSE causes the operation to be executed as part of the caller's open database transaction (if one exists). If there is no open database transaction, the operation is executed in a new database transaction. In either case, the caller is responsible for committing the transaction. For more information, see Autocommitting of Workspace Manager Operations. |

#### **Usage Notes**

This procedure turns off Workspace Manager locking that was set on by the SetWorkspaceLockModeON procedure. Existing locks applied by this session remain locked. All new changes by this session or a subsequent session are not locked, unless the session turns locking on by executing the SetLockingON procedure.

An exception is raised if any of the following occurs:

- The user does not have the WM ADMIN system privilege or is not the owner of workspace.
- auto commit is TRUE and an open transaction exists.

#### **Examples**

The following example sets locking off for the workspace named NEWWORKSPACE.

```
EXECUTE DBMS WM.SetWorkspaceLockModeOFF('NEWWORKSPACE');
```

### 4.99 SetWorkspaceLockModeON

Enables Workspace Manager locking for the specified workspace.

#### **Syntax**

```
DBMS_WM.SetWorkspaceLockModeON(
workspace IN VARCHAR2,
lockmode IN VARCHAR2,
override IN BOOLEAN DEFAULT FALSE,
auto_commit IN BOOLEAN DEFAULT TRUE);
```



#### **Parameters**

Table 4-85 SetWorkspaceLockModeON Procedure Parameters

| Parameter   | Description   |
|-------------|---|
| workspace   | Name of the workspace for which to enable Workspace Manager locking. The name is case-sensitive.  |
| lockmode    | Default locking mode for row-level locking. Must be $\mathbb{E}$ , $\mathbb{WE}$ , $\mathbb{VE}$ , $\mathbb{S}$ , $\mathbb{C}$ , or $\mathbb{D}$ .  |
|             | $\mathbb{E}$ (exclusive) mode locks the rows in the parent workspace and the corresponding rows in the current workspace; no other users in either workspace can change any values.   |
|             | WE (workspace-exclusive) mode locks the rows in the previous version and the corresponding rows in the current version such that only the user that set the lock can change the values in the current workspace; however, other users in other workspaces can change the values.  |
|             | ${ m VE}$ (version-exclusive) mode locks the rows in the previous version and the corresponding rows in the current version such that only the user that set the lock can change the values; no other users (in any workspace) can change the values.   |
|             | S (shared) mode locks the rows in the parent workspace and the corresponding rows in the current workspace; however, other users in the current workspace (but no users in the parent workspace) can change values in these rows.   |
|             | C (carry-forward) mode locks rows in the current workspace with the same locking mode as the corresponding rows in the parent workspace. (If a row is not locked in the parent workspace, its corresponding row in the child workspace is not locked.)  |
|             | D (disregard) mode disregards all locks. Any row can be updated in the workspace, even if it is locked by another workspace or the workspace is within a pessimistic setting. The consequences of using this mode are: (1) The workspace for which this mode is set cannot have its lockmode turned off (using SetLockingOFF) or changed (using SetLockingON) after rows have been modified. (2) The workspace cannot be merged. (3) The workspace cannot be refreshed. (4) The override option must be set to false. (5) When any child workspace is created from this workspace, the new workspace will inherit this same lockmode along with its restrictions. |
| override    | A Boolean value (TRUE or FALSE)   |
| Override    | TRUE allows a session in the workspace to change the lockmode value by using the SetLockingON and SetLockingOFF procedures.   |
|             | FALSE (the default) prevents a session in the workspace from changing the lockmode value.   |
| auto commit | A Boolean value (TRUE or FALSE).  |
|             | ${\tt TRUE}$ (the default) causes the operation to be executed as an autonomous database transaction that will be committed when it finishes.   |
|             | FALSE causes the operation to be executed as part of the caller's open database transaction (if one exists). If there is no open database transaction, the operation is executed in a new database transaction. In either case, the caller is responsible for committing the transaction. For more information, see Autocommitting of Workspace Manager Operations.   |



#### **Usage Notes**

This procedure affects Workspace Manager locking, which occurs in addition to any standard Oracle database locking. Workspace Manager locks can be used to prevent conflicts. When a user locks a row, the corresponding row in the parent workspace is also locked. Thus, when this workspace merges with the parent at merge time, it is guaranteed that this row will not have a conflict.

For information about Workspace Manager lock management, see Lock Management with Workspace Manager.

The main use for the "Disregard" locking mode (lockmode value of D) is so that a workspace can be completely isolated from the rest of the workspaces in the system and is free to update any rows it wants. It turns the workspace into a test ("sandbox") workspace where anything can be tested, but because it cannot merge or refresh, the workspace is unable to propagate its changes to other workspaces. It is meant for testing only, after which the workspace can be removed.

Exclusive locking (lockmode value of E) prevents the use of what-if scenarios in which different values for one or more columns are tested. Thus, plan any testing of scenarios when exclusive locking is not in effect.

If the override parameter value is TRUE, locking can also be enabled and disabled at the user session level with the SetLockingON and SetLockingOFF procedures, respectively.

All new changes by this session or a subsequent session are locked, unless the session turns locking off by executing the SetLockingOFF procedure.

An exception is raised if any of the following occurs:

- The user does not have the WM ADMIN system privilege or is not the owner of workspace.
- auto commit is TRUE and an open transaction exists.
- lockmode is D and the workspace either is continually refreshed or is the LIVE workspace.

#### **Examples**

The following example sets exclusive locking on for the workspace named NEWWORKSPACE.

```
EXECUTE DBMS_WM.SetWorkspaceLockModeON ('NEWWORKSPACE', 'E');
```

All locked rows remain locked until the workspace is merged or rolled back.

## 4.100 UnfreezeWorkspace

Enables access and changes to a workspace, reversing the effect of the FreezeWorkspace procedure.

#### **Syntax**

```
DBMS_WM.UnfreezeWorkspace(
    workspace IN VARCHAR2);
```



#### **Parameters**

**Table 4-86 UnfreezeWorkspace Procedure Parameters** 

| Parameter | Description  |
|-----------|--|
| workspace | Name of the workspace. The name is case-sensitive. |

#### **Usage Notes**

The operation fails if any sessions are in workspace.

You can unfreeze a workspace only if one or more of the following apply:

- You are the owner of the specified workspace.
- You have the WM\_ADMIN system privilege, the FREEZE\_ANY\_WORKSPACE privilege, or
  the FREEZE WORKSPACE privilege for the specified workspace.

#### **Examples**

The following example unfreezes the NEWWORKSPACE workspace.

```
EXECUTE DBMS_WM.UnfreezeWorkspace ('NEWWORKSPACE');
```

### 4.101 UnlockRows

Enables access to versioned rows in a specified table and to corresponding rows in the parent workspace.

#### **Syntax**

```
DBMS_WM.UnlockRows(
workspace IN VARCHAR2,
table_name IN VARCHAR2,
where_clause IN VARCHAR2 DEFAULT '',
all_or_user IN VARCHAR2 DEFAULT 'USER',
lock_mode IN VARCHAR2 DEFAULT 'ES',
Xmin IN NUMBER DEFAULT NULL,
Ymin IN NUMBER DEFAULT NULL,
Xmax IN NUMBER DEFAULT NULL,
Ymax IN NUMBER DEFAULT NULL);
```

#### **Parameters**

Table 4-87 UnlockRows Procedure Parameters

| Parameter | Description   |
|-----------|---|
| workspace | Name of the workspace: locked rows in this workspace and corresponding rows in the parent workspace will be unlocked, as specified in the remaining parameters. The name is case-sensitive. |
|           | A value of NONE can be used if lock_mode is set to VE (version-exclusive). This causes rows locked by any workspace to be unlocked.   |



Table 4-87 (Cont.) UnlockRows Procedure Parameters

| Parameter    | Description   |
|--------------|---|
| table_name   | Name of the table or (if Xmin, Ymin, Xmax, and Ymax are specified) Spatial and Graph topology in which rows are to be unlocked. The name is not case-sensitive.   |
| where_clause | The WHERE clause (excluding the WHERE keyword) identifying the rows to be unlocked. Example: 'department_id = 20'   |
|              | Only primary key columns can be specified in the WHERE clause, except in a subquery. The subquery can refer to columns that are not primary keys, but it cannot refer to a version-enabled table.   |
|              | If the where_clause parameter is not specified, all rows in table_name are made accessible.   |
|              | Do not specify the where_clause parameter if table_name specifies a Spatial and Graph topology name.  |
| all_or_user  | Scope of the request: ALL or USER.  |
| ari_or_user  | ALL: All locks accessible by the user in the specified workspace are considered.  |
|              | USER (default): Only locks owned by the user in the specified workspace are considered.   |
| lock mode    | Locking mode: E, WE, VE, S, or ES (default).  |
| TOCK_MODE    | E (exclusive): Only exclusive mode locks are considered.  |
|              | WE (workspace-exclusive): Only workspace-exclusive mode locks are considered.   |
|              | VE (version-exclusive): Only version-exclusive mode locks are considered.   |
|              | S (shared): Only shared mode locks are considered.  |
|              | ${\mathbb E}{\mathbb S}$ (exclusive and shared: the default): Both exclusive mode and shared mode locks are considered.   |
| Xmin, Ymin   | For Oracle Spatial and Graph topologies only (see Locking Considerations with Topologies), the X and Y coordinate values, respectively, of the lower-left corner of the window containing the rows to be locked. You must specify these parameters if you specified a topology name for table_name; otherwise, do not specify these parameters. |
| Xmax, Ymax   | For Oracle Spatial and Graph topologies only (see Locking Considerations with Topologies), the X and Y coordinate values, respectively, of the upperright corner of the window containing the rows to be locked. You must specify these parameters if you specified a topology name for table_name; otherwise, do not specify these parameters. |

#### **Usage Notes**

This procedure affects Workspace Manager locking, which occurs in addition to any standard Oracle database locking. For an explanation of Workspace Manager locking, see Lock Management with Workspace Manager.

This procedure unlocks rows that were previously locked (see the LockRows procedure). It does not affect whether Workspace Manager locking is set on or off (determined by the SetLockingON and SetLockingOFF procedures).

For information about Workspace Manager locking for tables in an Oracle Spatial and Graph topology, see Locking Considerations with Topologies.



#### **Examples**

The following example unlocks the EMPLOYEES table where last\_name = 'Smith' in the NEWWORKSPACE workspace.

```
EXECUTE DBMS_WM.UnlockRows ('employees', 'NEWWORKSPACE', 'last_name =
''Smith''');
```

### 4.102 UseDefaultValuesForNulls

Determines whether or not Workspace Manager, for the current session, uses the default value for a column when the user either specifies a null value or does not specify any value for the column in an insert operation on a version-enabled table.

#### **Syntax**

```
DBMS_WM.UseDefaultValuesForNulls(
   mode var IN VARCHAR2);
```

#### **Parameters**

Table 4-88 UseDefaultValuesForNulls Procedure Parameters

| Parameter | Description  |
|-----------|--|
| mode var  | Mode for handling the insertion of null values: OFF or ON.                           |
|           | OFF: A null value is inserted into the column. (This is the normal Oracle behavior.) |
|           | $\mathtt{ON:}$ The default value for the column is inserted into the column.         |

#### **Usage Notes**

This procedure affects what Workspace Manager does only if an INSERT statement into a version-enabled table explicitly specifies NULL for a column when the column has been defined as having a default value or leaves the column unspecified. For example, assume the following table definition:

```
CREATE TABLE players (name VARCHAR2(20) primary key, rating NUMBER DEFAULT 10);
```

If the PLAYERS table is version-enabled and if you have executed this procedure with a mode\_var parameter value of OFF, either of the following statements would insert a row for Smith with a null RATING value:

```
INSERT INTO players VALUES ('Smith', NULL);
INSERT INTO players(name) VALUES ('Smith');
```

However, if you have executed the UseDefaultValuesForNulls procedure with a <code>mode\_var</code> parameter value of <code>ON</code>, both statements insert a row for <code>Smith</code> with a <code>RATING</code> value of 10. If this procedure is not executed in a session, the default behavior is the same as if <code>mode\_var</code> was specified as <code>ON</code>.

#### **Examples**

The following example causes the column default value to be used during the rest of the current session whenever an INSERT statement into a version-enabled table

specifies a null value for a column that has a default value or the column is left unspecified.

EXECUTE DBMS\_WM.UseDefaultValuesForNulls('ON');



5

# Workspace Manager Static Data Dictionary Views

Workspace Manager creates and maintains static data dictionary views to hold information about such things as version-enabled tables, workspaces, savepoints, users, privileges, locks, and conflicts.

These views are read-only to users. You can use the information in these views to help administer the Workspace Manager environment and diagnose problems.

There are also views created for each version-enabled table, as follows:

- Conflict view, each having a name in the form <table\_name>\_CONF. (See xxx\_CONF Views.)
- Difference view, each having a name in the form <table\_name>\_DIFF. (See xxx\_DIFF Views.)
- History view (if history tracking is enabled), each having a name in the form
   HIST. (See xxx HIST Views.)
- Lock view, each having a name in the form <table\_name>\_LOCK. (See xxx\_LOCK Views.)
- Multiworkspace view, each having a name in the form <table\_name>\_MW. (See xxx\_MW Views.)

#### Note:

When an ALL\_xxx or USER\_xxx view is queried from a procedure, the results returned are based on whether the procedure has definer's rights or the rights of the database user whose privileges are currently active.

#### CDB xxx Views

For every DBA\_xxx view, a CDB\_xxx view is defined. In the root of a multitenant container database (CDB), CDB\_xxx views can be used to obtain information about tables, tablespaces, users, privileges, parameters, and so on contained in the root and in pluggable databases (PDBs).

CDB\_xxx views are container data objects. When a user connected to the root queries a CDB\_xxx view, the query results will depend on the CONTAINER\_DATA attribute for users for the view. The CONTAINER\_DATA clause of the SQL ALTER USER statement is used to set and modify users' CONTAINER\_DATA attribute.

The CDB\_xxx views are owned by SYS, regardless of which user owns the underlying DBA\_xxx view.

By default, a user connected to the root will only see data pertaining to the root.



In a PDB, the CDB\_xxx views only show objects visible through a corresponding DBA xxx view.

In addition to all the columns found in a given DBA\_xxx view, the corresponding CDB\_xxx view also contains the CON\_ID column, which identifies a container whose data a given CDB\_\* row represents. In a non-CDB, the value of a CON\_ID column will be 0.

CDB views can return data from different containers in a CDB when queried from the root container. These objects will implicitly convert data to the character set of the root container (AL32UTF8) and then return the result to the user. Some character sets may have character expansion (more bytes needed to represent a character) when converted to AL32UTF8, so there may be data truncation if the view column width is not able to accommodate data from a given PDB.

Data returned by these views depends on whether a given PDB is open at the time the query is issued. In particular, in an Oracle RAC environment, data returned by these view may vary according to the instance to which a session is connected.

- ALL MP GRAPH WORKSPACES
- ALL\_MP\_PARENT\_WORKSPACES
- ALL REMOVED WORKSPACES
- ALL VERSION HVIEW
- ALL WM CONS COLUMNS
- ALL\_WM\_CONSTRAINT\_VIOLATIONS
- ALL\_WM\_CONSTRAINTS
- ALL WM IND COLUMNS
- ALL WM IND EXPRESSIONS
- ALL WM LOCKED TABLES
- ALL WM MODIFIED TABLES
- ALL WM POLICIES
- ALL\_WM\_RIC\_INFO
- ALL WM TAB TRIGGERS
- ALL WM VERSIONED TABLES
- ALL WM VT ERRORS
- ALL\_WORKSPACE\_PRIVS
- ALL\_WORKSPACE\_SAVEPOINTS
- ALL\_WORKSPACES
- DBA REMOVED WORKSPACES
- DBA WM SYS PRIVS
- DBA WM VERSIONED TABLES
- DBA\_WM\_VT\_ERRORS
- DBA WORKSPACE PRIVS
- DBA WORKSPACE SAVEPOINTS



- DBA\_WORKSPACE\_SESSIONS
- DBA WORKSPACES
- ROLE\_WM\_PRIVS
- USER\_MP\_GRAPH\_WORKSPACES
- USER\_MP\_PARENT\_WORKSPACES
- USER\_REMOVED\_WORKSPACES
- USER\_WM\_CONS\_COLUMNS
- USER\_WM\_CONSTRAINTS
- USER\_WM\_IND\_COLUMNS
- USER\_WM\_IND\_EXPRESSIONS
- USER\_WM\_LOCKED\_TABLES
- USER\_WM\_MODIFIED\_TABLES
- USER\_WM\_POLICIES
- USER\_WM\_PRIVS
- USER\_WM\_RIC\_INFO
- USER\_WM\_TAB\_TRIGGERS
- USER\_WM\_VERSIONED\_TABLES
- USER\_WM\_VT\_ERRORS
- USER\_WORKSPACE\_PRIVS
- USER\_WORKSPACE\_SAVEPOINTS
- USER\_WORKSPACES
- WM\_COMPRESS\_BATCH\_SIZES
- WM\_COMPRESSIBLE\_TABLES
- WM\_EVENTS\_INFO
- WM\_INSTALLATION
- xxx\_CONF Views
- xxx\_DIFF Views
- xxx\_HIST Views
- xxx\_LOCK Views
- xxx\_MW Views

### 5.1 ALL\_MP\_GRAPH\_WORKSPACES

ALL\_MP\_GRAPH\_WORKSPACES contains information about multiparent graph workspaces (explained in Multiparent Workspaces) for which the leaf workspace can be accessed by the current user.

#### **Related View**



 USER\_MP\_GRAPH\_WORKSPACES contains information about multiparent graph workspaces for which the leaf workspace is owned by the current user.

| Column            | Datatype       | Null?       | Description   |
|-------------------|----------------|-------------|---|
| MP_LEAF_WORKSPACE | VARCHAR2 (128) | NOT<br>NULL | Name of the multiparent leaf workspace.   |
| GRAPH_WORKSPACE   | VARCHAR2 (128) | NOT<br>NULL | Name of the multiparent graph workspace.  |
| GRAPH_FLAG        | VARCHAR2 (22)  |             | ${\tt L}$ if the multiparent graph workspace is the leaf workspace in the multiparent graph; ${\tt I}$ if the multiparent graph workspace is an intermediate workspace in the multiparent graph; ${\tt R}$ if the multiparent graph workspace is the root workspace in the multiparent graph. |

### 5.2 ALL\_MP\_PARENT\_WORKSPACES

ALL\_MP\_PARENT\_WORKSPACES contains information about parent workspaces of multiparent workspaces (explained in Multiparent Workspaces) that the current user can access.

#### **Related View**

 USER\_MP\_PARENT\_WORKSPACES contains information about parent workspaces of multiparent workspaces that the current user owns.

| Column            | Datatype                 | Null?       | Description  |
|-------------------|--------------------------|-------------|--|
| MP_LEAF_WORKSPACE | VARCHAR2 (128)           | NOT<br>NULL | Name of the multiparent leaf workspace.  |
| PARENT_WORKSPACE  | VARCHAR2 (128)           | NOT<br>NULL | Name of the parent workspace.  |
| CREATOR           | VARCHAR2 (128)           |             | Name of the user that made PARENT_WORKSPACE a parent workspace of MP_LEAF_WORKSPACE.   |
| CREATETIME        | TIMESTAMP WITH TIME ZONE |             | Date and time when PARENT_WORKSPACE became a parent workspace of MP_LEAF_WORKSPACE.  |
| ISREFRESHED       | VARCHAR2(3)              |             | YES if the multiparent leaf workspace is a continually refreshed workspace; NO if the multiparent leaf workspace is not a continually refreshed workspace. |
| PARENT_FLAG       | VARCHAR2 (17)            |             | DP if PARENT_WORKSPACE is the default parent of MP_LEAF_WORKSPACE; MP if PARENT_WORKSPACE was added as a parent of MP_LEAF_WORKSPACE.                      |

### 5.3 ALL\_REMOVED\_WORKSPACES

ALL\_REMOVED\_WORKSPACES contains information about workspaces, that the current user has access to, that have been removed during a RemoveWorkspace operation or a MergeWorkspace operation in which the remove\_workspace parameter value was true, and while the value of the Workspace Manager system parameter KEEP\_REMOVED\_WORKSPACES\_INFO was ON. (This system parameter is described in System Parameters for Workspace Manager.)



#### **Related Views**

- USER\_REMOVED\_WORKSPACES contains information about workspaces, that the
  current user owns, that have been removed during a RemoveWorkspace operation or a
  MergeWorkspace operation in which the remove\_workspace parameter value was true,
  and while the value of the Workspace Manager system parameter
  KEEP REMOVED WORKSPACES INFO was ON.
- DBA\_REMOVED\_WORKSPACES contains information about workspaces that have been removed during a RemoveWorkspace operation or a MergeWorkspace operation in which the remove\_workspace parameter value was true, and while the value of the Workspace Manager system parameter KEEP REMOVED WORKSPACES INFO was ON.

| Column                | Datatype                 | Null?       | Description   |
|-----------------------|--------------------------|-------------|---|
| OWNER                 | VARCHAR2(128)            |             | User name of the owner of the removed workspace.  |
| WORKSPACE_NAME        | VARCHAR2(128)            |             | Name of the removed workspace.  |
| WORKSPACE_ID          | NUMBER (38)              | NOT<br>NULL | ID of the removed workspace.  |
| PARENT_WORKSPACE_NAME | VARCHAR2(128)            |             | Name of the parent workspace of the removed workspace.  |
| PARENT_WORKSPACE_ID   | NUMBER (38)              |             | ID of the parent workspace of the removed workspace.  |
| CREATETIME            | TIMESTAMP WITH TIME ZONE |             | Date and time when the removed workspace was created.   |
| RETIRETIME            | TIMESTAMP WITH TIME ZONE |             | Date and time when the removed workspace was removed.   |
| DESCRIPTION           | VARCHAR2(1000)           |             | Description of the removed workspace.   |
| MP_ROOT_WORKSPACE_ID  | NUMBER(38)               |             | ID of the root workspace of the multiparent graph; null if the workspace is not part of a multiparent graph. (Multiparent workspaces are explained in Multiparent Workspaces.)                |
| CONTINUALLY_REFRESHED | VARCHAR2(3)              |             | YES if the workspace is continually refreshed (see<br>the description of the isrefreshed parameter of<br>the CreateWorkspace procedure); NO if the<br>workspace is not continually refreshed. |

# 5.4 ALL\_VERSION\_HVIEW

ALL\_VERSION\_HVIEW contains information about the version hierarchy. It is used by Workspace Manager to perform queries against the xxx\_HIST views (described in xxx\_HIST Views).

| Column         | Datatype    | Null?       | Description   |
|----------------|-------------|-------------|---|
| VERSION        | NUMBER (38) | NOT<br>NULL | Version number of the workspace identified in the WORKSPACE column.                   |
| PARENT_VERSION | NUMBER (38) |             | Version number of the parent version of the version identified in the VERSION column. |



| Column       | Datatype       | Null? | Description   |
|--------------|----------------|-------|---|
| WORKSPACE    | VARCHAR2 (128) |       | Name of the workspace associated with the version number in the VERSION column.       |
| WORKSPACE_ID | NUMBER         |       | ID of the workspace associated with the version number in the ${\tt VERSION}$ column. |

### 5.5 ALL\_WM\_CONS\_COLUMNS

ALL\_WM\_CONS\_COLUMNS contains information about columns in unique constraints on version-enabled tables on which the current user has one or more of the following privileges: SELECT, INSERT, UPDATE, or DELETE.

#### **Related View**

 USER\_WM\_CONS\_COLUMNS contains information about columns in unique constraints on version-enabled tables that the current user owns.

| Column          | Datatype       | Null? | Description   |
|-----------------|----------------|-------|---|
| OWNER           | VARCHAR2(128)  |       | User name of the constraint owner.                                    |
| CONSTRAINT_NAME | VARCHAR2(128)  |       | Name of the constraint.   |
| TABLE_NAME      | VARCHAR2 (128) |       | Name of the version-enabled table on which the constraint is defined. |
| COLUMN_NAME     | VARCHAR2(4000) |       | Column in the constraint definition.                                  |
| POSITION        | NUMBER         |       | Position of the column in the constraint.                             |

# 5.6 ALL\_WM\_CONSTRAINT\_VIOLATIONS

ALL\_WM\_CONSTRAINT\_VIOLATIONS contains information related to unique, foreign key, and check constraint violation errors raised while executing the MergeWorkspace, MergeTable, RefreshWorkspace, RefreshTable, CommitDDL, AddAsParentWorkspace, RemoveAsParentWorkspace, and PurgeTable procedures.

The view is only populated within a session after executing one of the these procedures and it fails due to a constraint violation. The view data is cleared any time one of these procedures is executed and a constraint check is successfully performed or the session disconnects.

| Column      | Datatype      | Null?       | Description  |
|-------------|---------------|-------------|--|
| VIOLATION#  | NUMBER        | NOT<br>NULL | An identifier representing the violation number.   |
| TABLE_NAME1 | VARCHAR2(128) |             | Name of the first table involved in the constraint violation.                              |
| PREDICATE1  | CLOB          |             | A primary key predicate that can be used to identify the violating row of the first table. |
| VERSION1    | NUMBER        |             | The version of the row within the first table involved in the constraint violation.        |



| Column      | Datatype       | Null? | Description   |
|-------------|----------------|-------|---|
| TABLE_NAME2 | VARCHAR2 (128) |       | Name of the second table involved in the constraint violation.                              |
| PREDICATE2  | CLOB           |       | A primary key predicate that can be used to identify the violating row of the second table. |
| VERSION2    | NUMBER         |       | The version of the row within the second table involved in the constraint violation.        |

## 5.7 ALL\_WM\_CONSTRAINTS

ALL\_WM\_CONSTRAINTS contains information about constraints on version-enabled tables on which the current user has one or more of the following privileges: SELECT, INSERT, UPDATE, or DELETE. It provides information about the following kinds of constraints: UNIQUE constraint, unique index, PRIMARY KEY constraints, and CHECK constraints.

#### **Related View**

 USER\_WM\_CONSTRAINTS contains information about constraints on version-enabled tables that the current user owns.

| Column           | Datatype       | Null?       | Description  |
|------------------|----------------|-------------|--|
| OWNER            | VARCHAR2(128)  | NOT<br>NULL | User name of the constraint owner. (Same as the owner of TABLE_NAME.)  |
| CONSTRAINT_NAME  | VARCHAR2 (128) |             | Name of the constraint.  |
| CONSTRAINT_TYPE  | VARCHAR2(2)    |             | One of the following values: $P = \text{primary constraint}$ , $PU = \text{primary constraint}$ enforced using unique index, $PN = \text{primary constraint}$ enforced using non-unique index, $U = \text{unique constraint}$ , $UU = \text{unique constraint}$ enforced using unique index, $UN = \text{unique constraint}$ enforced using non-unique index, $UI = \text{unique index}$ . |
| TABLE_NAME       | VARCHAR2 (128) |             | Name of the table on which the constraint is defined.  |
| SEARCH_CONDITION | CLOB           |             | Condition for checking the constraint.   |
| STATUS           | VARCHAR2(8)    |             | ENABLED if the constraint is enabled; DISABLED if the constraint is disabled.  |
| INDEX_OWNER      | VARCHAR2 (128) |             | Owner of the index used for enforcing the constraint.  |
| INDEX_NAME       | VARCHAR2 (128) |             | Name of the index used for enforcing the constraint.   |
| INDEX_TYPE       | VARCHAR2(26)   |             | NORMAL if the index is not a function-based index; FUNCTION-BASED NORMAL for a function-based index.   |

### 5.8 ALL\_WM\_IND\_COLUMNS

ALL\_WM\_IND\_COLUMNS contains information about indexes used for enforcing unique constraints on version-enabled tables on which the current user has one or more of the following privileges: SELECT, INSERT, UPDATE, or DELETE.

#### **Related View**



 USER\_WM\_IND\_COLUMNS contains information about indexes used for enforcing unique constraints on version-enabled tables that the current user owns.

| Column          | Datatype       | Null? | Description   |
|-----------------|----------------|-------|---|
| INDEX_OWNER     | VARCHAR2(128)  |       | User name of the index owner.   |
| INDEX_NAME      | VARCHAR2(128)  |       | Name of the index.  |
| OWNER           | VARCHAR2 (128) |       | User name of the owner of the version-enabled table on which the index is defined.                                      |
| TABLE_NAME      | VARCHAR2 (128) |       | Name of the version-enabled table on which the index is defined.  |
| COLUMN_NAME     | VARCHAR2(4000) |       | Column on which the index is defined.   |
| COLUMN_POSITION | NUMBER         |       | Position of the column in the index.  |
| COLUMN_LENGTH   | NUMBER         |       | Length of the column.   |
| DESCEND         | VARCHAR2(4)    |       | ASC if the column data in the index is in ascending order; DESC if the column data in the index is in descending order. |

### 5.9 ALL\_WM\_IND\_EXPRESSIONS

ALL\_WM\_IND\_EXPRESSIONS contains information about functional expressions on functional unique indexes on version-enabled tables on which the current user has one or more of the following privileges: SELECT, INSERT, UPDATE, or DELETE.

#### **Related View**

 USER\_WM\_IND\_EXPRESSIONS contains information about functional expressions on functional unique indexes on version-enabled tables that the current user owns.

| Column            | Datatype       | Null? | Description  |
|-------------------|----------------|-------|--|
| INDEX_OWNER       | VARCHAR2 (128) |       | User name of the index owner.  |
| INDEX_NAME        | VARCHAR2 (128) |       | Name of the index.   |
| OWNER             | VARCHAR2 (128) |       | User name of the owner of the version-enabled table on which the index is defined. |
| TABLE_NAME        | VARCHAR2 (128) |       | Name of the version-enabled table on which the index is defined.                   |
| COLUMN_EXPRESSION | LONG           |       | Test of the functional expression on which the index is defined.                   |
| COLUMN_POSITION   | NUMBER         |       | Position of the expression in the index.   |

## 5.10 ALL\_WM\_LOCKED\_TABLES

ALL\_WM\_LOCKED\_TABLES contains information about Workspace Manager locks on rows in version-enabled tables that the current user can access.

#### **Related View**

 USER\_WM\_LOCKED\_TABLES contains information about Workspace Manager locks on rows in version-enabled tables that the current user owns.



| Column        | Datatype        | Null? | Description                             |
|---------------|-----------------|-------|---|
| TABLE_OWNER   | VARCHAR2 (128)  |       | User name of the table owner.           |
| TABLE_NAME    | VARCHAR2 (128)  |       | Name of the table.                      |
| LOCK_MODE     | VARCHAR2(19)    |       | Type of lock: EXCLUSIVE or SHARED.      |
| LOCK_OWNER    | VARCHAR2 (4000) |       | User name of the owner of the lock.     |
| LOCKING_STATE | VARCHAR2 (4000) |       | Workspace in which the lock was placed. |

## 5.11 ALL\_WM\_MODIFIED\_TABLES

ALL\_WM\_MODIFIED\_TABLES contains information about all version-enabled tables that have been modified and on which the current user has one or more of the following privileges: SELECT, INSERT, DELETE, UPDATE.

#### **Related View**

USER\_WM\_MODIFIED\_TABLES contains information about version-enabled tables that
have been modified and that the current user owns.

| Column     | Datatype       | Null?       | Description   |
|------------|----------------|-------------|---|
| TABLE_NAME | VARCHAR2 (257) |             | Name of a version-enabled table.  |
| WORKSPACE  | VARCHAR2 (128) | NOT<br>NULL | Workspace in which the modification occurred.   |
| SAVEPOINT  | VARCHAR2 (128) |             | Name of the savepoint associated with the most recent modification, or LATEST if a savepoint does not yet exist is the workspace. |

### 5.12 ALL\_WM\_POLICIES

ALL\_WM\_POLICIES contains information about Oracle Virtual Private Database (VPD) security policies defined on any version-enabled table or related view accessible to the current user. Its columns are the same as those in the ALL\_POLICIES view, described in *Oracle Database Reference*.

Workspace Manager uses this information to provide VPD support, which is described in Virtual Private Database Considerations.

#### **Related View**

 USER\_WM\_POLICIES contains information about Oracle Virtual Private Database (VPD) security policies defined on any version-enabled table or related view owned by the current user.

### 5.13 ALL WM RIC INFO

ALL\_WM\_RIC\_INFO contains information about referential integrity constraints in versionenabled tables that the current user can access. Workspace Manager uses this information to provide referential integrity support, which is described in Referential Integrity Support.

#### **Related View**



USER\_WM\_RIC\_INFOcontains information about referential integrity constraints in version-enabled tables that the current user owns.

| Column            | Datatype       | Null?       | Description  |
|-------------------|----------------|-------------|--|
| CT_OWNER          | VARCHAR2 (128) | NOT<br>NULL | Owner of the child table in the referential integrity constraint.  |
| CT_NAME           | VARCHAR2(128)  |             | Name of the child table in the referential integrity constraint.   |
| PT_OWNER          | VARCHAR2(128)  |             | Owner of the parent table in the referential integrity constraint.   |
| PT_NAME           | VARCHAR2(128)  |             | Name of the parent table in the referential integrity constraint.  |
| RIC_NAME          | VARCHAR2(128)  | NOT<br>NULL | Name of the referential integrity constraint.  |
| CT_COLS           | VARCHAR2(4000) |             | List of foreign key columns in the child table in the referential integrity constraint.  |
| PT_COLS           | VARCHAR2(4000) |             | List of foreign key columns in the parent table in the referential integrity constraint.   |
| R_CONSTRAINT_NAME | VARCHAR2(128)  |             | Name of the unique constraint defined on the parent table in the referential integrity constraint.   |
| DELETE_RULE       | VARCHAR2(1)    |             | Rule to apply when deletion occurs in the parent table. $\mathbb{C}$ (Cascade) causes related child table rows to be deleted; $\mathbb{N}$ (Set Null) causes the foreign key of related child table rows to be set to null; $\mathbb{R}$ (Restrict) prevents the deletion if any related child table rows exist. |
| STATUS            | VARCHAR2(8)    |             | ENABLED if the referential integrity constraint is enabled; DISABLED if the referential integrity constraint is disabled.  |

# 5.14 ALL\_WM\_TAB\_TRIGGERS

ALL\_WM\_TAB\_TRIGGERS contains information about triggers that the current user created and for version-enabled tables owned by the current user that have triggers defined on them. If the current user has the CREATE ANY TRIGGER privilege, trigger information is displayed for all version-enabled tables.

#### **Related View**

• USER\_WM\_TAB\_TRIGGERS contains information about triggers that are owned by the current user and that are on version-enabled tables.

| Column        | Datatype       | Null?       | Description  |
|---------------|----------------|-------------|--|
| TRIGGER_OWNER | VARCHAR2 (128) | NOT<br>NULL | Owner (schema) of the trigger.                               |
| TRIGGER_NAME  | VARCHAR2 (128) | NOT<br>NULL | Name of the trigger.   |
| TABLE_OWNER   | VARCHAR2 (128) |             | Owner (schema) of the table on which the trigger is defined. |
| TABLE_NAME    | VARCHAR2(128)  |             | Name of the table on which the trigger is defined.           |



| Column               | Datatype        | Null? | Description  |
|----------------------|-----------------|-------|--|
| TRIGGER_TYPE         | VARCHAR2 (4000) |       | Trigger type: one of the codes described following this table.   |
| STATUS               | VARCHAR2(8)     |       | ENABLED if the trigger is enabled; DISABLED if the trigger is disabled.  |
| WHEN_CLAUSE          | VARCHAR2 (4000) |       | Clause that must evaluate to TRUE for the trigger body (TRIGGER_BODY) to execute.  |
| DESCRIPTION          | VARCHAR2 (4000) |       | Description of the trigger. Useful if the trigger must be re-created.  |
| TRIGGER_BODY         | CLOB            |       | Statements executed by the trigger.  |
| TAB_MERGE_WO_REMOVE  | VARCHAR2(3)     |       | ON if DBMS_WM.TABLE_MERGE_WO_REMOVE_DATA has been set (see the SetTriggerEvents procedure), or OFF if DBMS_WM.TABLE_MERGE_WO_REMOVE_DATA has not been set.           |
| TAB_MERGE_W_REMOVE   | VARCHAR2(3)     |       | ON if DBMS_WM.TABLE_MERGE_W_REMOVE_DATA has been set (see the SetTriggerEvents procedure), or OFF if DBMS_WM.TABLE_MERGE_W_REMOVE_DATA has not been set.             |
| WSPC_MERGE_WO_REMOVE | VARCHAR2(3)     |       | ON if  DBMS_WM.WORKSPACE_MERGE_WO_REMOVE_DATA has been set (see the SetTriggerEvents procedure), or OFF if  DBMS_WM.WORKSPACE_MERGE_WO_REMOVE_DATA has not been set. |
| WSPC_MERGE_W_REMOVE  | VARCHAR2(3)     |       | ON if DBMS_WM.WORKSPACE_MERGE_W_REMOVE_DATA has been set (see the SetTriggerEvents procedure), or OFF if DBMS_WM.WORKSPACE_MERGE_W_REMOVE_DATA has not been set.     |
| DML                  | VARCHAR2(3)     |       | ON if DBMS_WM.DML has been set (see the SetTriggerEvents procedure), or OFF if DBMS_WM.DML has not been set.   |
| TABLE_IMPORT         | VARCHAR2(3)     |       | ON if DBMS_WM.TABLE_IMPORT has been set (see the SetTriggerEvents procedure), or OFF if DBMS_WM.TABLE_IMPORT has not been set.                                       |

TRIGGER TYPE is one of the following values:

- BIR: before insert for each row
- AIR: after insert for each row
- BUR: before update for each row
- AUR: after update for each row
- BDR: before delete for each row
- ADR: after delete for each row
- BIS: before insert for each statement
- AIS: after insert for each statement



- BUS: before update for each statement
- AUS: after update for each statement
- BDS: before delete for each statement
- ADS: after delete for each statement

# 5.15 ALL\_WM\_VERSIONED\_TABLES

ALL\_WM\_VERSIONED\_TABLES contains information about all version-enabled tables on which the current user has one or more of the following privileges: SELECT, INSERT, DELETE, UPDATE.

#### **Related Views**

- USER\_WM\_VERSIONED\_TABLES contains information about version-enabled tables that the current user owns.
- DBA\_WM\_VERSIONED\_TABLES contains information about all that the current user owns.

| Column       | Datatype        | Null?       | Description  |
|--------------|-----------------|-------------|--|
| TABLE_NAME   | VARCHAR2 (128)  | NOT<br>NULL | Name of a version-enabled table.   |
| OWNER        | VARCHAR2 (128)  | NOT<br>NULL | Owner (schema) of the table.   |
| STATE        | VARCHAR2(11)    |             | State of the table: one of the values described following this table.  |
| HISTORY      | VARCHAR2(22)    |             | History option for the table: NONE, VIEW_W_OVERWRITE, or VIEW_WO_OVERWRITE. (For an explanation of the history option values, see the information about the EnableVersioning procedure in DBMS_WM Package: Reference.) |
| NOTIFICATION | VARCHAR2(3)     |             | (Not used for this release.)   |
| CONFLICT     | VARCHAR2(4000)  |             | YES if there are any conflicts on the table between the workspace that performed the SetConflictWorkspace operation and its parent workspace; otherwise, NO.   |
| DIFF         | VARCHAR2 (4000) |             | YES if there are any differences for this table as a result of a SetDiffVersions operation; otherwise, NO.   |
| VALIDTIME    | VARCHAR2(3)     |             | YES if valid time is enabled on the table; otherwise, NO.  |

#### STATE is one of the following values:

- ADD\_VT: The AlterVersionedTable procedure (with the alter\_option parameter set to 'ADD\_VALID\_TIME') is being performed on this table.
- AVTDDL: The AlterVersionedTable procedure is being performed on this table.
- BDDL: The BeginDDL procedure is being performed on the table.
- BL F BEGIN: The CommitBulkLoading procedure is being performed on this table.
- BL P BEGIN: The BeginBulkLoading procedure is being performed on this table.
- BL P END: The table is active in a bulk loading session.



- BL R BEGIN: The RollbackBulkLoading procedure is being performed on this table.
- CDDL: The CommitDDL procedure is being performed on the table.
- D HIST COLS: The columns of the table version-enabled are being downgraded.
- DDL: The table is active in a DDL session.
- DV: The table is being version-disabled.
- EV: The table is being version-enabled.
- IDDL: The Initialize\_After\_Import procedure is being performed on the table.
- LW DISABLED: The table has been lightweight version-disabled (an internal operation).
- LWDV: The table is being lightweight version-disabled (an internal operation).
- LWEV: The table is being lightweight version-enabled (an internal operation).
- ODDL: The GetOriginalDDL procedure is being performed on this table.
- RB\_IND: The AlterVersionedTable procedure (with the alter\_option parameter set to 'REBUILD INDEX') is being performed on this table.
- RN\_CONS: The AlterVersionedTable procedure (with the alter\_option parameter set to 'RENAME CONSTRAINT') is being performed on this table.
- RN\_IND: The AlterVersionedTable procedure (with the alter\_option parameter set to 'RENAME INDEX') is being performed on this table.
- SYNCVTV1: The AlterVersionedTable procedure (with the alter\_option parameter set to 'USE WM PERIOD FOR VALIDTIME') is being performed on this table.
- SYNCVTV2: The AlterVersionedTable procedure (with the alter\_option parameter set to 'USE\_SCALAR\_TYPES\_FOR\_VALIDTIME') is being performed on this table.
- TDDL: The Add\_Topo\_Geometry\_Layer or Add\_Topo\_Geometry\_Layer procedure is being performed on this table.
- U HIST COLS: The columns of the table version-enabled are being upgraded.
- VERSIONED: The table has been version-enabled.

### 5.16 ALL WM VT ERRORS

ALL\_WM\_VT\_ERRORS contains information about the error that occurred during the last call to the DisableVersioning or CommitDDL procedure that specified a table on which the current user has one or more of the following privileges: SELECT, INSERT, DELETE, UPDATE.

#### **Related View**

USER\_WM\_VT\_ERRORS contains information about the error that occurred during the
last call to the DisableVersioning or CommitDDL procedure that specified a table that the
current user owns and on which the current user has one or more of the following
privileges: SELECT, INSERT, DELETE, UPDATE.

| Column | Datatype       | Null? | Description                  |  |
|--------|----------------|-------|------------------------------|--|
| OWNER  | VARCHAR2 (128) | NOT   | Owner (schema) of the table. |  |
|        |                | NULL  |                              |  |



| Column     | Datatype       | Null?       | Description   |
|------------|----------------|-------------|---|
| TABLE_NAME | VARCHAR2 (128) | NOT<br>NULL | Name of a version-enabled table.  |
| STATE      | VARCHAR2(11)   |             | State of the table. For example, ${\tt EV}$ means that the table is being version-enabled, and ${\tt DV}$ means that the table is being version-disabled. |
| SQL_STR    | VARCHAR2(4000) |             | The SQL statement that failed during the processing of the DisableVersioning or CommitDDL procedure.  |
| STATUS     | VARCHAR2(49)   |             | Information about the state of the SQL statement that failed during the processing of the DisableVersioning or CommitDDL procedure.                       |
| ERROR_MSG  | VARCHAR2 (200) |             | Error message caused by the SQL statement that failed during the processing of the DisableVersioning or CommitDDL procedure.                              |

### 5.17 ALL\_WORKSPACE\_PRIVS

ALL\_WORKSPACE\_PRIVS contains information about Workspace Manager privileges in all workspaces that the current user can access.

#### **Related Views**

- USER\_WORKSPACE\_PRIVS contains information about Workspace Manager privileges in workspaces created by the current user.
- DBA\_WORKSPACE\_PRIVS contains information about Workspace Manager privileges in all workspaces.

| Column    | Datatype      | Null? | Description  |
|-----------|---------------|-------|--|
| GRANTEE   | VARCHAR2(128) |       | User or role to which the privilege was granted.   |
| WORKSPACE | VARCHAR2(128) |       | Name of the workspace.   |
| PRIVILEGE | VARCHAR2(23)  |       | Name of the Workspace Manager privilege.   |
| GRANTOR   | VARCHAR2(128) |       | User or role that granted the privilege.   |
| GRANTABLE | VARCHAR2(3)   |       | YES if grantee was given the grant option (that is, can grant the privilege to other users); NO if grantee was not given the grant option. |

### 5.18 ALL\_WORKSPACE\_SAVEPOINTS

ALL\_WORKSPACE\_SAVEPOINTS contains information about savepoints in all workspaces that the current user can access.

#### **Related Views**

- USER\_WORKSPACE\_SAVEPOINTS contains information about savepoints in workspaces created by the current user.
- DBA\_WORKSPACE\_SAVEPOINTS contains information about savepoints in all workspaces.



| Column        | Datatype                 | Null?       | Description  |
|---------------|--------------------------|-------------|--|
| SAVEPOINT     | VARCHAR2 (128)           | NOT<br>NULL | Name of the savepoint. Explicit savepoints are named by users; implicit savepoints are named by Workspace Manager.   |
| WORKSPACE     | VARCHAR2 (128)           | NOT<br>NULL | Workspace in which the savepoint was created.  |
| IMPLICIT      | VARCHAR2(3)              |             | YES if the savepoint is implicit (that is, was created automatically by Workspace Manager); NO if the savepoint is explicit (that is, was created by a user).  |
| POSITION      | NUMBER(38)               |             | Position of the savepoint in the sequence in which savepoints were created.  |
| OWNER         | VARCHAR2 (128)           |             | Name of the user that created the savepoint.   |
| CREATETIME    | TIMESTAMP WITH TIME ZONE |             | Date and time that the savepoint was created.  |
| DESCRIPTION   | VARCHAR2 (1000)          |             | Description of the savepoint.  |
| CANROLLBACKTO | VARCHAR2(3)              |             | YES if the savepoint can be rolled back to; NO if the savepoint cannot be rolled back to. In a RollbackToSP operation, if any implicit savepoints have greater POSITION values than the position of the savepoint to be rolled back to, you must first merge or remove the workspaces that caused these intervening implicit savepoints to be created. |
| REMOVABLE     | VARCHAR2(3)              |             | YES if the savepoint can be removed; NO if the savepoint cannot be removed. An implicit savepoint cannot be removed if it has any child dependencies; all other implicit savepoints and all explicit savepoints can be removed.  |
| VERSION       | NUMBER                   |             | Version number of the specified savepoint within the workspace.  |

### 5.19 ALL\_WORKSPACES

ALL\_WORKSPACES contains information about all workspaces that the current user can access.

Its columns are the same as those for the DBA\_WORKSPACES view, except for the following:

- ALL\_WORKSPACES includes the following columns that are not in DBA\_WORKSPACES: CONTINUALLY\_REFRESHED, WORKSPACE\_LOCKMODE, and WORKSPACE\_LOCKMODE\_OVERRIDE.
- DBA\_WORKSPACES includes the following columns that are not in ALL\_WORKSPACES: SID and SERIAL#.

#### **Related Views**

- DBA\_WORKSPACES contains information about all workspaces. This view is only available to users with the WM\_ADMIN\_ROLE or SELECT\_CATALOG\_ROLE role.
- USER\_WORKSPACES contains information about workspaces created by the current user.



| Column                | Datatype       | Null? | Description  |
|-----------------------|----------------|-------|--|
| WORKSPACE             | VARCHAR2 (128) |       | Name of the workspace.   |
| WORKSPACE_ID          | NUMBER(38)     |       | ID of the workspace.   |
| PARENT_WORKSPACE      | VARCHAR2 (128) |       | Parent workspace of this workspace.  |
| PARENT_SAVEPOINT      | VARCHAR2 (128) |       | Implicit savepoint that was created in the parent workspace when this workspace was created.   |
| OWNER                 | VARCHAR2 (128) |       | Name of the user that created the workspace.   |
| CREATETIME            | TIMESTAMP WITH |       | Date and time that the workspace was created.  |
| DESCRIPTION           | VARCHAR2(1000) |       | Description of the workspace.  |
| FREEZE_STATUS         | VARCHAR2(8)    |       | FROZEN if the workspace is frozen (by a FreezeWorkspace operation); UNFROZEN if the workspace is not frozen.   |
| FREEZE_MODE           | VARCHAR2(16)   |       | NO_ACCESS, READ_ONLY, 1WRITER, or<br>1WRITER_SESSION. See the freezemode parameter<br>description for the FreezeWorkspace procedure in<br>DBMS_WM Package: Reference.  |
| FREEZE_WRITER         | VARCHAR2(128)  |       | The user allowed to make changes in the workspace; or null if the workspace is not frozen or if it is frozen in NO_ACCESS or READ_ONLY mode. See the freezewriter parameter description for the FreezeWorkspace procedure in DBMS_WM Package: Reference. |
| FREEZE_OWNER          | VARCHAR2 (128) |       | Name of the user that froze the workspace.   |
| SESSION_DURATION      | VARCHAR2(3)    |       | YES if the workspace is frozen only for the duration of the current session; NO if the workspace is frozen until an explicit UnfreezeWorkspace procedure call is made; null if the workspace is not currently frozen.                                    |
| CURRENT_SESSION       | VARCHAR2(3)    |       | YES if the current session is allowed to make changes in the workspace; NO if the current session is not allowed to make changes in the workspace; null if the workspace is not currently frozen in session_duration mode.                               |
| RESOLVE_STATUS        | VARCHAR2(8)    |       | ACTIVE if a conflict resolution session is in progress; INACTIVE if a conflict resolution session is not in progress.  |
| RESOLVE_USER          | VARCHAR2 (128) |       | Name of the user that started the conflict resolution session if resolve_status is ACTIVE; otherwise, null.  |
| CONTINUALLY_REFRESHED | VARCHAR2(3)    |       | YES if the workspace is continually refreshed (see the description of the isrefreshed parameter of the CreateWorkspace procedure); NO if the workspace is not continually refreshed.   |
| WORKSPACE_LOCKMODE    | VARCHAR2 (19)  |       | EXCLUSIVE if the locking mode is exclusive; SHARED is the locking mode is shared; CARRY if the locking mode is carry-forward. See the lockmode parameter description for the SetWorkspaceLockModeON procedure in DBMS_WM Package: Reference.             |



| Column                          | Datatype       | Null? | Description  |
|---------------------------------|----------------|-------|--|
| WORKSPACE_LOCKMODE_OV<br>ERRIDE | VARCHAR2(3)    |       | YES if the override option is TRUE; NO if the override option is FALSE; null if the workspace lock mode is not set. See the override parameter description for the SetWorkspaceLockModeON procedure in DBMS_WM Package: Reference. |
| MP_ROOT_WORKSPACE               | VARCHAR2 (128) |       | Name of the root workspace of the multiparent graph; null if the workspace is not part of a multiparent graph. (Multiparent workspaces are explained in Multiparent Workspaces.)   |

### 5.20 DBA\_REMOVED\_WORKSPACES

DBA\_REMOVED\_WORKSPACES contains information about workspaces that have been removed during a RemoveWorkspace operation or a MergeWorkspace operation in which the remove\_workspace parameter value was true, and while the value of the Workspace Manager system parameter KEEP\_REMOVED\_WORKSPACES\_INFO was ON. (This system parameter is described in System Parameters for Workspace Manager.) Its columns are the same as those in ALL\_REMOVED\_WORKSPACES. This view is only available to users with the WM ADMIN ROLE OF SELECT CATALOG ROLE role.

### 5.21 DBA\_WM\_SYS\_PRIVS

DBA\_WM\_SYS\_PRIVS contains information about all users that have Workspace Manager system-level privileges (that is, privilege names containing \_ANY\_WORKSPACE, as explained in Privilege Management with Workspace Manager). This view is only available to users with the WM ADMIN ROLE or SELECT CATALOG ROLE role.

| Column    | Datatype       | Null? | Description  |
|-----------|----------------|-------|--|
| GRANTEE   | VARCHAR2 (128) |       | User or role to which the system-level privilege was granted.  |
| PRIVILEGE | VARCHAR2(23)   |       | Name of the Workspace Manager system-level privilege.  |
| GRANTOR   | VARCHAR2(128)  |       | User or role that granted the system-level privilege.  |
| GRANTABLE | VARCHAR2(3)    |       | YES if grantee was given the grant option (that is, can grant the privilege to other users); NO if grantee was not given the grant option. |

#### 5.22 DBA WM VERSIONED TABLES

DBA\_WM\_VERSIONED\_TABLES contains information about all version-enabled tables. Its columns are the same as those in ALL\_WM\_VERSIONED\_TABLES. This view is only available to users with the WM ADMIN ROLE or SELECT CATALOG ROLE role.

#### 5.23 DBA WM VT ERRORS

DBA\_WM\_VT\_ERRORS contains information about the error that occurred during the last call to the DisableVersioning, CommitDDL, or RecoverFromDroppedUser procedure. Its



columns are the same as those in ALL\_WM\_VT\_ERRORS. This view is only available to users with the  $\mbox{WM}_{\mbox{ADMIN}_{\mbox{ROLE}}}$  or  $\mbox{SELECT}_{\mbox{CATALOG}_{\mbox{ROLE}}}$  role.

### 5.24 DBA\_WORKSPACE\_PRIVS

DBA\_WORKSPACE\_PRIVS contains information about Workspace Manager privileges in all workspaces. Its columns are the same as those in ALL\_WORKSPACE\_PRIVS. This view is only available to users with the WM ADMIN ROLE or SELECT CATALOG ROLE role.

### 5.25 DBA\_WORKSPACE\_SAVEPOINTS

DBA\_WORKSPACE\_SAVEPOINTS contains information about savepoints in all workspaces. Its columns are the same as those in ALL\_WORKSPACE\_SAVEPOINTS. This view is only available to users with the WM\_ADMIN\_ROLE or SELECT\_CATALOG\_ROLE role.

### 5.26 DBA WORKSPACE SESSIONS

DBA\_WORKSPACE\_SESSIONS contains information about all users and workspaces (except for the LIVE workspace). This view is only available to users with the WM\_ADMIN\_ROLE or SELECT\_CATALOG\_ROLE role. It is useful for monitoring users in the different workspaces.

| Column     | Datatype       | Null?       | Description  |
|------------|----------------|-------------|--|
| USERNAME   | VARCHAR2 (128) |             | User name.   |
| WORKSPACE  | VARCHAR2 (128) | NOT<br>NULL | Workspace that the user is currently in.   |
| SID        | NUMBER         |             | Session ID.  |
| STATUS     | VARCHAR2(8)    |             | ACTIVE if the user currently has an open transaction (that is, a database transaction); INACTIVE if the user does not have an open transaction.  |
| ISIMPLICIT | VARCHAR2(3)    |             | ${\tt NO}$ if the session has executed GotoWorkspace or performed a DML operation on a version-enabled table. Otherwise, YES for any session in the LIVE workspace (the default for any session connecting to the database). |

#### 5.27 DBA WORKSPACES

DBA\_WORKSPACES contains information about all workspaces, including those whose removal has been deferred. This view is only available to users with the <code>WM\_ADMIN\_ROLE</code> or <code>SELECT\_CATALOG\_ROLE</code> role.

Its columns are the same as those for the ALL\_WORKSPACES view, except for the following:

 ALL\_WORKSPACES includes the following columns that are not in DBA\_WORKSPACES: CONTINUALLY\_REFRESHED, WORKSPACE\_LOCKMODE, and WORKSPACE\_LOCKMODE\_OVERRIDE.



 DBA\_WORKSPACES includes the following columns that are not in ALL\_WORKSPACES: SID, SERIAL#, and INST\_ID.

#### Related Views

- ALL\_WORKSPACES contains information about all workspaces.
- USER\_WORKSPACES contains information about workspaces created by the current user.

| Column           | Datatype                 | Null? | Description   |
|------------------|--------------------------|-------|---|
| WORKSPACE        | VARCHAR2 (128)           |       | Name of the workspace.  |
| WORKSPACE_ID     | NUMBER (38)              |       | ID of the workspace.  |
| PARENT_WORKSPACE | VARCHAR2(128)            |       | Parent workspace of this workspace.   |
| PARENT_SAVEPOINT | VARCHAR2 (128)           |       | Implicit savepoint that was created in the parent workspace when this workspace was created.  |
| OWNER            | VARCHAR2(128)            |       | Name of the user that created the workspace.  |
| CREATETIME       | TIMESTAMP WITH TIME ZONE |       | Date and time that the workspace was created.   |
| DESCRIPTION      | VARCHAR2(1000)           |       | Description of the workspace.   |
| FREEZE_STATUS    | VARCHAR2(8)              |       | FROZEN if the workspace is frozen (by a FreezeWorkspace operation); UNFROZEN if the workspace is not frozen.  |
| FREEZE_MODE      | VARCHAR2 (16)            |       | NO_ACCESS, READ_ONLY, 1WRITER, 1WRITER_SESSION, or DEFERRED_REMOVAL. See the freezemode parameter description for the FreezeWorkspace procedure in DBMS_WM Package: Reference.  |
|                  |                          |       | If the value is <code>lwriter_session</code> , you can examine the <code>SID</code> , <code>SERIAL#</code> , and <code>INST_ID</code> column values to see which session has a lock on the workspace.   |
| FREEZE_WRITER    | VARCHAR2 (128)           |       | The user allowed to make changes in the workspace; or null if the workspace is not frozen or if it is frozen in NO_ACCESS, READ_ONLY, or DEFERRED_REMOVAL mode. See the freezewriter parameter description for the FreezeWorkspace procedure in DBMS_WM Package: Reference. |
| SID              | NUMBER                   |       | Oracle session identifier (SID) of the associated session.  |
| SERIAL#          | NUMBER                   |       | Serial number associated with the session.  |
| INST_ID          | NUMBER                   |       | Instance ID associated with the session.  |
| FREEZE_OWNER     | VARCHAR2(128)            |       | Name of the user that froze the workspace.  |
| SESSION_DURATION | VARCHAR2(3)              |       | YES if the workspace is frozen only for the duration of the current session; NO if the workspace is frozen until an explicit UnfreezeWorkspace procedure call is made; null if the workspace is not currently frozen.   |
| CURRENT_SESSION  | VARCHAR2(3)              |       | YES if the current session is allowed to make changes in the workspace; NO if the current session is not allowed to make changes in the workspace; null if the workspace is not currently frozen in session_duration mode.  |



| Column            | Datatype       | Null? | Description  |
|-------------------|----------------|-------|--|
| RESOLVE_STATUS    | VARCHAR2(8)    |       | ACTIVE if a conflict resolution session is in progress; INACTIVE if a conflict resolution session is not in progress.  |
| RESOLVE_USER      | VARCHAR2 (128) |       | Name of the user that started the conflict resolution session if resolve_status is ACTIVE; otherwise, null.  |
| MP_ROOT_WORKSPACE | VARCHAR2 (128) |       | Name of the root workspace of the multiparent graph; null if the workspace is not part of a multiparent graph. (Multiparent workspaces are explained in Multiparent Workspaces.) |

#### 5.28 ROLE\_WM\_PRIVS

ROLE\_WM\_PRIVS contains information about privileges that all roles granted to the current user have in each workspace.

#### **Related View**

 USER\_WM\_PRIVS contains information about privileges that the current user has in each workspace.

| Column    | Datatype       | Null? | Description   |
|-----------|----------------|-------|---|
| ROLE      | VARCHAR2 (128) |       | Name of the role.   |
| WORKSPACE | VARCHAR2(128)  |       | Name of the workspace.  |
| PRIVILEGE | VARCHAR2(23)   |       | Name of the Workspace Manager privilege.  |
| GRANTABLE | VARCHAR2(3)    |       | <code>YES</code> if the role was given the grant option (that is, can grant the privilege to other users); $NO$ if the role was not given the grant option. |

### 5.29 USER MP GRAPH WORKSPACES

USER\_MP\_GRAPH\_WORKSPACES contains information about multiparent graph workspaces (explained in Multiparent Workspaces) for which the leaf workspace is owned by the current user. Its columns are the same as those in ALL MP GRAPH WORKSPACES.

### 5.30 USER\_MP\_PARENT\_WORKSPACES

USER\_MP\_PARENT\_WORKSPACES contains information about parent workspaces of multiparent workspaces (explained in Multiparent Workspaces) that the current user owns. Its columns are the same as those in ALL MP PARENT WORKSPACES.

### 5.31 USER REMOVED WORKSPACES

USER\_REMOVED\_WORKSPACES contains information about workspaces, that the current user owns, that have been removed during a RemoveWorkspace operation or a MergeWorkspace operation in which the remove\_workspace parameter value was



true, and while the value of the Workspace Manager system parameter KEEP\_REMOVED\_WORKSPACES\_INFO was ON. (This system parameter is described in System Parameters for Workspace Manager.) Its columns are the same as those in ALL\_REMOVED\_WORKSPACES.

#### 5.32 USER\_WM\_CONS\_COLUMNS

USER\_WM\_CONS\_COLUMNS contains information about columns in unique constraints on version-enabled tables that the current user owns. Its columns are the same as those in ALL\_WM\_CONS\_COLUMNS, except it does not contain an OWNER column.

### 5.33 USER\_WM\_CONSTRAINTS

USER\_WM\_CONSTRAINTS contains information about constraints on version-enabled tables that the current user owns. It provides information about the following kinds of constraints: UNIQUE constraint, unique index, PRIMARY KEY constraints, and CHECK constraints. Its columns are the same as those in ALL\_WM\_CONSTRAINTS, except it does not contain an OWNER or INDEX OWNER column.

### 5.34 USER\_WM\_IND\_COLUMNS

USER\_WM\_IND\_COLUMNS contains information about indexes used for enforcing unique constraints on version-enabled tables that the current user owns. Its columns are the same as those in ALL\_WM\_IND\_COLUMNS, except it does not contain an OWNER column.

### 5.35 USER\_WM\_IND\_EXPRESSIONS

USER\_WM\_IND\_EXPRESSIONS contains information about indexes used for enforcing unique constraints on version-enabled tables that the current user owns. Its columns are the same as those in ALL\_WM\_IND\_EXPRESSIONS, except it does not contain an <code>OWNER</code> column.

### 5.36 USER\_WM\_LOCKED\_TABLES

USER\_WM\_LOCKED\_TABLES contains information about Workspace Manager locks on rows in version-enabled tables that the current user owns. Its columns are the same as those in ALL\_WM\_LOCKED\_TABLES.

### 5.37 USER\_WM\_MODIFIED\_TABLES

USER\_WM\_MODIFIED\_TABLES contains information about version-enabled tables that have been modified and that the current user owns. Its columns are the same as those in ALL\_WM\_MODIFIED\_TABLES.

### 5.38 USER\_WM\_POLICIES

USER\_WM\_POLICIES contains information about Oracle Virtual Private Database (VPD) security policies defined on any version-enabled table or related view owned by the current

user. Its columns are the same as those in the ALL\_WM\_POLICIES view, except it does not include an OWNER column.

Workspace Manager uses this information to provide VPD support, which is described in Virtual Private Database Considerations.

### 5.39 USER\_WM\_PRIVS

USER\_WM\_PRIVS contains information about privileges that the current user has in each workspace.

#### **Related View**

 ROLE\_WM\_PRIVS contains information about privileges that all roles granted to the current user have in each workspace.

| Column    | Datatype       | Null? | Description   |
|-----------|----------------|-------|---|
| WORKSPACE | VARCHAR2(128)  |       | Name of the workspace.  |
| PRIVILEGE | VARCHAR2(23)   |       | Name of the Workspace Manager privilege.  |
| GRANTOR   | VARCHAR2 (128) |       | Name of the user that granted the privilege to the current user.  |
| GRANTABLE | VARCHAR2(3)    |       | YES if the user was given the grant option (that is, can grant the privilege to other users); $\mathbb{NO}$ if the user was not given the grant option. |

### 5.40 USER\_WM\_RIC\_INFO

USER\_WM\_RIC\_INFO contains information about referential integrity constraints in version-enabled tables that the current user owns. Its columns are the same as those in ALL\_WM\_RIC\_INFO.

Workspace Manager uses this information to provide referential integrity support, which is described in Referential Integrity Support.

### 5.41 USER\_WM\_TAB\_TRIGGERS

USER\_WM\_TAB\_TRIGGERS contains information about triggers that are owned by the current user and that are on version-enabled tables. Its columns are the same as those in ALL\_WM\_TAB\_TRIGGERS, except that it does not contain the TRIGGER\_OWNER column.

### 5.42 USER\_WM\_VERSIONED\_TABLES

USER\_WM\_VERSIONED\_TABLES contains information about version-enabled tables that the current user owns. Its columns are the same as those in ALL\_WM\_VERSIONED\_TABLES.



### 5.43 USER\_WM\_VT\_ERRORS

USER\_WM\_VT\_ERRORS contains information about the error that occurred during the last call to the DisableVersioning or CommitDDL procedure that specified a table that the current user owns and on which the current user has one or more of the following privileges: SELECT, INSERT, DELETE, UPDATE. Its columns are the same as those in ALL\_WM\_VT\_ERRORS.

### 5.44 USER\_WORKSPACE\_PRIVS

USER\_WORKSPACE\_PRIVS contains information about Workspace Manager privileges in workspaces created by the current user. Its columns are the same as those in ALL\_WORKSPACE\_PRIVS.

### 5.45 USER\_WORKSPACE\_SAVEPOINTS

USER\_WORKSPACE\_SAVEPOINTS contains information about savepoints in workspaces created by the current user. Its columns are the same as those in ALL WORKSPACE SAVEPOINTS.

### 5.46 USER\_WORKSPACES

USER\_WORKSPACES contains information about workspaces created by the current user. Its columns are the same as those in ALL\_WORKSPACES.

### 5.47 WM COMPRESS BATCH SIZES

WM\_COMPRESS\_BATCH\_SIZES contains information related to compression capabilities for version-enabled tables. This view is only available to users with the  $\mbox{WM\_ADMIN\_ROLE}$  or  $\mbox{SELECT\_CATALOG\_ROLE}$  role.

| Column      | Datatype       | Null?       | Description   |
|-------------|----------------|-------------|---|
| OWNER       | VARCHAR2 (128) | NOT<br>NULL | User name of the table owner.   |
| TABLE_NAME  | VARCHAR2(128)  | NOT<br>NULL | Name of the version-enabled table.  |
| BATCH_SIZE  | VARCHAR2 (23)  |             | TABLE if the table can be compressed as a single batch only; TABLE/PRIMARY_KEY_RANGE if the table can be compressed as a single batch or in multiple batches. |
| NUM_BATCHES | NUMBER         |             | 1 if BATCH_SIZE is TABLE, or a number specifying the number of batches to be used for compression operations when a batch size of PRIMARY_KEY_RANGE is used.  |



WM\_COMPRESSIBLE\_TABLES contains information about version-enabled tables that need to be compressed (if compression is to be performed) between two savepoints in a workspace. To create rows in this view, use the SetCompressWorkspace procedure.

| Column          | Datatype       | Null?       | Description   |
|-----------------|----------------|-------------|---|
| OWNER           | VARCHAR2 (128) | NOT<br>NULL | User name of the table owner.   |
| TABLE_NAME      | VARCHAR2 (128) | NOT<br>NULL | Name of the version-enabled table.  |
| WORKSPACE       | VARCHAR2 (256) |             | Name of a workspace that was set as a result of a call to the SetCompressWorkspace procedure.   |
| BEGIN_SAVEPOINT | VARCHAR2(256)  |             | Savepoint on the first version of the compression range. If the firstSP parameter was null in the call to the SetCompressWorkspace procedure, this column contains BEGINNING.                 |
| END_SAVEPOINT   | VARCHAR2(256)  |             | Savepoint on the last version of the compression range. If both the firstSP and secondSP parameters were null in the call to the SetCompressWorkspace procedure, this column contains LATEST. |

### 5.49 WM\_EVENTS\_INFO

WM\_EVENTS\_INFO contains information about the capture of Workspace Manager events. For information about Workspace Manager events, see Workspace Manager Events.

| Column     | Datatype       | Null?       | Description  |
|------------|----------------|-------------|--|
| EVENT_NAME | VARCHAR2 (128) | NOT<br>NULL | Name indicating the type of event.   |
| CAPTURE    | VARCHAR2(3)    |             | ON if events of this type are being captured; $OFF$ if events of this type are not being captured. |

### 5.50 WM\_INSTALLATION

WM\_INSTALLATION contains information about the installed release of Workspace Manager. The information includes the Workspace Manager version number (OWM VERSION) and the Workspace Manager system parameters.

| Column | Datatype       | Null? | Description   |
|--------|----------------|-------|---|
| NAME   | VARCHAR2 (128) |       | Name of an informational item or system parameter pertaining to the current release of Workspace Manager on the system. (System parameters are explained in System Parameters for Workspace Manager.) |



| Column | Datatype        | Null? | Description   |
|--------|-----------------|-------|---|
| VALUE  | VARCHAR2 (4000) |       | Value associated with the informational item or system parameter identified in the NAME column. |

### 5.51 xxx\_CONF Views

There is one conflict view for each version-enabled table. Each conflict view has a name in the form <table\_name>\_CONF. For example, if the EMPLOYEE table is version-enabled, the EMPLOYEE CONF metadata view exists.

Each conflict view contains the columns shown in Table 5-1.

Table 5-1 Columns in the xxx CONF Views

| Column   | Datatype                           | Description  |
|--|------------------------------------|--|
| WM_WORKSPACE                                   | VARCHAR2 (256)                     | Workspace in which the conflict exists.  |
| (One column for each column in original table) | (Same as column in original table) | Value of the column in this workspace.   |
| WM_VALID                                       | WM_PERIOD                          | Time period during which the row is valid, if<br>the table has valid time support (described in<br>Workspace Manager Valid Time Support).  |
|  |                                    | If you set the USE_SCALAR_TYPES_FOR_VALIDTIME system parameter (described in System Parameters for Workspace Manager) to ON, this column is replaced by two columns, WM_VALIDTIALL, of type TIMEZONE WITH TIMESTAMP. |
| WM_DELETED                                     | VARCHAR2(3)                        | YES if the row has been deleted; NO if the row has not been deleted; NE if the row is nonexistent (does not exist).  |
| WM_CONFLICTPERIOD                              | WM_PERIOD                          | Overlapping period of the rows for which conflicts were detected, if the table has valid time support (described in Workspace Manager Valid Time Support).   |

A SELECT operation from a conflict view uses the workspace conflict context established by the GotoWorkspace procedure, unless you have specified a workspace conflict context for the session by using the SetConflictWorkspace procedure. Selecting from the conflict view finds rows in that table that are changed in the current workspace context, and compares their values with corresponding rows in the parent workspace to identify conflicts. If the current workspace conflict context is the LIVE workspace, all rows in the table are selected and no conflicts are found.

The following example lists the key value and all column values of conflicting rows in the EMPLOYEE table in the current workspace and its parent workspace. The conflict view reflects the context established by a previous call to the GetWorkspace or SetConflictWorkspace procedure to set the workspace conflict context (the current workspace in this case).

SELECT \* FROM EMPLOYEE CONF;



If ID, NAME, and CITY are the columns in the EMPLOYEE table, then assume the following values:

| WM_WORKSPACE | <u>ID</u> | <u>NAME</u> | CITY   | WM_DELETED |
|--------------|-----------|-------------|--------|------------|
| NEWWORKSPACE | 12        | SMITH       | NASHUA | NO         |
| DiffBase     | 12        | SMITH       | NY     | NO         |
| LIVE         | 12        | SMITH       | BOSTON | NO         |

The database row identified by ID = 12 was changed in NEWWORKSPACE and LIVE workspaces. In NEWWORKSPACE the city was changed to NASHUA, and in the LIVE workspace the city was changed to BOSTON. When NEWWORKSPACE is merged into LIVE, this row will show up as a conflict. The application must pick between the choices and resolve conflicts in favor of the workspace with the desired value.

Note that DiffBase refers to the common ancestor (or base), as explained in the Usage Notes for the SetDiffVersions procedure.

The following example begins a conflict resolution session, calls the ResolveConflicts procedure to delete the conflicting row from the NEWWORKSPACE workspace and to insert the value in the parent workspace (LIVE) into both workspaces, commits the transaction, and ends the conflict resolution session.

```
DBMS_WM.BeginResolve ('NEWWORKSPACE');
DBMS_WM.ResolveConflicts ('NEWWORKSPACE', 'EMPLOYEE', 'ID = 12', 'PARENT');
COMMIT;
DBMS WM.CommitResolve ('NEWWORKSPACE');
```

For additional information about conflict resolution, see Resolving Conflicts Before a Merge or Refresh Operation.

### 5.52 xxx DIFF Views

There is one difference view for each version-enabled table. Each difference view has a name in the form <table\_name>\_DIFF. For example, if the EMPLOYEE table is version-enabled, the EMPLOYEE\_DIFF metadata view exists. Rows are added to one or more xxx\_DIFF views each time the SetDiffVersions procedure is executed.

Each difference view contains the columns shown in Table 5-2.

Table 5-2 Columns in the xxx DIFF Views

| Column   | Datatype                           | Description                            |
|--|------------------------------------|--|
| (One column for each column in original table) | (Same as column in original table) | Value of the column in this workspace. |



Table 5-2 (Cont.) Columns in the xxx\_DIFF Views

| Column        | Datatype      | Description  |
|---------------|---------------|--|
| WM_VALID      | WM_PERIOD     | Time period during which the row is valid, if the table has valid time support (described in Workspace Manager Valid Time Support).  |
|               |               | If you set the USE_SCALAR_TYPES_FOR_VALIDTIME system parameter (described in System Parameters for Workspace Manager) to ON, this column is replaced by two columns, WM_VALIDTROM and WM_VALIDTILL, of type TIMEZONE WITH TIMESTAMP. |
| WM_DIFFVER    | VARCHAR2(256) | Branch from which the values in the preceding columns are taken. (See the explanation following this table.)   |
| WM_CODE       | VARCHAR2(2)   | One of the following codes describing the change: $\mathbb{U}$ (updated), $\mathbb{D}$ (deleted), $\mathbb{I}$ (inserted), $\mathbb{NC}$ (no change), $\mathbb{NE}$ (nonexistent).   |
| WM_DIFFPERIOD | WM_PERIOD     | Overlapping period of the rows for which a difference was detected, if the table has valid time support (described in Workspace Manager Valid Time Support).   |

The WM DIFFVER value is in one of the following formats:

- '<workspace1>, <savepoint1>'
- '<workspace2>, <savepoint2>'
- 'DiffBase'

If the two-parameter version of the SetDiffVersions procedure was used, the value of savepoint1 or savepoint2 is LATEST.

Note the following about the possible values for WM CODE:

- NC will appear for rows in workspaces that did not change the value when another workspace did change the value. For example, if '<workspace2>, <savepoint2>' updated the row, the code for that row is U, but the code for the '<workspace1>, <savepoint1>' and 'DiffBase' rows is NC if they did not modify the row.
- NE will appear for 'DiffBase' if a row is inserted in one or more branches, and NE will appear for 'DiffBase' and a branch if only one branch has had any insert operations.

For more information, including an example showing rows being added to a differences view, see the section on the SetDiffVersions procedure in DBMS\_WM\_Package: Reference.

### 5.53 xxx\_HIST Views

There is one history view for each version-enabled table, regardless of the value specified for the hist parameter in the call to the EnableVersioning procedure. Each history view has a

name in the form <table\_name>\_HIST. For example, if the EMPLOYEE table is versionenabled, the EMPLOYEE HIST metadata view exists.

You can use the history views to log and audit modifications to version-enabled tables.

Each history view contains the columns shown in Table 5-3. However, the WM\_CREATETIME and WM\_RETIRETIME columns are included only if the <code>hist</code> parameter was set to <code>VIEW\_W\_OVERWRITE</code> or <code>VIEW\_WO\_OVERWRITE</code> in the call to the <code>EnableVersioning</code> procedure.

Table 5-3 Columns in the xxx HIST Views

| Column   | Datatype                           | Description  |
|--|------------------------------------|--|
| (One column for each column in original table) | (Same as column in original table) | Value of the column in this workspace.   |
| WM_VALID                                       | WM_PERIOD                          | Time period during which the row is valid, if the table has valid time support (described in Workspace Manager Valid Time Support).  |
|  |                                    | If you set the USE_SCALAR_TYPES_FOR_VALIDTIME system parameter (described in System Parameters for Workspace Manager) to ON, this column is replaced by two columns, WM_VALIDTROM and WM_VALIDTILL, of type TIMEZONE WITH TIMESTAMP. |
| WM_WORKSPACE                                   | VARCHAR2 (128)                     | Name of the workspace containing the row.  |
| WM_VERSION                                     | NUMBER (38)                        | Version number of the row with which the data is associated.   |
| WM_USERNAME                                    | VARCHAR2 (128)                     | Name of the user that created the row.   |
| WM_OPTYPE                                      | VARCHAR2(1)                        | Type of change operation that was performed on the row: $\ \ \square$ (delete), $\ \ \square$ (insert), or $\ \square$ (update).   |
| WM_CREATETIME                                  | TIMESTAMP WITH<br>TIME ZONE        | Time when the row was created or updated. (This column is present only if VIEW_W_OVERWRITE or VIEW_WO_OVERWRITE was specified for the hist parameter in the call to the EnableVersioning procedure.)                                 |
| WM_RETIRETIME                                  | TIMESTAMP WITH<br>TIME ZONE        | Time when the row was deleted or modified. (This column is present only if VIEW_W_OVERWRITE or VIEW_WO_OVERWRITE was specified for the hist parameter in the call to the EnableVersioning procedure.)                                |

### 5.54 xxx LOCK Views

There is one lock view for each version-enabled table. Each lock view has a name in the form <table\_name>\_LOCK. For example, if the EMPLOYEE table is version-enabled, the EMPLOYEE\_LOCK metadata view exists. (For an explanation of Workspace Manager locking, see Lock Management with Workspace Manager.)

Each lock view contains the columns shown in Table 5-4.



Table 5-4 Columns in the xxx\_LOCK Views

| Column   | Datatype                           | Description  |
|--|------------------------------------|--|
| (One column for each column in original table) | (Same as column in original table) | Value of the column in this workspace.   |
| WM_VALID                                       | WM_PERIOD                          | Time period during which the row is valid, if the table has valid time support (described in Workspace Manager Valid Time Support).  |
|  |                                    | If you set the USE_SCALAR_TYPES_FOR_VALIDTIME system parameter (described in System Parameters for Workspace Manager) to ON, this column is replaced by two columns, WM_VALIDFROM and WM_VALIDTILL, of type TIMEZONE WITH TIMESTAMP. |
| WM_LOCKMODE                                    | VARCHAR2(19)                       | Type of lock: EXCLUSIVE, WORKSPACE EXCLUSIVE, VERSION EXCLUSIVE, or SHARED.  |
| WM_USERNAME                                    | VARCHAR2(128)                      | User name of the owner of the lock.  |
| WM_LOCKINGWORKSPACE                            | VARCHAR2 (128)                     | Name of the workspace in which the lock was placed.  |
| WM_INCURWORKSPACE                              | VARCHAR2(3)                        | YES if the row is contained in the current workspace; NO if the row is not contained in the current workspace.   |

### 5.55 xxx\_MW Views

There is one multiworkspace view for each version-enabled table. Each multiworkspace view has a name in the form <table\_name>\_MW. For example, if the EMPLOYEE table is version-enabled, the EMPLOYEE\_MW metadata view exists. Rows are added to one or more xxx\_MW views each time the SetMultiWorkspaces procedure (described in DBMS\_WM Package: Reference) is executed.

Each multiworkspace view contains the columns shown in Table 5-5.

Table 5-5 Columns in the xxx\_MW Views

| Column   | Datatype                           | Description                            |
|--|------------------------------------|--|
| (One column for each column in original table) | (Same as column in original table) | Value of the column in this workspace. |



Table 5-5 (Cont.) Columns in the xxx\_MW Views

| Column         | Datatype      | Description  |
|----------------|---------------|--|
| WM_VALID       | WM_PERIOD     | Time period during which the row is valid, if the table has valid time support (described in Workspace Manager Valid Time Support).  |
|                |               | If you set the USE_SCALAR_TYPES_FOR_VALIDTIME system parameter (described in System Parameters for Workspace Manager) to ON, this column is replaced by two columns, WM_VALIDFROM and WM_VALIDTILL, of type TIMEZONE WITH TIMESTAMP. |
| WM_MODIFIED_BY | VARCHAR2(128) | Workspace containing the row that was modified.  |
| WM_SEEN_BY     | CLOB          | Comma-delimited list of workspaces from which the row is visible.  |
| WM_OPTYPE      | VARCHAR2(1)   | One of the following codes describing the change: $\mbox{\tt U}$ (updated), $\mbox{\tt I}$ (inserted).   |

You can use the <table\_name>\_MW view to see changes in another workspace without leaving the current workspace (for example, to check if there is a conflict with the other workspace). Each row in the view shows the data as it would be in that workspace if the workspace had been merged when the row was inserted in the view.

You can also use the <table\_name>\_DIFF view (see xxx\_DIFF Views) to see changes in another workspace without leaving the current workspace; however, the <table\_name>\_DIFF view can be used for only two workspaces, whereas the <table\_name>\_MW view can be used for any number of workspaces. In addition, the <table\_name>\_DIFF view shows deleted rows, whereas the <table\_name>\_MW view does not show deleted rows.

For more information and several examples, see the information about the SetMultiWorkspaces procedure in DBMS\_WM Package: Reference .



### Part III

## **Supplementary Information**

#### This document has three parts:

- Conceptual and Usage Information provides conceptual and usage information about Workspace Manager.
- Reference Information provides reference information about the Workspace Manager PL/SQL API (DBMS\_WM package) and static data dictionary views.
- Part III provides supplementary information (appendixes and a glossary).

#### Part III contains the following:

- Installing Workspace Manager with Custom Databases
- Workspace Manager Error Messages
- Glossary



A

# Installing Workspace Manager with Custom Databases

Workspace Manager is installed by default in the seed database and in all databases created by the Database Configuration Assistant (DBCA). However, in all other Oracle databases, such as those you create with a customized procedure, you must install Workspace Manager before you can use its features.

To install Workspace Manager in a custom database, do the following:

1. At the system command prompt, change the current directory to the directory that contains Workspace Manager installation script and packages, as shown in the following example:

```
cd <ORACLE HOME>/rdbms/admin
```

2. Connect as SYS to the Oracle instance with a command in the following format:

```
sqlplus sys
```

Enter the password for the SYS account when you are prompted.

3. Run the owminst.plb script:

```
SQL> @owminst.plb
```

**4.** Verify the installation of Workspace Manager by entering the following command while connected as any valid database user, and ensure that the output is as shown here:



B

### Workspace Manager Error Messages

This appendix lists the Workspace Manager error messages, including the cause and recommended user action for each.

#### WM\_ERROR\_1 name of column 'string' has more than 28 characters

Cause: An attempt was made to version-enable a table that had a column with a name that has more than 28 characters.

Action: Ensure that all column names for the table are 28 characters or less.

WM\_ERROR\_2 'string' is not allowed for workspace: 'string' frozen in 'string' mode Cause: An operation was executed on a workspace that was frozen.

Action: Unfreeze the workspace before retrying the operation.

WM\_ERROR\_3 cannot modify primary key values for version-enabled table Cause: A DML operation that modifies one or more values in columns in the primary key constraint was performed on a version-enabled table.

Action: Do not perform DML operations on columns in the primary key constraints of versionenabled tables.

#### WM\_ERROR\_4 There are open short transactions on this table.

Cause: DisableVersioning failed because there were open database transactions on the table to be version-disabled.

Action: The user with the open database transaction should issue a standard database commit or rollback.

WM\_ERROR\_5 integrity constraint ('string'.'string') violated - child record found Cause: An attempt was made to delete or update a record in a parent table of a referential integrity constraint with the RESTRICT option, and there was a matching record in the child table of the integrity constraint. RESTRICT is a default property of a referential integrity constraint, the other being ON DELETE CASCADE, where the dependent rows in the child tables are deleted if corresponding rows in the parent table are deleted. The CASCADE option applies only to a deletion from the parent table. An update of the parent table always follows the RESTRICT option.

Action: Delete all matching records from the child table first.

WM\_ERROR\_6 integrity constraint ('string'.'string') violated - parent key not found Cause: An attempt was made to insert or update a record in a child table of a referential integrity constraint, and there was no matching record in the parent table of the integrity constraint.

Action: Insert a matching record in the parent table first.

#### WM\_ERROR\_7 WM not found on the import platform

Cause: Import of a version-enabled database failed because the import platform did not have Workspace Manager installed.

Action: Install Workspace Manager on the import platform and retry.

#### WM ERROR 8 the import platform cannot have any versioned tables

Cause: Import of a version-enabled database failed because the import platform already had one or more version-enabled tables.

Action: The import platform may not have any version-enabled tables. A clean install of Workspace Manager is needed on the import platform.

### WM\_ERROR\_9 the import platform has non-"LIVE" workspaces or explicit savepoints

Cause: Import of a version-enabled database failed because the import platform had either non-LIVE workspaces in the workspace hierarchy or explicit savepoints in the LIVE workspace.

Action: The import platform may have only the  ${\tt LIVE}$  workspace and there may be no explicit savepoints. A clean install of Workspace Manager is needed on the import platform.

#### WM\_ERROR\_10 unique key violation

Cause: An insert operation failed because it violated the table's primary key constraint.

Action: Ensure that the primary key is not violated by the insert operation in the current workspace.

#### WM\_ERROR\_11 need to be on the latest version to delete

Cause: A delete operation failed because the delete was being made in a non-LATEST version of a workspace.

Action: Ensure that the current session is on the LATEST version in the workspace by using the GotoWorkspace or GotoSavepoint procedures.

#### WM ERROR 12 need to be on the latest version to insert

Cause: An insert operation failed because the insert was being made in a non-LATEST version of a workspace.

Action: Ensure that the current session is on the LATEST version in the workspace by using the GotoWorkspace or GotoSavepoint procedures.

#### WM ERROR 13 need to be on the latest version to update

Cause: An update operation failed because the update was made in a non-LATEST version of a workspace.

Action: Ensure that the current session is on the LATEST version in the workspace by using the GotoWorkspace or GotoSavepoint procedures.

#### WM\_ERROR\_14 'string'.'string' has not been version enabled

Cause: This operation failed because it can only be invoked on a version-enabled table.

Action: Verify that the table is version-enabled.



#### WM ERROR 15 "/" is not allowed in a workspace name

Cause: CreateWorkspace failed because the workspace name contained a "/".

Action: Choose another workspace name that does not contain a "/".

### WM\_ERROR\_16 "WM\_ADMIN" system privilege is required to version disable a table in another schema

Cause: Disable Versioning failed because only a user with the WM\_ADMIN system privilege can version-disable a table in another schema.

Action: Ensure that the invoking user has the required privileges before attempting to version-disable this table. Otherwise, have the owner of the table version-disable it.

### WM\_ERROR\_17 "WM\_ADMIN" system privilege is required to version enable a table in another schema

Cause: EnableVersioning failed because only a user with the WM\_ADMIN system privilege can version-enable a table in another schema.

Action: Ensure that the invoking user has the required privileges before attempting to version-enable this table. Otherwise, have the owner of the table version-enable it.

### WM\_ERROR\_18 "WM\_ADMIN" system privilege or ownership is required to alter workspace attributes

Cause: AlterWorkspace failed because only a user with the WM\_ADMIN system privilege or the owner of the workspace can alter workspace attributes.

Action: Ensure that the invoking user has the required privileges before attempting to alter the workspace attributes. Otherwise, have the owner of the workspace alter the workspace attributes.

### WM\_ERROR\_19 "WM\_ADMIN" system privilege or ownership is required to freeze a workspace

Cause: FreezeWorkspace failed because only a user with the WM\_ADMIN system privilege or the owner of the workspace can freeze a workspace.

Action: Ensure that the invoking user has the required privileges before attempting to freeze the workspace. Otherwise, have the owner of the workspace freeze it.

### WM\_ERROR\_20 "WM\_ADMIN" system privilege or ownership is required to set workspace lock mode

Cause: SetWorkspaceLockModeOn failed because only a user with the WM\_ADMIN system privilege or the owner of the workspace can set the workspace lock mode.

Action: Ensure that the invoking user has the required privileges before attempting to set the workspace lock mode. Otherwise, have the owner of the workspace set the workspace lock mode.

#### WM\_ERROR\_21 insufficient privileges to change savepoint attributes

Cause: AlterSavepoint failed because only a user with the WM\_ADMIN system privilege or the owner of the workspace or savepoint can alter the savepoint attributes.

Action: Ensure that the invoking user has the required privileges before attempting to alter the savepoint attributes. Otherwise, have the workspace owner or the savepoint owner alter the savepoint attributes.



#### WM\_ERROR\_22 insufficient privileges to delete savepoint

Cause: DeleteSavepoint failed because only a user with the WM\_ADMIN system privilege or the owner of the workspace or savepoint can delete the savepoint.

Action: Ensure that the invoking user has the required privileges before attempting to delete the savepoint. Otherwise, have the workspace owner or the savepoint owner delete the savepoint.

#### WM\_ERROR\_23 a workspace already exists with the name: 'string'

Cause: CreateWorkspace failed because a workspace with the same name already existed in the system. Workspace Manager requires that workspace names be unique across the database.

Action: Choose another workspace name and retry.

WM\_ERROR\_24 a workspace cannot be rolled back over an implicit savepoint Cause: A RollbackWorkspace operation was invoked on a non-leaf workspace across an implicit savepoint.

Action: Do not rollback over an implicit savepoint. To remove the implicit savepoint, merge or remove the descendant workspace.

WM\_ERROR\_25 a table cannot be merged from the "LIVE" workspace Cause: MergeTable was invoked with the input workspace specified as the LIVE workspace. The LIVE workspace is the root workspace in the workspace hierarchy tree.

Action: Do not invoke MergeTable with the workspace parameter LIVE.

WM\_ERROR\_27 a table cannot be refreshed to the "LIVE" workspace Cause: RefreshTable was invoked with the input workspace specified as the LIVE workspace. The LIVE workspace is the root workspace in the workspace hierarchy tree.

Action: Do not invoke RefreshTable with the workspace parameter LIVE.

WM\_ERROR\_28 a table cannot be rolled back over an implicit savepoint Cause: A RollbackTable operation was invoked on a non-leaf workspace across an implicit savepoint.

Action: Do not rollback over an implicit savepoint. To remove the implicit savepoint, merge or remove the descendant workspace.

#### WM\_ERROR\_29 cannot rollback this table using RollbackTable

Cause: RollbackTable failed because the table to be rolled back is part of a referential integrity constraint.

Action: Use RollbackWorkspace or RollbackToSP instead.

#### WM ERROR 30 cannot merge this table using MergeTable

Cause: MergeTable failed because the table to be merged is part of a referential integrity constraint.

Action: Use MergeWorkspace instead.



#### WM\_ERROR\_31 All version enabled tables owned by 'string' must be disabled first.

Cause: An attempt was made to drop a database user who owns one or more versionenabled tables.

Action: Ensure that all the version-enabled tables owned by the user have been explicitly disabled before attempting to drop the database user.

#### WM\_ERROR\_32 An index-organized table cannot be version enabled.

Cause: Workspace Manager does not support index-organized tables.

Action: Ensure the table to be version-enabled is not index-organized.

#### WM\_ERROR\_33 attempt to 'string' a row locked by: 'string' in workspace 'string'

Cause: A DML operation failed because the row was previously locked.

Action: Wait for the lock on the row to be released or have the lock owner use the UnlockRows procedure to unlock the row. Consult the table's \_LOCK view to see which rows in this table are locked.

#### WM\_ERROR\_34 attempt to 'string' a row locked by 'string' in workspace: 'string'

Cause: A DML operation failed because the row was previously locked.

Action: Wait for the lock on the row to be released or have the lock owner use the UnlockRows procedure to unlock the row. Consult the table's \_LOCK view to see which rows in this table are locked.

#### WM\_ERROR\_35 attempt to lock a row locked in workspace: 'string'

Cause: The operation failed because a lock could not be obtained on the row, since it was already locked.

Action: Wait for the lock on the row to be released or have the lock owner use the UnlockRows procedure to unlock the row. Consult the table's \_LOCK view to see which rows in this table are locked.

#### WM ERROR 36 attempt to lock a row locked by 'string'

Cause: The operation failed because a lock could not be obtained on the row, since it was already locked.

Action: Wait for the lock on the row to be released or have the lock owner use the UnlockRows procedure to unlock the row. Consult the table's \_LOCK view to see which rows in this table are locked.

#### WM ERROR 37 attempt to modify a WM generated procedure

Cause: An attempt to drop or re-create a database procedure failed because that procedure was created by Workspace Manager.

Action: Do not drop or re-create this procedure.

#### WM\_ERROR\_38 cannot disable version a table modified in non-LIVE workspaces

Cause: DisableVersioning failed because the table had been modified in non- ${\tt LIVE}$  workspaces.

Action: Remove or merge all workspaces that have modified this table. Otherwise, use the FORCE option of DisableVersioning.



#### WM ERROR 39 cannot drop tables involved in foreign key relationships

Cause: An attempt to drop a database table failed because it was involved in a foreign key relationship with a version-enabled table.

Action: Consult the WM\_RIC\_INFO view and version-disable the table that is involved in the foreign key relationship before attempting to drop the table.

#### WM\_ERROR\_40 only grantor of a privilege may revoke it

Cause: An attempt was made to revoke a privilege that was not granted by the current user.

Action: Do not attempt to revoke this privilege.

#### WM ERROR 41 unable to set workspace lock mode

Cause: SetWorkspaceLockModeOn failed because the workspace contained modifications from one or more version-enabled tables.

Action: Use SetLockingOn to set the session's lock mode. Use SetWorkspaceLockModeOn only for those workspaces that have not yet modified any version-enabled tables.

#### WM ERROR 42 cannot version enable tables owned by 'string'

Cause: EnableVersioning failed because Workspace Manager cannot version-enable tables owned by the specified user.

Action: Do not invoke EnableVersioning on tables owned by that user.

#### WM\_ERROR\_43 A continually refreshed workspace must be a leaf workspace.

Cause: CreateWorkspace failed because the workspace to be created was to be a child of a continually refreshed workspace. Continually refreshed workspaces carry with them the restriction that they must be leaf workspaces.

Action: Do not create a workspace off of a continually refreshed workspace.

#### WM ERROR 44 insufficient privileges to merge data

Cause: The merge operation failed because the user does not have both ACCESS and MERGE privileges on the workspace on which it was invoked; or, in a multiparent workspace environment, the user does not have both ACCESS and MERGE privileges on the non-root workspaces and ACCESS privilege on the root workspace of the multiparent workspace graph.

Action: Use the function GetPrivs to ensure that the user invoking this operation has the required privileges.

### WM\_ERROR\_45 merge operation requires ACCESS privileges on the parent workspace

Cause: The operation invoked failed because it required ACCESS privileges on the parent workspace of the workspace it was invoked on.

Action: Use the function GetPrivs to ensure that the user invoking this operation has the required privileges on the parent workspace.

### WM\_ERROR\_46 commit/rollback open short transactions before calling CommitResolve

Cause: CommitResolve failed because open database transactions existed.



Action: The user with the open database transaction should issue a standard database commit or rollback.

### WM\_ERROR\_47 commit/rollback open short transactions before calling CompressWorkspace

Cause: CompressWorkspace failed because open database transactions existed.

Action: The user with the open database transaction should issue a standard database commit or rollback.

### WM\_ERROR\_48 commit/rollback open short transactions before calling CompressWorkspaceTree

Cause: CompressWorkspaceTree failed because open database transactions existed.

Action: The user with the open database transaction should issue a standard database commit or rollback.

### WM\_ERROR\_49 commit/rollback open short transactions before calling DeleteSavepoint

Cause: DeleteSavepoint failed because open database transactions existed.

Action: The user with the open database transaction should issue a standard data

### WM\_ERROR\_50 commit/rollback open short transactions before calling GotoWorkspace

Cause: GotoWorkspace failed because open database transactions existed.

Action: The user with the open database transaction should issue a standard database commit or rollback.

### WM\_ERROR\_51 commit/rollback open short transactions before calling RollbackResolve

Cause: RollbackResolve failed because open database transactions existed.

Action: The user with the open database transaction should issue a standard database commit or rollback.

#### WM\_ERROR\_52 CommitResolve can be called only after BeginResolve has been invoked

Cause: CommitResolve failed because BeginResolve was not previously invoked.

Action: To resolve conflicts, first issue a BeginResolve, then issue ResolveConflicts, and finally issue CommitResolve.

### WM\_ERROR\_53 CompressWorkspace operation requires ACCESS and MERGE privileges on the workspace

Cause: The operation invoked failed because it required both ACCESS and MERGE privileges on the workspace on which it was invoked.

Action: Use the function GetPrivs to ensure that the user invoking this operation has the required privileges on the workspace.

### WM\_ERROR\_54 CompressWorkspace operation requires ACCESS privilege on the workspace

Cause: The operation invoked failed because it required ACCESS privileges on the workspace on which it was invoked.



Action: Use the function GetPrivs to ensure that the user invoking this operation has the required privileges on the workspace.

WM\_ERROR\_55 conflicts detected for workspace: 'string' in table: 'string' Cause: An operation failed because there were conflicts detected for the table.

Action: To resolve conflicts, first issue a BeginResolve, then issue ResolveConflicts, and finally issue CommitResolve. Otherwise, refrain from calling this operation.

### WM\_ERROR\_56 conflicts detected for workspace: 'string' in table: 'string'.'string'

Cause: An operation failed because there were conflicts detected for the table.

Action: To resolve conflicts, first issue a BeginResolve, then issue ResolveConflicts, and finally issue CommitResolve. Otherwise, refrain from calling this operation.

### WM\_ERROR\_57 CreateSavepoint operation requires ACCESS privileges on the workspace

Cause: The operation invoked failed because it required ACCESS privileges on the workspace on which it was invoked.

Action: Use the function GetPrivs to ensure that the user invoking this operation has the required privileges on the workspace.

### WM\_ERROR\_58 RemoveWorkspace operation requires ACCESS and REMOVE privileges on the workspace

Cause: The operation invoked failed because it required both ACCESS and REMOVE privileges on the workspace on which it was invoked.

Action: Use the function GetPrivs to ensure that the user invoking this operation has the required privileges on the workspace.

WM\_ERROR\_59 entry already exists in spatial metadata table for 'string'\_WM Cause: EnableVersioning of the spatial table failed because the spatial metadata table already contained an entry for the table.

Action: Contact Oracle Support Services.

### WM\_ERROR\_60 user must call BeginResolve or have "WM\_ADMIN" system privilege to invoke RollbackResolve

Cause: RollbackResolve can be successful only if the user invoking it also invoked BeginResolve, or if the user invoking it had the WM\_ADMIN system privilege.

Action: Ensure that the invoking user has the required privileges before attempting to invoke RollbackResolve. Otherwise, have the user that issued the BeginResolve operation invoke RollbackResolve.

### WM\_ERROR\_61 versioned objects have to be version disabled before being dropped

Cause: An attempt to drop a database table or view failed because it was associated with a version-enabled table.

Action: version-disable the table first. In the case of a view, version-disable the table associated with the view.



#### WM\_ERROR\_62 versioned table: 'string' does not exist

Cause: The operation failed because the table passed in as input did not exist or was not version-enabled.

Action: Pass in an existing, version-enabled table as input.

### WM\_ERROR\_63 need to be on the latest version to create a continually refreshed workspace.

Cause: CreateWorkspace failed because the session was in a non-LATEST version of the workspace.

Action: Ensure that the current session is on the LATEST version in the workspace by using the GotoWorkspace or GotoSavepoint procedures.

#### WM\_ERROR\_64 need to be on the latest version to create a savepoint

Cause: CreateSavepoint failed because the session was in a non-LATEST version of the workspace.

Action: Ensure that the current session is on the LATEST version in the workspace by using the GotoWorkspace or GotoSavepoint procedures.

#### WM\_ERROR\_65 grantor and grantee may not be the same user

Cause: An attempt was made to grant or revoke a privilege from or to the same user.

Action: Do not attempt to grant or revoke privileges from or to the same user. Privileges can only be granted or revoked between different users.

#### WM ERROR 66 unable to version enable this table with history option

Cause: An attempt was made to version-enable a table with <code>VIEW\_WO\_OVERWRITE</code> or <code>VIEW\_W\_OVERWRITE</code> option and the cumulative length of the names of the primary key columns was greater than 600.

Action: Rename the primary key columns.

#### WM\_ERROR\_67 grantee must be an existing user, an existing role or PUBLIC

Cause: A grant operation was attempted with an invalid grantee parameter.

Action: The grantee may only be an existing user, role, or PUBLIC. Verify correct spelling of the grantee parameter.

#### WM\_ERROR\_68 input parameter grant\_option must be "YES" or "NO"

Cause: An attempt was made to invoke the GrantWorkspacePriv or GrantSystemPriv procedure with an invalid input parameter.

Action: Ensure that the valid parameters are passed to the GrantWorkspacePriv or GrantSystemPriv procedure. The grant option parameter may only be YES or NO.

#### WM\_ERROR\_69 invalid in\_date time for GotoDate

Cause: GotoDate was invoked with an  $in\_date$  time less than the create time of the current workspace.

Action: The  $in\_date$  parameter for GotoDate must be greater than or equal to the create time for the current workspace.



#### WM\_ERROR\_70 insufficient privileges on 'string' to lock rows

Cause: An attempt was made to invoke the LockRows procedure on a versioned table without the required privileges on the table.

Action: Ensure that the invoking user has the required privileges before invoking the operation. The lockRows procedure requires the invoking user to have SELECT, INSERT, UPDATE and DELETE privileges on the versioned table.

#### WM\_ERROR\_71 insufficient privileges on 'string' to unlock rows

Cause: An attempt was made to invoke the UnlockRows procedure on a versioned table without the required privileges on the table.

Action: Ensure that the invoking user has the required privileges before invoking the operation. The UnlockRows procedure requires the invoking user to have SELECT, INSERT, UPDATE and DELETE privileges on the versioned table.

#### WM\_ERROR\_72 insufficient privileges on 'string'.'string'

Cause: An attempt was made to invoke the ResolveConflicts procedure on a versioned table without the required privileges on the table.

Action: Ensure that the invoking user has the required privileges before invoking the operation. The ResolveConflicts procedure requires the invoking user to have SELECT, INSERT, UPDATE and DELETE privileges on the versioned table being conflict resolved.

WM\_ERROR\_73 insufficient privileges to ACCESS the workspace: 'string' Cause: An attempt was made to invoke an operation that required the specified privileges on the input workspace.

Action: Ensure that the invoking user has the required privileges before invoking the operation. Privileges can be granted using the GrantWorkspacePriv or the GrantSystemPriv procedures. Use the function GetPrivs to see which privileges you have on a workspace.

### WM\_ERROR\_74 insufficient privileges to ACCESS the parent workspace: 'string'

Cause: An attempt was made to invoke an operation that required the specified privileges on the parent workspace of the input workspace.

Action: Ensure that the invoking user has the required privileges before invoking the operation. Privileges can be granted using the grantWorkspacePriv or the grantSystemPriv procedures. Use the function GetPrivs to see which privileges you have on a workspace.

WM\_ERROR\_75 insufficient privileges to create a child workspace of: 'string' Cause: An attempt was made to invoke the CreateWorkspace procedure from a workspace without the required privileges on the workspace.

Action: Ensure that the invoking user has the required privileges before invoking the operation. The invoking user must have CREATE privileges on a workspace to be allowed to create a workspace off of it. Privileges can be granted using the grantWorkspacePriv or the grantSystemPriv procedures. Use the function GetPrivs to see which privileges you have on a workspace.



#### WM\_ERROR\_76 insufficient privileges to grant 'string'

Cause: An attempt was made to invoke the GrantWorkspacePriv or GrantSystemPriv procedure without the required privileges to do so.

Action: Ensure that the invoking user has the required privileges to grant the privilege. A user needs to have been granted a privilege with the GRANT option to be able to grant it to others.

#### WM\_ERROR\_77 insufficient privileges on the versioned table 'string'

Cause: An attempt was made to invoke a Workspace Manager procedure without the required privileges on the versioned table.

Action: Ensure that the invoking user has the required privileges before invoking the operation. All Workspace Manager workspace wide operations require the invoking user to have <code>SELECT</code>, <code>INSERT</code>, <code>UPDATE</code> and <code>DELETE</code> privileges on all versioned tables that were modified in the input workspace.

WM\_ERROR\_78 insufficient privileges on the versioned table: 'string'.'string' Cause: An attempt was made to invoke a Workspace Manager procedure without the required privileges on the versioned table.

Action: Ensure that the invoking user has the required privileges before invoking the operation. All Workspace Manager workspace wide operations require the invoking user to have <code>SELECT</code>, <code>INSERT</code>, <code>UPDATE</code> and <code>DELETE</code> privileges on all versioned tables that were modified in the input workspace.

#### WM\_ERROR\_79 WM internal error ['string']

Cause: A Workspace Manager operation resulted in an internal error.

Action: Contact Oracle Support Services to resolve the issue.

#### WM ERROR 80 invalid "hist" parameter for EnableVersioning

Cause: An invalid value was specified for the hist parameter of procedure EnableVersioning.

Action: Valid values for the hist parameter are NONE, VIEW\_W\_OVERWRITE, and VIEW WO OVERWRITE.

#### WM ERROR 81 invalid column name specified in the where-clause

Cause: An attempt was made to invoke a Workspace Manager procedure with an invalid where clause parameter as input.

Action: Ensure that the input where\_clause parameter contains only valid column names and has proper syntax.

#### WM\_ERROR\_82 invalid privilege type: 'string' was specified as input

Cause: An attempt was made to invoke a Grant or Revoke Privilege procedure with an invalid priv\_type parameter.

Action: Ensure that the valid parameters are passed to the Grant or Revoke Privilege operation. The valid privilege types are: ACCESS\_WORKSPACE, MERGE\_WORKSPACE, ROLLBACK WORKSPACE, REVOKE WORKSPACE, and CREATE WORKSPACE.

#### WM\_ERROR\_83 invalid user specified for the freezewriter parameter

Cause: The FreezeWorkspace procedure was called with an invalid freezewriter parameter.



Action: Ensure that the freezewriter parameter passed in as input to the FreezeWorkspace procedure is an existing database user.

#### WM\_ERROR\_84 invalid value for lock\_mode - "E" or "S" expected

Cause: An invalid value was specified for the <code>lock\_mode</code> parameter of procedure <code>lockRows</code>.

Action: Specify a valid value for lock\_mode. The valid values for lock\_mode are E and S (default is E).

### WM\_ERROR\_85 invalid value for the lock\_mode argument - "E", "S" or "ES" expected

Cause: An invalid value has been specified for the  $lock_mode$  parameter (fifth parameter) of procedure UnlockRows.

Action: Specify a valid value for lock\_mode. The valid values for  $lock_mode$  are E, S, and ES (default is ES).

### WM\_ERROR\_86 invalid value for the all\_or\_user argument - "ALL" or "USER" expected

Cause: An invalid value has been specified for the all\_or\_user parameter (fourth parameter) of procedure UnlockRows.

Action: Specify a valid value for all\_or\_user. The valid values for all\_or\_user are ALL and USER (default is USER).

### WM\_ERROR\_87 IsWorkspaceOccupied cannot be used for the 'string' workspace

Cause: A user attempted to invoke IsWorkspaceOccupied on the default workspace.

Action: Workspace Manager allows IsWorkspaceOccupied to be invoked only on workspaces that are not the default workspace. The default workspace, as defined by the DEFAULT\_WORKSPACE system parameter, is not monitored by Workspace Manager for users in the workspace. Do not invoke this method on the specified workspace.

### WM\_ERROR\_88 IsWorkspaceOccupied requires ACCESS privilege on the workspace

Cause: IsWorkspaceOccupied was invoked for a workspace on which the user did not have ACCESS privilege.

Action: IsWorkspaceOccupied can only be invoked for a workspace on which the user has ACCESS privilege.

### WM\_ERROR\_89 "LIVE" workspace can be frozen only in (READ\_ONLY, 1WRITER, 1WRITER\_SESSION, WM\_ONLY) modes

Cause: An attempt was made to Freeze the LIVE workspace in NO\_ACCESS mode. Workspace Manager does not support this mode for the LIVE workspace.

Action: Use one of (READ\_ONLY, 1WRITER, 1WRITER\_SESSION, WM\_ONLY) modes to freeze the LIVE workspace.

### WM\_ERROR\_90 lock operation requires ACCESS privilege on the parent workspace

Cause: LockRows was invoked for a workspace whose parent workspace was not accessible to the user.



Action: The user requires ACCESS privilege on the parent workspace of the workspace for which lockRows in invoked.

WM\_ERROR\_91 lock operation requires ACCESS privilege on the workspace Cause: LockRows was invoked for a workspace on which the user did not have ACCESS privilege.

Action: The user requires ACCESS privilege on the workspace for which LockRows in invoked.

WM\_ERROR\_92 cannot 'string' because locking is on and row is already versioned Cause: An attempt to place a shared or exclusive lock on a row in a versioned table failed because the row was already versioned in some other workspace.

Action: To update, delete, or insert a row that was already versioned in some other workspace, the current session must turn locking off. Consult the table's \_LOCK view to see which rows in this table are locked.

### WM\_ERROR\_93 The multi-workspace view requires ACCESS privilege on the workspace : 'string'

Cause: SetMultiWorkspaces was invoked with the name of a workspace on which the user did not have ACCESS privilege.

Action: Names of only those workspaces for which the user has ACCESS privilege can be passed to SetMultiWorkspaces.

#### WM ERROR 94 non-existent versioned table: 'string'.'string'

Cause: This operation was invoked on a non-version-enabled table.

Action: This operation can only be invoked on a version-enabled table. Verify that the table is version-enabled. The *xxx*\_VERSIONED\_TABLES views show all the versioned tables in the database.

#### WM ERROR 95 null savepoint name passed in as input

Cause: An attempt was made to invoke a Workspace Manager procedure with a null savepoint name parameter.

Action: Pass in a non-null savepoint parameter for this procedure to succeed

#### WM\_ERROR\_96 null workspace name passed in as input

Cause: A null value was passed in as input to a Workspace Manager operation

Action: Pass in a non-null workspace parameter for this operation to succeed

#### WM\_ERROR\_97 null table name parameter passed in

Cause: MergeTable was invoked with a null table name.

Action: Specify the name of the version-enabled table to be merged.

### WM\_ERROR\_98 Number of workspaces in the multi-workspace view cannot be greater than 8.

Cause: SetMultiWorkspaces was invoked with more than 8 workspace names.

Action: Invoke SetMultiWorkspaces with 8 or fewer workspace names.



#### WM ERROR 99 WM failed to install - system triggers not properly created

Cause: One of the Workspace Manager generated database triggers was not created properly.

Action: Contact Oracle Support Services to resolve the issue.

### WM\_ERROR\_100 'string' is both parent and child tables of referential integrity constraints

Cause: An attempt was made to version-enable a table that was both parent and child tables of referential integrity constraints.

Action: Version-enable both tables (specifying a comma-delimited list of table names) in the same call to the **EnableVersioning** procedure.

#### WM ERROR 101 child table must be version enabled

Cause: An attempt was made to version-enable the parent table of a referential integrity constraint whose child table was not version-enabled.

Action: Before version-enabling a table, all tables that are child tables of referential integrity constraints (excluding self referential integrity constraints) that have this table as the parent table must be version-enabled.

#### WM ERROR 102 cannot version enable this table

Cause: An attempt was made to version-enable a table that was the child table of a non-self referential integrity constraint with the CASCADE option and that had a self referential integrity constraint defined on it.

Action: If application semantics permit, change the CASCADE option to the RESTRICT option.

#### WM\_ERROR\_103 cannot version disable this table with force option

Cause: The FORCE option was specified while version-disabling a table that was the parent table of a referential integrity constraint.

Action: The FORCE option cannot be specified while version-disabling a table that is the parent table of a referential integrity constraint. Commit or roll back all changes done on this table in non-LIVE workspaces and then version-disable the table without the FORCE option.

#### WM ERROR 104 cannot version disable this table

Cause: An attempt has been made to version-disable the child table of a referential integrity constraint whose parent table was still version-enabled.

Action: Version-disable the parent table before version-disabling this table.

### WM\_ERROR\_105 owner of constraint ('string'.'string') must have select privilege on the parent

Cause: An attempt was made to version-enable a table that was the child table of a referential integrity constraint with another table, and the owner of the table to be version-enabled did not have SELECT privilege on the parent table.

Action: Workspace Manager requires that before version-enabling the child table of a integrity constraint, the child table owner must have SELECT privilege on the parent table. Grant the required privilege before version-enabling.



### WM\_ERROR\_106 select and delete privileges needed on the child of constraint ('string'.'

Cause: An attempt was made to version-enable a table that was the parent table of a referential integrity constraint with another table and the owner of the table to be version-enabled did not have the specified privilege on the child table.

Action: Workspace Manager requires that before version-enabling the parent table of a referential integrity constraint, the parent table owner must have the specified privilege on the child table. Grant the privilege on the child table to the owner of the table being version-enabled.

WM\_ERROR\_107 select privilege needed on the child of constraint ('string'.'string') Cause: An attempt was made to version-enable a table that was the parent table of a referential integrity constraint with another table and the owner of the table to be version-enabled did not have the specified privilege on the child table.

Action: Workspace Manager requires that before version-enabling the parent table of a referential integrity constraint, the parent table owner must have the specified privilege on the child table. Grant the privilege on the child table to the owner of the table being version-enabled.

#### WM\_ERROR\_108 triggering event 'string' not allowed

Cause: A triggering event of the form "insert OR update OR delete" was specified.

Action: Drop the trigger and re-create separate triggers (with identical bodies) for insert, update, and delete.

WM\_ERROR\_109 a table with unique constraints cannot be version enabled Cause: An attempt was made to version-enable a table that had unique constraints defined on it.

Action: Drop the unique constraint on this table before version-enabling it. If the table needs to have a index for performance reasons, create a non-unique index on the relevant set of columns. Oracle will use the created index to optimize queries on the version-enabled table whenever appropriate.

#### WM\_ERROR\_112 insufficient privileges to refresh data

Cause: The refresh operation failed because the user does not have both ACCESS and MERGE privileges on the child workspace on which it was invoked; or, in a multiparent workspace environment, the user does not have both ACCESS and MERGE privileges on the non-root workspaces and ACCESS privilege on the root workspace of the multiparent workspace graph.

Action: Use the GetPrivs function to ensure that the user invoking this operation has the required privileges.

### WM\_ERROR\_113 refresh operation requires ACCESS privileges on the parent workspace

Cause: An attempt was made to invoke RefreshTable or RefreshWorkspace and the user did not have ACCESS privilege on the parent workspace.

Action: Ensure that the invoking user has ACCESS privilege on the parent workspace before invoking RefreshTable or RefreshWorkspace. Privileges can be granted using the GrantWorkspacePriv or the GrantSystemPriv procedures. Use the GetPrivs function to see which privileges the current user has on a workspace.



### WM\_ERROR\_114 Continually refreshed workspaces can be created only off of the "LIVE" workspace

Cause: An attempt was made to create a continually refreshed workspace off a non-LIVE workspace.

Action: Workspace Manager only supports creation of continually refreshed workspaces off the LIVE workspace. The user needs to be in the LIVE workspace before invoking CreateWorkspace for creating a continually refreshed workspace.

### WM\_ERROR\_115 ResolveConflicts can be called only after BeginResolve is invoked

Cause: The ResolveConflicts procedure was invoked without calling the BeginResolve procedure first.

Action: Ensure that BeginResolve is invoked by the current user on a workspace before invoking ResolveConflicts for a version-enabled table in that workspace. (See the Resolving Conflicts section of the User Guide for details on the process of resolving conflicts for version-enabled tables.)

### WM\_ERROR\_116 rollback operation requires ACCESS and ROLLBACK privileges on the workspace

Cause: An attempt was made to invoke RollbackTable or RollbackWorkspace and the user did not have ACCESS or ROLLBACK privilege on the workspace.

Action: Ensure that the invoking user has ACCESS and ROLLBACK privileges on the workspace before invoking RollbackTable or RollbackWorkspace. Privileges can be granted using the GrantWorkspacePriv or the GrantSystemPriv procedures. Use the function GetPrivs to see which privileges the current user has on a workspace.

### WM\_ERROR\_117 RollbackResolve can be called only after BeginResolve has been invoked

Cause: RollbackResolve procedure was invoked without calling the BeginResolve procedure first.

Action: Ensure that BeginResolve is invoked before you invoke RollbackResolve. (See the Resolving Conflicts section of the User Guide for details on the process of resolving conflicts for version-enabled tables.)

WM\_ERROR\_118 savepoint names may not be longer than 30 characters
Cause: An attempt was made to create a savepoint whose name had more than 30 characters.

Action: Choose a shorter savepoint name.

#### WM\_ERROR\_119 savepoint names may not begin with \"ICP-\"

Cause: An attempt was made to create a savepoint whose name began with the string "ICP-".

Action: Choose a savepoint name that does not begin with the string "ICP-". Workspace Manager reserves names starting with "ICP-" for naming implicit savepoints.

WM\_ERROR\_120 savepoint: 'string' already exists in workspace: 'string' Cause: An attempt was made to create a savepoint with the same name as an existing savepoint. Workspace Manager savepoint names must be unique within a workspace.



Action: Choose another savepoint name.

#### WM\_ERROR\_121 savepoint: 'string' does not exist in workspace: 'string'

Cause: An attempt was made to invoke a Workspace Manager operation on a savepoint that did not exist in the specified workspace.

Action: Verify that the savepoint name is spelled correctly and that it exists in the specified workspace. Workspace names and savepoint names are case-sensitive.

#### WM ERROR 122 workspace 'string' does not exist

Cause: An attempt was made to invoke a Workspace Manager operation on a workspace that did not exist.

Action: Pass in an existing workspace name as input. Workspace names and savepoint names are case-sensitive.

#### WM\_ERROR\_123 workspace 'string' is currently frozen in 'string' mode

Cause: The user invoked a Workspace Manager operation that cannot proceed because the specified workspace has been frozen in the specified mode.

Action: Wait for the database session that holds the lock to release the lock. See the Workspace Manager documentation for a description of the Workspace Manager operations allowed for different workspace freeze modes. Consult the *xxx\_WM\_WORKSPACES* view to see which workspaces are currently frozen.

#### WM\_ERROR\_124 workspace name may not be "BASE"

Cause: A user attempted to create a workspace with the name BASE.

Action: Workspace Manager considers "BASE" to be a reserved keyword. Therefore, Workspace Manager does not allow the workspace to be named BASE. Choose another workspace name.

#### WM ERROR 125 workspace name may not be "LIVE"

Cause: A user attempted to create a workspace with the name LIVE.

Action: Workspace Manager considers "LIVE" to be a reserved keyword. Therefore, Workspace Manager does not allow new workspaces to be named  ${\tt LIVE}$ . Choose another workspace name.

#### WM\_ERROR\_126 workspace name may not exceed 30 characters

Cause: A user attempted to create a workspace with the workspace name length greater than 30 characters.

Action: Workspace Manager limits workspace names to 30 characters. Choose a shorter workspace name.

### WM\_ERROR\_127 workspace: 'string' is already being conflict resolved by user: 'string'

Cause: A user attempted to invoke BeginResolve on a workspace that was already being conflict resolved by some other user.

Action: Workspace Manager allows only one user to resolve conflicts for a workspace at the same time. Wait until the user is finished resolving conflicts in the workspace and verify that the conflicts you are attempting to resolve still exist. Use the xxx\_WORKSPACES views to check on the current resolve status of the workspace.



## WM\_ERROR\_128 workspace: 'string' is temporarily frozen in an internal mode for a 'string' operation

Cause: A user attempted to invoke a Workspace Manager operation on a workspace that was frozen internally for another Workspace Manager operation.

Action: Workspace Manager acquires internal freezes on workspaces for the duration of various Workspace Manager operations. Wait until Workspace Manager releases the internal freeze on the workspace. See the User Guide for details on the freezes that Workspace Manager acquires for various workspace-wide operations. Use the xxx WORKSPACES views to check on the current freeze status of the workspace.

#### WM ERROR 129 table 'string' does not exist

Cause: An attempt was made to invoke a Workspace Manager operation on a table that did not exist.

Action: Verify that the table exists.

# WM\_ERROR\_130 table 'string' has been modified in an open transaction Cause: An attempt was made to execute a Workspace Manager operation that required that there be no open database transactions on the table.

Action: Ensure that all open database transactions on the specified table have completed before invoking the Workspace Manager operation.

#### WM\_ERROR\_131 table 'string' is already version enabled

Cause: The specified table is already version-enabled.

Action: To version-disable it, execute the DisableVersioning procedure. The xxx VERSIONED TABLES views show all the versioned tables in the database.

#### WM\_ERROR\_132 table 'string' is not version enabled

Cause: This operation can only be invoked on a version-enabled table.

Action: Verify that the specified table is version-enabled. The *xxx* VERSIONED TABLES views show all the versioned tables in the database.

#### WM ERROR 133 table 'string' needs to have a primary key

Cause: An attempt was made to version-enable a table that did not have a primary key defined on it. Workspace Manager requires that a primary key exist on a version-enabled table.

Action: Add a primary key constraint on this table before version-enabling it.

#### WM ERROR 134 table 'string' is already being version disabled

Cause: An attempt was made to version-disable a table which another transaction was in the process of version-disabling.

Action: Wait until the other transaction finishes version-disabling the specified table. The xxx\_VERSIONED\_TABLES views show all the versioned tables in the database.

### WM\_ERROR\_135 table 'string' is being version enabled

Cause: An attempt was made to version-enable a table which another transaction was in the process of version-enabling.

Action: Wait until the other transaction finishes version-enabling the specified table. The xxx\_VERSIONED\_TABLES views show all the versioned tables in the database.



#### WM ERROR 136 table names are limited to 25 characters

Cause: An attempt was made to version-enable a table whose name was longer than 25 characters, or to perform another action (such as an export from a staging table) where the table name was longer than 25 characters.

Action: Rename the table to a shorter table name.

#### WM\_ERROR\_138 table: 'string' is in use in other sessions

Cause: An attempt to version-disable a table has failed due to the existence of database transaction locks on the table.

Action: To successfully version-disable this table, verify that there are no database transaction locks on the table.

#### WM\_ERROR\_140 invalid value for FreezeMode parameter

Cause: An attempt was made to invoke the FreezeWorkspace procedure with an invalid freezemode parameter.

Action: The freezemode parameter for the FreezeWorkspace procedure must be one of (NO\_ACCESS, READ\_ONLY, 1WRITER, 1WRITER\_SESSION, WM\_ONLY). Ensure that FreezeWorkspace is invoked with the correct parameters.

### WM\_ERROR\_141 the parameter freezewriter can be non-null only for the 1WRITER mode

Cause: An attempt was made to invoke the FreezeWorkspace procedure with an invalid freezewriter parameter.

Action: The freezewriter parameter for the FreezeWorkspace procedure can be non-null only when the freezemode parameter is <code>lwriter</code>. Ensure that FreezeWorkspace is invoked with the correct parameters.

# WM\_ERROR\_142 the keep parameter must be one of ("PARENT","CHILD","BASE") Cause: The ResolveConflicts procedure was called with an invalid keep parameter.

Action: Ensure that the keep parameter to the ResolveConflicts procedure is one of (CHILD,PARENT,BASE). This parameter is not case-sensitive. See the Resolving Conflicts section of the Workspace Manager documentation for details on the process of conflict resolution.

# WM\_ERROR\_143 the "LIVE" workspace can only be rolled back to a savepoint Cause: An attempt was made to rollback the entire LIVE workspace. Workspace Manager only supports the RollbackToSP operation for the LIVE workspace.

Action: Use RollbackToSP to achieve the desired result.

### WM\_ERROR\_144 the "LIVE" workspace cannot be merged

Cause: A user attempted to invoke MergeWorkspace on the LIVE workspace.

Action: Workspace Manager disallows commit of the LIVE workspace. Do not invoke MergeWorkspace on the LIVE workspace.

#### WM\_ERROR\_145 the "LIVE" workspace cannot be removed

Cause: A user attempted to invoke RemoveWorkspace on the LIVE workspace.



Action: To rollback changes in the  ${\tt LIVE}$  workspace, use the RollbackToSP operation. To remove descendants to the  ${\tt LIVE}$  workspace, use the RemoveWorkspace operation on the child workspaces.

#### WM\_ERROR\_147 the "LIVE" workspace cannot be refreshed

Cause: A user attempted to invoke RefreshWorkspace on the LIVE workspace.

Action: Workspace Manager disallows the Refresh operation on the LIVE workspace. Do not invoke RefreshWorkspace on the LIVE workspace.

# WM\_ERROR\_148 the lock mode is currently not set for this session Cause: The user invoked a SetLockingOFF operation without having called SetLockingON earlier in the current session.

Action: A user can only execute SetLockingOff if the user had called SetLockingOn in the session. To see what the current lock mode is, use the GetLockMode function.

# WM\_ERROR\_149 the lock mode must be one of ("C","D","E","S","VE","WE") Cause: The user invoked a SetLockingON operation with an invalid lockmode parameter.

Action: Use a lock mode that Workspace Manager currently supports:  $\mathbb{C}(\text{carry-forward})$ ,  $\mathbb{D}$  (disregard),  $\mathbb{E}$  (exclusive),  $\mathbb{S}$  (Shared),  $\mathbb{V}\mathbb{E}$  (version exclusive), or  $\mathbb{W}\mathbb{E}$  (workspace exclusive). For a discussion of the differences and similarities among these modes, see the Workspace Manager documentation.

### WM\_ERROR\_150 the lock mode is already set for workspace: 'string'

Cause: An attempt was made to invoke the SetWorkspaceLockModeON operation for a workspace whose lock mode has already been set.

Action: To change the lock mode for a workspace, use the SetWorkspaceLockModeOFF procedure to first unset the lock mode.

### WM\_ERROR\_151 the parent workspace 'string' is currently frozen in 'string' mode

Cause: An attempt was made to invoke a Workspace Manager operation that required the specified parent workspace to be unfrozen.

Action: Wait for the workspace to be unfrozen before invoking the Workspace Manager operation. The workspace can be unfrozen by the owner of the workspace, by a user with the WM\_ADMIN\_ROLE, or by a user with the WM\_ADMIN system privilege using the UnfreezeWorkspace procedure.

#### WM ERROR 152 the workspace 'string' is not a leaf workspace

Cause: A workspace wide operation was invoked on an intermediate workspace. Workspace Manager supports this operation only on leaf workspaces. A leaf workspace is one that does not have any descendants.

Action: Invoke the operation only on leaf workspaces.

WM\_ERROR\_153 the workspace: 'string' has savepoints in the branch specified Cause: A CompressWorkspace or CompressWorkspaceTree operation resulted in this internal error.

Action: Contact Oracle Support Services to resolve the issue.



### WM\_ERROR\_154 the workspaceLockMode for 'string' has been set to 'string' without override

Cause: An attempt was made to invoke the SetLockingON or the SetLockingOFF procedure while the current session was in a workspace whose lock mode was set without override.

Action: The lock mode can be changed by the current session only if the session is in a workspace whose lock mode has not been set or if the session is in a workspace whose lock mode has been set with the override option. Privileged users can change the lock mode for a workspace using the SetWorkspaceLockModeON and the SetWorkspaceLockModeOFF procedures.

#### WM\_ERROR\_155 the where-clause can involve only primary key columns

Cause: An attempt was made to invoke a Workspace Manager operation with an invalid where clause parameter as input.

Action: Ensure that the input where\_clause parameter contains only valid column names and has proper syntax. The where\_clause parameter for this Workspace Manager operation can contain only columns that are part of the primary key.

#### WM ERROR 156 there are active sessions using the workspace: 'string'

Cause: An attempt was made to invoke a Workspace Manager operation that required that there be no sessions in the specified workspace (or, in a multiparent workspace environment, in any non-root workspaces in the multiparent workspace graph).

Action: To successfully invoke the Workspace Manager operation on the specified workspace, ensure that there are no sessions in the workspace or workspaces involved. Privileged users can view all the sessions in a workspace using the DBA\_WORKSPACE\_SESSIONS view.

WM\_ERROR\_157 there are sessions on non-latest versions in the workspace: 'string' Cause: An attempt was made to invoke CompressWorkspace with some sessions in the workspace being on non-LATEST savepoints in the workspace. CompressWorkspace requires that all sessions in the specified workspace be on the LATEST version of the workspace.

Action: All sessions in the specified workspace must either go to another workspace using GotoWorkspace or must go to the LATEST savepoint using GotoSavepoint. Privileged users can view all the sessions in a workspace using the DBA WORKSPACE USERS view.

WM\_ERROR\_158 this procedure cannot be invoked on the "LIVE" workspace Cause: An attempt was made to invoke a Workspace Manager procedure on the LIVE workspace.

Action: Invoke this Workspace Manager procedure only on non-LIVE workspaces.

#### WM ERROR 159 unable to exclusively lock table: 'string'.'string'

Cause: An attempt to version-disable a table failed due to the existence of database transaction locks on the table.

Action: To successfully version-disable this table, verify that there are no database transaction locks on the table.

### WM\_ERROR\_160 unable to grant/revoke appropriate privileges

Cause: An attempt to version-disable a table failed due to an internal error in granting or revoking appropriate privileges on the table being version-enabled.



Action: Contact Oracle Support Services to resolve the issue.

### WM\_ERROR\_161 unable to lock 'string': 'string' in 'string' mode

Cause: An attempt was made to invoke a Workspace Manager operation that failed because Workspace Manager was unable to acquire an exclusive lock on the specified resource.

Action: The specified resource may have been locked by some other database session performing a Workspace Manager operation. Wait for the lock on the resource to be released before proceeding with the Workspace Manager operation.

### WM\_ERROR\_162 unlock operation requires ACCESS privilege on the workspace

Cause: The user attempted to invoke the UnlockRows operation on a workspace without ACCESS privileges on the workspace.

Action: The UnlockRows operation requires ACCESS privileges on the workspace. Invoke the UnlockRows operation only on workspaces that you have ACCESS privileges for.

### WM\_ERROR\_163 use Commit/Rollback Resolve to unfreeze workspaces being conflict resolved

Cause: A user attempted to invoke UnfreezeWorkspace on a workspace undergoing conflict resolution. This workspace was frozen due to a user having issued a BeginResolve operation on it.

Action: To unfreeze the workspace, call the CommitResolve or a RollbackResolve procedure. Only a user with the WM\_ADMIN\_ROLE role or the WM\_ADMIN system privilege, or the user who initiated the BeginResolve operation on the workspace, can issue a CommitResolve or RollbackResolve call for that workspace.

### WM\_ERROR\_164 use the RemoveWorkspaceTree procedure to drop non-leaf workspaces

Cause: A user attempted to invoke RemoveWorkspace on an intermediate workspace. To prevent the occurrence of orphaned workspaces, RemoveWorkspace can only be invoked on leaf workspaces.

Action: Execute the RemoveWorkspaceTree procedure to remove the workspace and all its descendants.

### WM\_ERROR\_165 use the force parameter to freeze a currently frozen workspace

Cause: An attempt was made to invoke the FreezeWorkspace procedure for a workspace that was already frozen.

Action: To freeze workspaces that are already frozen, use the FreezeWorkspace procedure with the force parameter.

# WM\_ERROR\_166 only a BeginResolve invoker or a user with the "WM\_ADMIN" system privilege can call CommitResolve

Cause: A user attempted to invoke CommitResolve without having initiated the BeginResolve operation earlier and without having the  $\mathtt{WM\_ADMIN}$  system privilege.

Action: CommitResolve can be invoked only by the user who initiated the BeginResolve operation or by a user who has the WM ADMIN system privilege.



### WM\_ERROR\_167 null lockMode parameter passed in

Cause: A user called a procedure that requires that the lockMode parameter have a non-null value.

Action: The user must pass in a non-null lockmode parameter for this operation to succeed.

#### WM ERROR 168 Cannot disable workspace lockmode

Cause: An attempt was made to disable the workspace lock mode, but this is not supported.

Action: Do not attempt to turn off locking for this workspace.

### WM\_ERROR\_169 "WM\_ADMIN" system privilege or ownership is required to UnFreeze a workspace

Cause: UnfreezeWorkspace failed because only a user with the WM\_ADMIN\_ROLE role or WM ADMIN system privilege or the owner of the workspace can unfreeze a frozen workspace.

Action: Ensure that the invoking user has the required privileges before attempting to unfreeze the workspace. Otherwise, have the owner of the workspace unfreeze it.

### WM\_ERROR\_170 The row to be locked has already been versioned

Cause: LockRows failed because the row specified to be locked was already versioned.

Action: Do not attempt to lock rows that have already been versioned. Use the <code>where\_clause</code> parameter of LockRows to specify those rows that have not already been versioned.

#### WM ERROR 171 WM error: 'string'

Cause: A Workspace Manager error occurred.

Action: See the Workspace Manager documentation.

# WM\_ERROR\_172 all version enabled tables have to be disabled before uninstalling Cause: An attempt was made to uninstall Workspace Manager with existing version-enabled tables.

Action: Version-disable all version-enabled tables before attempting to uninstall Workspace Manager. Version-enabled tables can be disabled using the DisableVersioning procedure.

WM\_ERROR\_173 cannot create workspaces that are more than 30 levels deep Cause: An attempt was made to create a workspace that is more than 30 levels in depth from the LIVE workspace.

Action: Do not create workspaces that are more than 30 levels in depth from the  ${\tt LIVE}$  workspace.

WM\_ERROR\_174 table: 'string' contains columns with unsupported data types Cause: An attempt was made to version-enable a table with one or more columns with an unsupported data type.

Action: Ensure that all the columns in the table being version-enabled are of supported data types. The currently unsupported data types for version-enabled tables are: LONG and LONG RAW.

WM\_ERROR\_175 cannot delete implicit savepoints with dependent child workspaces Cause: An attempt was made to invoke the DeleteSavepoint procedure on an implicit savepoint with dependent child workspaces.



Action: Ensure that the savepoint being deleted is not implicit or it does not have any child workspaces created off of it. The *xxx*\_WORKSPACES views show the parent savepoints for all the workspaces in the system. Ensure that the savepoint being deleted is not a parent savepoint for some workspace.

### WM\_ERROR\_176 A user-defined trigger defined on 'string'.'string' has compilation errors.

Cause: An attempt was made to version-enable a table that has a user-defined trigger with compilation errors defined on it.

Action: Ensure that all user-defined triggers on the table to be version-enabled have no compilation errors.

### WM\_ERROR\_177 sum of length of all column names of 'string'.'string' exceeds 8250 characters

Cause: An attempt was made to version-enable a table where the sum of the column name lengths exceeded 8250 characters.

Action: Rename some of the table's columns to reduce the sum of the column name lengths.

### WM\_ERROR\_178 user-defined trigger body defined on 'string'.'string' exceeds 28000 characters

Cause: An attempt was made to version-enable a table that has a user-defined trigger with a trigger body length of more than 28,000 characters defined on it.

Action: Ensure that all user-defined triggers on the table to be version-enabled have trigger body lengths that are less than 28,000 characters.

# WM\_ERROR\_179 combination of column name sizes and user-defined trigger lengths too large

Cause: An attempt was made to version-enable a table where the length of all of the column names combined with the length of the largest trigger body defined on the table was too large.

Action: Reduce the length of the largest trigger body defined on this table, rename some of the table's columns to reduce the sum of the column name lengths, or do both.

# WM\_ERROR\_180 table 'string'.'string' has too many primary key columns Cause: An attempt was made to version-enable a table that has more than 31 primary key columns.

Action: Decrease the number of primary key columns on the table to 31, at most.

### WM\_ERROR\_181 attempt to modify a WM generated trigger

Cause: An attempt to drop or re-create a database trigger failed because that trigger was created by Workspace Manager.

Action: Do not drop or re-create this trigger.

#### WM\_ERROR\_182 attempt to modify a WM generated view

Cause: An attempt to re-create a database view failed because it was associated with a version-enabled table.

Action: Do not re-create this view. The view will automatically be dropped when the table associated with it is version-disabled.



#### WM ERROR 183 reserved column name found

Cause: An attempt to version-enable the table failed because it had a column whose name started with WM\$ or WM\_.

Action: Rename the column to a different name.

### WM ERROR 184 reserved index name found

Cause: An attempt to version-enable the table failed because it had an index on it with the index name being the name of the table (to version-enabled) with the prefix PKI\$ or TI\$.

Action: Re-create the index using a different name.

### WM\_ERROR\_185 operation disallowed on workspace 'string' involved in a conflict resolution session

Cause: An attempt was made to execute an operation on a Workspace undergoing conflict resolution. A Workspace is under conflict resolution if BeginResolve method has been called on the workspace but CommitResolve or RollbackResolve has not been called yet.

Action: Wait for conflict resolution to either commit or rollback before trying the operation on the workspace.

## WM\_ERROR\_186 the parameter freezewriter must be null when session\_duration is true',

Cause: An attempt was made to invoke the FreezeWorkspace procedure with an invalid freezewriter parameter.

Action: The freezewriter parameter of the FreezeWorkspace procedure must be null whenever the session\_duration parameter is TRUE. The freezewriter is implicitly assumed to be the currently connected session. Ensure that FreezeWorkspace is invoked with the correct parameters.

### WM\_ERROR\_187 the parameter session\_duration must be true for the 1WRITER SESSION mod

Cause: An attempt was made to invoke the FreezeWorkspace procedure with an invalid session duration parameter.

Action: The session\_duration parameter of the FreezeWorkspace must be TRUE when attempting to freeze a workspace in 1WRITER\_SESSION mode. Ensure that FreezeWorkspace is invoked with the correct parameters.

## WM\_ERROR\_188 At least one table failed during lwDisableVersioning. Please query all\_wm\_vt\_errors view to get the errors 'string'

Cause: If lightweight disable-versioning fails for some reason during the upgrade or downgrade.

Action: Contact Oracle Support Services with the upgrade or downgrade log.

### WM\_ERROR\_189 workspaces, savepoints, or versioned tables cannot be present on the IMPORT platform

Cause: The instance you are importing Workspace Manager into has some savepoints, workspaces, or version-enabled tables.

Action: Clean up savepoints, workspaces and version-enabled tables, or reinstall Workspace Manager before importing other Workspace Manager data.



## WM\_ERROR\_190 table 'string' is in mutating state, no structural operations can be performed

Cause: When a structural operation (for example, DisableVersioning) is in progress on a table, another structural operation (for example, BeginDDL) was invoked.

Action: Complete the ongoing operation before calling a new one.

#### WM\_ERROR\_191 LWDisableVersioning not called on the table 'string'

Cause: Internal error during the upgrade or downgrade.

Action: Contact Oracle Support Services with the upgrade or downgrade output log.

### WM\_ERROR\_192 At least one table failed during temporary disable-versioning 'string'

Cause: Internal error during downgrade.

Action: Contact Oracle Support Services with downgrade output log.

## WM\_ERROR\_194 At least one table failed during lwEnableVersioning. Please query all\_wm\_vt\_errors view to get the errors 'string'

Cause: Lightweight enable-versioning failed for some reason during the upgrade or downgrade.

Action: Internal error: contact Oracle Support Services with the upgrade or downgrade output log.

### WM\_ERROR\_195 Following tables with VIEW\_WO\_OVERWRITE failed during recreation of PRIMARY KEY constraint 'string'

Cause: The primary key constraint could not be re-created during the upgrade or downgrade.

Action: Internal error: contact Oracle Support Services with the upgrade or downgrade log.

# WM\_ERROR\_196 'string' operation requires "FREEZE\_WORKSPACE" privilege on the workspace or "FREEZE\_ANY\_WORKSPACE" or "WM\_ADMIN" system privilege

Cause: Insufficient privilege for freezing or unfreezing a workspace.

Action: Grant FREEZE\_WORKSPACE privilege on the workspace, or FREEZE\_ANY\_WORKSPACE, the WM\_ADMIN\_ROLE role, or the WM\_ADMIN system privilege to the user trying the operation.

#### WM\_ERROR\_197 a ddl operation is being committed on 'string'

Cause: A DDL operation is in the process of being committed on the table.

Action: Wait until the DDL operation is complete and then retry the current operation.

### WM\_ERROR\_198 primary key constraint of a version enabled table cannot be renamed

Cause: An attempt was made to rename the primary key constraint of the skeleton table associated with a version-enabled table.

Action: Rename the primary key constraint of the skeleton table to its original name and call the CommitDDL procedure again.



### WM\_ERROR\_199 primary key columns cannot be added/dropped/modified/reordered for version enabled tables

Cause: An attempt was made to add, drop, modify, or reorder the primary key columns of the skeleton table associated with a version-enabled table.

Action: Restore the primary key columns to their original state and call the CommitDDL procedure again.

#### WM ERROR 200 unsupported constraint 'string' detected

Cause: A check or unique constraint was detected on the skeleton table associated with a version-enabled table.

Action: Check or unique constraints cannot be defined on a version-enabled table. Remove the constraint from the skeleton table and call the CommitDDL procedure again.

### WM\_ERROR\_201 creation of partitioned/join indexes on version enabled tables is not supported

Cause: A partitioned or join index was detected on the skeleton table associated with a version-enabled table.

Action: Drop all partitioned or join indexes on the skeleton table and call the CommitDDL procedure again.

#### WM\_ERROR\_202 index name 'string' is longer than 26 characters

Cause: An index name with more than 26 characters was detected on the skeleton table associated with a version-enabled table.

Action: Rename the index and call the CommitDDL procedure again.

### WM\_ERROR\_203 enable/disable versioning or begin/commitDDL is being executed on 'string'

Cause: Versioning is being enabled or disabled, or BeginDDL or CommitDDL is being executed, on this table.

Action: Wait until the version-enabling, version-disabling, or BeginDDL or CommitDDL operation is complete, and then retry the current operation. The operation getting executed on the table can be found by querying the ALL\_WM\_VERSIONED\_TABLES view.

### WM\_ERROR\_204 beginDDL not called on 'string'

Cause: BeginDDL needs to executed on the table before the current operation can be performed.

Action: Call BeginDDL on the table and then perform the current operation again.

#### WM ERROR 205 'string' contains data - cannot be modified

Cause: A column of the skeleton table associated with a version-enabled table was modified, and the versioned table contains non-null data in this column.

Action: Restore the column to its original state and call the CommitDDL procedure again.

#### WM ERROR 206 column reordering is not supported

Cause: Columns of the skeleton table associated with a version-enabled table were reordered.



Action: Restore the columns to their original state and call the CommitDDL procedure again. Reordering of columns can be achieved by first dropping columns in a DDL session and then adding columns in a subsequent DDL session.

## WM\_ERROR\_207 referential integrity constraint exists with a table not contained in the list of specified tables

Cause: A referential integrity constraint exists with a table not contained in the list of tables passed to the EnableVersioning or DisableVersioning procedure.

Action: Add the table to the list passed to enable or disable versioning. If you do not want to version-enable this table not contained in the list, you need to version-enable the tables one at a time.

### WM\_ERROR\_208 cycle detected in referential integrity constraints on specified tables

Cause: A cycle exists in the referential integrity constraints between tables passed to enable or disable versioning or a new referential constraint added between two skeleton tables caused a cycle in the referential constraints.

Action: Drop one of the referential constraints in the cycle and implement it using user-defined triggers.

WM\_ERROR\_209 table 'string' has been modified in non-LIVE workspaces Cause: Disable Versioning failed because the table had been modified in non-LIVE workspaces.

Action: Remove or merge all workspaces that have modified this table. Otherwise, use the FORCE option of DisableVersioning.

### WM\_ERROR\_210 multi-level referential integrity constraint with cascade option detected

Cause: DisableVersioning failed because the table has a cascade referential constraint with a version-enabled child table that, in turn, is the parent table of another referential constraint.

Action: Version-disable the child and parent tables together.

### WM\_ERROR\_211 DDL is being done on 'string'

Cause: A DDL session has already been started on the table.

Action: Wait until the previous DDL session has been committed or rolled back.

WM\_ERROR\_212 deferrable option not supported for integrity constraints

Cause: Deferrable option is not supported for referential integrity constraints defined on version-enabled tables.

Action: Re-create any referential constraints that have the deferrable option so that they do not have the deferrable option.

WM\_ERROR\_213 unsupported referential constraint with 'string' detected Cause: The skeleton table associated with a version-enabled table has a referential constraint with a table that is not a skeleton table.

Action: Drop this referential constraint. You can only define referential constraints between two skeleton tables.



### WM\_ERROR\_214 'string' has a cascade referential constraint with a non-version enabled table

Cause: A new referential integrity constraint was added between the skeleton tables of two version-enabled tables, but the parent table already had a cascading referential constraint with a table that is not version-enabled.

Action: Drop the new referential integrity constraint between the skeleton tables and perform the current operation again.

#### WM\_ERROR\_215 A savepoint cannot be created with the name "LATEST"

Cause: A savepoint cannot be named "LATEST".

Action: Choose another name for the savepoint.

# WM\_ERROR\_220 Following tables failed during sentinel row adjustment 'string' Cause: An error occurred when Workspace Manager was being migrated from one version to another.

Action: Examine the spool file to find the Oracle error that caused this error to occur. Correct the error and enter the following SQL statement while connected AS SYSDBA: SQL> EXECUTE WMSYS.OWM MIG PKG.AllFixSentinelVersion;

# WM\_ERROR\_221 'string' could not be recovered from Migration Error: ['string'] Cause: An error occurred when Workspace Manager was being migrated from one version to another.

Action: The ALL\_WM\_VT\_ERRORS view can be queried for more detailed information about the error. The RecoverMigratingTable or RecoverAllMigratingTables procedures can be used to recover one or more tables that were left in an inconsistent state.

# WM\_ERROR\_222 Following tables could not be recovered from Migration Error: 'string'

Cause: An error occurred when Workspace Manager was being migrated from one version to another.

Action: The ALL\_WM\_VT\_ERRORS view can be queried for more detailed information about the error. The RecoverMigratingTable or RecoverAllMigratingTables procedures can be used to recover one or more tables that were left in an inconsistent state.

# WM\_ERROR\_223 "WM\_ADMIN" system privilege is required to invoke this procedure Cause: A Workspace Manager operation was invoked without the requisite privileges.

Action: The WM\_ADMIN system privilege or WM\_ADMIN\_ROLE role is required to invoke this specific operation. Ensure that the current user has the required privileges to invoke this operation.

#### WM\_ERROR\_226 Nested Tables must have a primary key constraint

Cause: An attempt was made to execute EnableVersioning on a table that contained a nested table column that did not have a primary key.

Action: Add a primary key constraint to any nested table column contained in the table to be version-enabled.



### WM\_ERROR\_228 this operation is not allowed for table 'string' with version state 'string'

Cause: An attempt was made to invoke a workspace operation on a table with a version state that is invalid.

Action: The table on which the operation was invoked has a version state that disallows the operation from being performed. Query the

ALL\_WM\_VERSIONED\_TABLES view to look up the version state for the specified table, and see the documentation for the ALL\_WM\_VERSIONED\_TABLES view (in ALL\_WM\_VERSIONED\_TABLES) for a definition of the possible version state values.

### WM\_ERROR\_229 statement 'string' failed during EnableVersioning. Error: string'

Cause: Version-enabling of the table failed due to some error. This may occur due to insufficient resources or some unexpected Oracle error.

Action: Retry the operation after fixing the cause of the error.

### WM\_ERROR\_230 table 'string' failed during UndoEnableVersioning/ DisableVersioning. Error: string'

Cause: If EnableVersioning fails for some reason, an attempt is made to bring back the table to original state. This error occurs when this undo attempt fails on the partially versioned tables.

Action: Check the ALL\_WM\_VT\_ERRORS view to see the statement that failed and the error that occurred. After fixing the cause of the error, you can version-enable the table using EnableVersioning or disable versioning on the table using DisableVersioning. (Be careful if you specify 'ignore\_last\_error => TRUE' with DisableVersioning.)

WM\_ERROR\_231 table 'string' failed during DisableVersioning. Error: string' Cause: DisableVersioning of the table failed due to some error. This may occur due to insufficient resources or some unexpected Oracle error.

Action: See the Usage Notes for the DisableVersioning procedure for information about handling the error.

#### WM ERROR 232 unique constraint 'string'. 'string' violated'

Cause: The DML operation or workspace operation violated the unique constraint 'string'.'string' on a version-enabled table.

Action: Find the row that violates the constraint, and attempt the operation without the row.

# WM\_ERROR\_233 deadlock detected when trying to acquire lock for 'string': 'string', session may have open database transactions'

Cause: The workspace operation with an <code>auto\_commit</code> value of <code>TRUE</code> is invalid if the current session has an open database transaction on that workspace.

Action: Commit or roll back the current database transaction before invoking the procedure, or invoke the procedure with an auto commit value of FALSE.

# WM\_ERROR\_234 continually-refreshed workspaces may have only continually-refreshed workspaces as children

Cause: An attempt was made to create a workspace that is not continually refreshed as a child of a continually refreshed workspace



Action: Continually refreshed workspaces can have only continually refreshed workspaces as child workspaces.

### WM\_ERROR\_235 invalid system parameter name or value

Cause: An invalid string was passed as a name or value for a parameter for GetSystemParameter or SetSystemParameter.

Action: Check the documentation for valid names and values of Workspace Manager system parameters.

# WM\_ERROR\_236 system setting does not allow invocation of this procedure' Cause: UnlockRows cannot be called if the Workspace Manager system parameter NONCR WORKSPACE MODE is set to PESSIMISTIC LOCKING.

Action: If no data exists in workspaces that are not continually refreshed, you can set NONCR\_WORKSPACE\_MODE is set to OPTIMISTIC\_LOCKING. To see the current Workspace Manager system parameter settings, use the WM INSTALLATION metadata view.

## WM\_ERROR\_237 integrity constraint ('string'.'string') violated in workspace 'string' or one of its descendants - child record found

Cause: An attempt was made to delete or update a record in a parent table of a referential integrity constraint with the RESTRICT option, and there was a matching record in the child table of the integrity constraint in the identified workspace or one of its continually refreshed descendant workspaces.

Action: Delete or roll back matching child table records first.

## WM\_ERROR\_238 integrity constraint ('string'.'string') violated in workspace 'string' or one of its descendants - parent key not found

Cause: An attempt was made to insert or update a record in a child table of a referential integrity constraint, and there was no matching record in the parent table of the integrity constraint in the identified workspace or one its continually refreshed descendant workspaces.

Action: Insert a matching record in the parent table or roll back deleted matching parent table records first.

### WM\_ERROR\_239 integrity constraint ('string'.'string') violated in a descendant workspace - parent key not found

Cause: An attempt was made to insert or update a record in a child table of a referential integrity constraint, and there was no matching record in the parent table of the integrity constraint in a continually refreshed descendant workspace of the current workspace.

Action: Insert a matching record in the parent table or roll back deleted matching parent table records first.

### WM\_ERROR\_240 reserved character found in workspace name

Cause: The name of a workspace contains one or more of these characters: "/", "\*", ",", "\$", "#"

Action: Remove these characters or replace them with valid characters.

### WM\_ERROR\_241 system parameter 'string' should be set to 'string' for multiparent functionality'

Cause: The Workspace Manager system parameter is not set correctly to allow multiparent workspaces.



Action: Check the documentation about Workspace Manager system parameters, and be sure that any values required for multiparent workspace support are set correctly.

#### WM ERROR 242 'string' already in ancestor hierarchy of 'string'

Cause: The workspace that is being added as a parent workspace is already an ancestor of the (child) workspace.

Action: Ensure that a workspace is not already an ancestor of a workspace to which it is to be added as a parent workspace.

## WM\_ERROR\_243 all workspaces under the root of multiparent graph must be same type'

Cause: In a multiparent workspace graph, all workspaces must be either continually refreshed or not continually refreshed.

Action: Ensure that the workspaces under the root of a multiparent graph are either all continually refreshed or all not continually refreshed. You can use the ChangeWorkspaceType procedure to change the workspace type between continually refreshed and not continually refreshed.

# WM\_ERROR\_244 AddAsParentWorkspace operation requires ACCESS privilege on all nodes except root in the graph and CREATE privilege on the new parent workspace'

Cause: The user in the multiparent workspace environment does not have the specified privileges.

Action: Use the function GetPrivs to ensure that the user invoking this operation has the required privileges.

#### WM ERROR 245 'string' is not multi-parent of 'string'

Cause: For a RemoveWorkspaceAsParent operation, the workspace to be removed was not previously added as a parent workspace.

Action: Ensure that you have specified the correct workspace.

### WM\_ERROR\_246 'string' cannot be removed because data has been versioned from the workspace branch being removed

Cause: In a multiparent workspace environment, if data has been versioned in the multiparent leaf workspace from any of the workspaces that will be removed as ancestors by this operation, the operation is not allowed.

Action: Roll back the leaf workspace to remove the versioned data from the branch being removed.

WM\_ERROR\_247 the multi-parent graph formed by 'string' is not a leaf graph Cause: In a multiparent workspace environment, there is a workspace that is a child of some non-root workspace of the multi-parent graph on which this operation was invoked.

Action: Remove all the workspaces that are children of non-root workspaces of the graph before performing this operation.

### WM\_ERROR\_248 intermediate workspaces of a multiparent graph cannot be refreshed

Cause: In a multiparent workspace environment, only the leaf workspace of a multiparent graph can be refreshed.



Action: Ensure that you are refreshing the correct workspace.

### WM\_ERROR\_249 primary key constraint violated for 'string.string'

Cause: In a multiparent workspace environment, the primary key constraint for the table is violated, as viewed from the leaf workspace of the multiparent graph.

Action: Delete or roll back one of the rows that is shown as a duplicate.

### WM\_ERROR\_250 workspace name may not be "NULL"

Cause: An attempt was made to name a workspace "NULL".

Action: Choose another name for the workspace.

### WM\_ERROR\_251 attempt to 'string' a row locked by 'string' in workspace 'string' in mode ""WE"

Cause: Only the user that locked the row in  $\mathtt{WE}$  mode can further edit the row in the same workspace.

Action: The row cannot be edited by the current user until the locking user removes the lock on the row.

#### WM\_ERROR\_252 attempt to 'string' a row locked by 'string' in mode "VE"

Cause: Only the user who locked the row in VE mode can further edit the row.

Action: The row cannot be edited by the current user until the locking user removes the lock on the row.

### WM\_ERROR\_253 lock\_mode of only "VE" is allowed when workspace is "NONE"

Cause: A value of NONE for the workspace parameter is permitted only with VE as the value for lock\_mode.

Action: Specify the name of an existing workspace when specifying a  $lock_mode$  value other than VE.

### WM\_ERROR\_254 cannot 'string' because PESSIMISTIC\_LOCKING is on and row is already versioned'

Cause: The DML operation cannot be executed because system parameter CR\_WORKSPACE\_MODE or NONCR\_WORKSPACE\_MODE is set to PESSIMISTIC\_LOCKING and the DML operation violates the system setting.

Action: If data has not been versioned in non-LIVE workspaces, you can change the PESSIMISTIC\_LOCKING setting to OPTIMISTIC\_LOCKING. To see the current Workspace Manager system parameter settings, use the WM INSTALLATION metadata view.

### WM\_ERROR\_255 insufficient privileges ['string']

Cause: An attempt was made to invoke an import or export operation without the required privileges.

Action: Ensure that the user has the required privileges before invoking the operation. To import from or export to a staging table, the user must have privileges to select from and perform DML operations on the staging table.

### WM\_ERROR\_256 'string' cannot be invoked with a null 'string' parameter

Cause: The specified parameter cannot be null.

Action: Reissue the operation using a non-null value for the specified parameter.



#### WM\_ERROR\_257 savepoint 'string' does not exist in 'string"s hierarchy

Cause: The ancestor savepoint for an import operation does not exist in the hierarchy of the workspace.

Action: Specify a savepoint that is contained in the workspace's hierarchy.

### WM\_ERROR\_258 specified system where clause is invalid ['string"]

Cause: An import or export operation was invoked with an invalid system WHERE clause.

Action: Ensure the compatibility of the system WHERE clause in conjunction with the parameters for the operation.

#### WM\_ERROR\_259 table 'string' is invalid ['string']

Cause: The staging table has been modified from its original state required for an import or export operation.

Action: Restore the staging table to its original state.

### WM\_ERROR\_260 Export error ['string']

Cause: Unable to perform the export operation due to the specified error.

Action: Fix the error and retry the appropriate operation.

### WM\_ERROR\_261 Import error ['string']

Cause: Unable to perform the import operation due to the specified error.

Action: Fix the error and retry the appropriate operation.

## WM\_ERROR\_262 this parameter cannot be set to 'PESSIMISTIC\_LOCKING' if data has been versioned in Non-LIVE workspaces'

Cause: This setting is not permitted if data exists in non-LIVE workspaces.

Action: If you want to use the PESSIMISTIC\_LOCKING setting, ensure that there is no data versioned in non-LIVE workspaces for the workspace type (continually refreshed) for which the parameter is being set.

#### WM ERROR 272 invalid event name: 'string'

Cause: An invalid Workspace Manager event name was passed as an argument to the function.

Action: Pass a valid event name. See the WM\_EVENTS\_INFO view for a list of all valid events.

## WM\_ERROR\_273 set system parameter 'ALLOW\_CAPTURE\_EVENTS' to 'ON' for capturing events

Cause: An attempt was made to capture an event even though the Workspace Manager system parameter ALLOW CAPTURE EVENTS was set to OFF.

Action: Call SetSystemParameter to set <code>ALLOW\_CAPTURE\_EVENTS</code> to <code>ON</code>, and retry the operation.

# WM\_ERROR\_274 this parameter cannot be set to 'OFF' when some events are set to be captured

Cause: An attempt was made to disallow the capture of Workspace Manager events while one or more types of events were set to be captured.



Action: Turn off event capture by calling <code>SetCaptureEvents('ALL\_EVENTS','OFF')</code>, and retry the operation.

### WM\_ERROR\_275 invalid value for capture - 'ON' or 'OFF' expected

Cause: The SetCaptureEvent procedure was called with an invalid value for the capture parameter.

Action: Specify either ON or OFF for the capture parameter.

# WM\_ERROR\_276 this parameter cannot be set to 'OFF' when some multiparent workspaces exist

Cause: An attempt was made to set <code>ALLOW\_MULTI\_PARENT\_WORKSPACES</code> to <code>OFF</code> when one or more multiparent workspaces existed in the system.

Action: Remove all multiparent workspaces by using any combination of the RemoveAsParentWorkspace, MergeWorkspace, and RemoveWorkspace procedures.

# WM\_ERROR\_277 system parameter 'ALLOW\_NESTED\_TABLE\_COLUMNS' cannot be set to 'OFF' when a version enabled table exists containing a nested table column

Cause: An attempt was made to set <code>ALLOW\_NESTED\_TABLE\_COLUMNS</code> to <code>OFF</code> when one or more version-enabled tables contained a nested table column.

Action: Disable versioning on all tables that contain a nested table column.

### WM\_ERROR\_278 'string' cannot be version enabled because system parameter 'ALLOW\_NESTED\_TABLE\_COLUMNS' has been set to 'OFF'

Cause: An attempt was made to version-enable a table containing a nested table column and the Workspace Manager system parameter <code>ALLOW\_NESTED\_TABLE\_COLUMNS</code> was set to <code>OFF.</code>

Action: Call DBMS\_WM.SetSystemParameter to set <code>ALLOW\_NESTED\_TABLE\_COLUMNS</code> to <code>ON</code>, and retry the operation.

WM\_ERROR\_279 histogram stats not found for table 'string.string' on column 'string' Cause: Required histogram statistics have not been collected on the specified column.

Action: Use the DBMS\_STATS.GATHER\_TABLE\_STATS procedure to collect the histogram statistics; then try the operation again.

### WM\_ERROR\_280 datatype of column 'string' in table 'string.string' not supported for batch updates

Cause: The specified data type cannot be used for batches of PRIMARY KEY RANGE.

Action: Specify the batch size as TABLE.

# WM\_ERROR\_281 batch\_size parameter must be 'TABLE' or 'PRIMARY\_KEY\_RANGE' Cause: The batch\_size parameter value was invalid.

Action: Specify the batch size parameter value as TABLE or PRIMARY KEY RANGE.

#### WM\_ERROR\_282 number of batches must be between 1 and 1000

Cause: The value specified for the Workspace Manager system parameter NUMBER\_OF\_COMPRESS\_BATCHES was invalid.

Action: Specify a number from 1 to 1000 (inclusive).



#### WM\_ERROR\_283 invalid 'string' parameter specified

Cause: The value specified for the parameter was invalid.

Action: Specify a valid value for that parameter.

### WM\_ERROR\_284 the length of the 'string' parameter cannot exceed 'string' characters

Cause: The value of a specified parameter exceeded the allowable length.

Action: Shorten the value to an allowable length.

#### WM ERROR 285 the 'string' parameter must be set to 'string'

Cause: The value specified for the parameter was invalid.

Action: Set the parameter to the specified value.

### WM\_ERROR\_286 quoted identifiers are not supported

Cause: A quoted identifier was used.

Action: Remove the quote from the table or dependent object and retry the operation.

### WM\_ERROR\_287 the 'string' parameter must be specified

Cause: The specified parameter was omitted.

Action: Include the parameter when executing the operation.

#### WM\_ERROR\_288 'string' privilege(s) needed

Cause: The executing user did not have the specified privileges.

Action: Grant the necessary privilege or privileges to the user.

### WM\_ERROR\_289 insufficient privileges on 'string'

Cause: The executing user did not have the necessary privileges on the object.

Action: Grant the necessary privilege or privileges on the object to the user.

# WM\_ERROR\_290 only the table owner or a user with the "WM\_ADMIN" system privilege can invoke this procedure

Cause: The procedure invoker had insufficient privileges.

Action: Either grant the WM\_ADMIN system privilege or WM\_ADMIN\_ROLE role to the executing user, or execute the procedure as the owner of the table.

# WM\_ERROR\_291 deadlock detected while trying to acquire lock on 'string' Cause: A deadlock was encountered when acquiring a lock using the DBMS\_LOCK package.

Action: Wait for the sessions that caused the deadlock to either roll back or commit their transactions.

# WM\_ERROR\_292 error while trying to acquire lock on 'string', status='string' Cause: A required lock could not be obtained when using the DBMS LOCK package.

Action: The required action is dependent on the specified status: status=1: retry the operation; status=2: wait for the sessions that caused the deadlock to either roll back or commit their transactions; status=3 or status=5: contact Oracle Support Services to resolve the issue.



#### WM\_ERROR\_293 error while trying to release lock on 'string', status='string'

Cause: The required lock could not be released when using the DBMS LOCK package.

Action: Contact Oracle Support Services to resolve the issue.

#### WM\_ERROR\_294 open short transaction exists on 'string'

Cause: An open transaction had a lock on the specified object.

Action: Commit or roll back any open transactions on the object.

### WM\_ERROR\_295 the 'string' schema cannot contain dependent objects

Cause: The specified schema contained a dependent object when trying to version-enable a table.

Action: Drop the objects from the schema, and re-create them in a different schema.

#### WM ERROR 296 topology 'string' does not exist

Cause: The specified topology did not exist.

Action: Specify the correct topology.

#### WM ERROR 297 object 'string' already exists

Cause: A required object already exists.

Action: Drop the object.

### WM\_ERROR\_298 object 'string' does not exist

Cause: The specified object did not exist.

Action: Create the necessary object if it does not exist; otherwise, check the spelling of the string.

### WM\_ERROR\_299 tablespace 'string' does not exist

Cause: The specified tablespace did not exist.

Action: Execute the procedure with a valid tablespace name.

### WM\_ERROR\_300 the 'string' workspace cannot be renamed

Cause: The specified workspace cannot be renamed.

Action: Do not attempt to rename the workspace.

#### WM ERROR 301 workspace names cannot include the character 'string'

Cause: A workspace name contained the invalid specified character.

Action: Choose a different workspace name that does not contain the character.

### WM ERROR 302 the new name must be distinct from the old name

Cause: When renaming an object, the old name and the new name must be distinct.

Action: Choose a different new name for the object.

### WM\_ERROR\_303 a workspace cannot be added as a parent workspace of itself

Cause: An attempt was made to add a workspace as a parent workspace of itself.

Action: Do not try to add a workspace as a parent of itself.



#### WM\_ERROR\_304 cannot add a parent workspace to LIVE

Cause: An attempt was made to add a workspace as a parent workspace of the  ${\tt LIVE}$  workspace.

Action: Do not attempt to add a parent workspace to the LIVE workspace.

### WM\_ERROR\_305 'string' cannot be called on a topology feature table

Cause: An invalid operation was attempted on a topology feature table.

Action: Do not execute the operation on the table.

### WM\_ERROR\_306 MergeTable with remove\_data on a parent table of a referential constraint is not supported for multi-parent workspacese

Cause: The MergeTable operation was executed on an unsupported table.

Action: Set the remove\_data parameter to false, or do not execute the operation on the table for the specified workspace.

### WM\_ERROR\_307 workspace 'string' has a crstatus that is not supported for this operation

Cause: The operation attempted to use a workspace that is not currently supported.

Action: Do not execute the operation for the specified workspace.

### WM\_ERROR\_308 a 'string' with more than 'string' characters in its name was found - rename to a shorter name

Cause: The object's name exceeded the specified number of characters.

Action: Rename the object to have a shorter name.

### WM\_ERROR\_309 some tables have already been version enabled with a different validtime option

Cause: An attempt was made to modify an topology feature table in an optimistic mode.

Action: Use the validtime parameter option that was originally specified.

## WM\_ERROR\_310 a topology feature table can be modified only in pessimistic mode - set locking ON

Cause: An attempt was made to modify an topology feature table in an optimistic mode.

Action: Use a pessimistic setting when modifying this table.

#### WM\_ERROR\_311 feature tables cannot be deleted from this topology

Cause: An attempt was made to remove the last feature table from the topology.

Action: Do not remove the last feature table from a topology.

#### WM\_ERROR\_312 topology 'string' does not have a feature table

Cause: EnableVersioning was being executed on a topology without a feature table.

Action: Add a feature table to the topology.

### WM\_ERROR\_313 the 'string' parameter is incompatible with the other options

Cause: The specified parameter was not compatible with the other parameters.



Action: Specify a valid value for the parameter. In the case of the PurgeTable procedure, do not specify non-null values for both the instant and savepoint parameters.

### WM\_ERROR\_314 'string' is not a version-enabled topology

Cause: The topology specified has not been version-enabled.

Action: Only specify topologies that have been version-enabled.

#### WM\_ERROR\_315 this operation is not allowed during bulk loading

Cause: An unsupported operation was executed during bulk loading.

Action: Wait for the bulk loading of the workspace to complete before executing the operation.

# WM\_ERROR\_316 wm\_version column should not be specified when bulk loading Cause: The wm version column was specified in the control file.

<del>-</del>

Action: Remove the wm version column.

### WM\_ERROR\_317 cannot bulk load into a table with a self-referential integrity constraint

Cause: An attempt was made to bulk load into a table that contained a foreign key constraint that referenced a column in the same table.

Action: Either disable or remove the constraint from the table.

# WM\_ERROR\_318 bulk loading into only the latest version of a workspace is supported Cause: An attempt was made to bulk load into a version that is not supported.

Action: When bulk loading into the LIVE workspace, the <code>savepoint\_name</code> parameter must be either 'LATEST' or 'ROOT\_VERSION'. When bulk loading into any workspace other than LIVE, the <code>savepoint name</code> parameter must be 'LATEST'.

# WM\_ERROR\_319 this operation is not supported while 'string' is in 'string' state Cause: An operation was executed while the specified table was in an unsupported state.

Action: Revert the table to a supported state before retrying the operation.

# WM\_ERROR\_320 Workspace Manager must first be uninstalled from CDB\$ROOT Cause: An attempt was made to uninstall Workspace Manager from a PDB (pluggable database) before uninstalling it from the CDB\$ROOT.

Action: Uninstall Workspace Manager from CDB\$ROOT before the PDB.

#### WM ERROR 321 nested tables cannot themselves contain a nested table

Cause: An attempt was made to version-enable a table that contained a nested table that also contained a nested table.

Action: Remove one of the nested table columns.

### WM\_ERROR\_322 nested tables contained in objects are not supported

Cause: An attempt was made to version-enable a table that contained a column whose data type contained a nested table.

Action: Remove the nested table from the data type, or the column from the table.



#### WM\_ERROR\_323 system parameter 'string' must be set to 'string'

Cause: An operation was executed that required a system parameter to match a specific value.

Action: Modify the system parameter to the appropriate value.

# WM\_ERROR\_324 the following index tables were unable to be DisableVersioned: 'string'

Cause: During a downgrade operation, there were errors when attempting to disable version the specified index table.

Action: Contact Oracle Support Services to resolve the issue.

### WM\_ERROR\_325 the following index tables were unable to be EnableVersioned: 'string'

Cause: During an upgrade operation, there were errors when attempting to versionenable the specified index table.

Action: Contact Oracle Support Services to resolve the issue.

#### WM\_ERROR\_326 null value not allowed for a primary key column

Cause: A DML operation resulted in the primary key value being set to null.

Action: Do not use null values for primary key values.

### WM\_ERROR\_327 the child table 'string' contains a record outside the specified valid time range

Cause: A constraint violation occurred as a result of adding the validtime option to a parent table in a foreign key relationship.

Action: Set the validtime range to encompass all child table rows.

#### WM ERROR 328 all child tables must be valid-time enabled

Cause: An attempt was made to add the validtime option to a table that is the parent table in a foreign key constraint, without first adding the option to all child tables.

Action: Add the validtime option to the necessary child tables.

### WM\_ERROR\_329 this index operation is not currently supported while 'string' is version enabled

Cause: An attempt was made to perform an unsupported DDL operation on an index due to the table being version-enabled

Action: Avoid issuing the DDL statement directly on the index. Use CommitDDL.

# WM\_ERROR\_330 multi-transaction update not supported for a clustered table - specify 'UNLIMITED' undo space

Cause: An invalid undo\_space parameter value was specified for a clustered table.

Action: Set the undo space parameter to 'UNLIMITED'.

#### WM\_ERROR\_331 object tables cannot be version enabled

Cause: An attempt was made to version-enable an object table.

Action: Do not execute EnableVersioning on an object table.



### WM\_ERROR\_332 One of the rows in the lineage to be removed has a createtime greater than the specified instant

Cause: The PurgeTable procedure was unable to complete due to existing data.

Action: Specify an instant that is greater than all rows that are going to be purged.

### WM\_ERROR\_333 teferential constraints on object attributes not supported

Cause: An attempt was made to version-enable a table that contained a referential integrity constraint on an object attribute.

Action: Drop the constraint before version-enabling the table.

#### WM\_ERROR\_334 savepoint names cannot include the character 'string'

Cause: A savepoint name contained the invalid specified character.

Action: Choose a different savepoint name that does not contain the character.

### WM\_ERROR\_335 this operation is not currently supported while 'string' is version enabled

Cause: An unsupported DDL statement was executed while the table is version-enabled.

Action: Avoid issuing the DDL statement directly on the object. Use CommitDDL.

#### WM\_ERROR\_336 the index 'string' cannot be renamed

Cause: An attempt was made to rename an index that cannot be renamed.

Action: Do not rename the specified index.

### WM\_ERROR\_337 this table can only be dropped by dbms\_wm.rollbackDDL/commitDDL

Cause: An attempt was made to drop the skeleton table created by the BeginDDL procedure.

Action: Execute RollbackDDL or CommitDDL.

## WM\_ERROR\_338 skeleton tables used by beginDDL/commitDDL cannot be version enabled

Cause: An attempt was made to version-enable the skeleton table created by the BeginDDL procedure.

Action: Do not execute the EnableVersioning procedure on this table.

#### WM\_ERROR\_339 this table is not available for queries and DML operations

Cause: An attempt as made to issue a DML statement on a table that is currently unavailable.

Action: Wait for the operation that caused the table to become unavailable to complete.

### WM\_ERROR\_340 this table is used by Workspace Manager for referential integrity checking

Cause: An attempt was made to drop a table required by Workspace Manager for referential integrity checking.

Action: Do not attempt to drop the table.

#### WM ERROR 341 check constraint 'string' violated

Cause: When executing CommitDDL, a check constraint was violated.



Action: Disable the constraint or remove the data that is violating the constraint.

### WM\_ERROR\_342 trigger creation on this object is not supported

Cause: An attempt was made to create a trigger directly on the base table used by Workspace Manager.

Action: Avoid creating the trigger directly on the base table. Use CommitDDL.

#### WM ERROR 343 types contained in versioned tables cannot be dropped

Cause: An attempt was made to drop a type required by a version-enabled table.

Action: Version-disable the table before dropping the type.

#### WM\_ERROR\_344 unable to create \_LCK table

Cause: An index necessary for the creation on the \_LCK table was unable to be created due to an existing object.

Action: Rename the index preventing the creation of the LCK table.

#### WM ERROR 345 unable to support unique index due to naming conflict

Cause: An attempt was made to version-enable a table containing an index name that has a naming conflict.

Action: Rename the necessary index.

### WM\_ERROR\_346 insufficient privileges to revoke 'string'

Cause: An attempt was made to invoke the RevokeWorkspacePriv or RevokeSystemPriv procedure without the required privileges to do so.

Action: Ensure that the invoking user has the required privileges to revoke the privilege. A user needs to have been granted a privilege with the GRANT option to be able to revoke it from others.

### WM\_ERROR\_347 the object definition exceeds the maximum allowed length

Cause: The search condition for a check constraints exceeded the supported length.

Action: Redefine the constraint to use a shorter constraint definition.

#### WM ERROR 348 constraint 'string' exists on another table

Cause: A foreign key constraint was unable to be created due to the existence of another constraint with the same name.

Action: Choose a new name for the constraint.

### WM\_ERROR\_349 constraint enforcement on existing versioned data not supported in the presence of multi-parent workspaces

Cause: Enforcement of a foreign key constraint was not possible due to the presence of a multiparent workspace.

Action: Drop or disable the constraint, or set the enforce ric parameter to false.

#### WM\_ERROR\_350 hint cannot contain 'string'

Cause: An unsupported hint was specified when executing the AdduserDefinedHint procedure.

Action: Do not include the specified string within the hint.



#### WM\_ERROR\_351 implicit savepoints cannot be renamed

Cause: An attempt was made to rename an implicit savepoint.

Action: Do not rename an implicit savepoint.

#### WM ERROR 352 'string' not granted to 'string'

Cause: An attempt was made to revoke privileges from a user that did not have them.

Action: Only revoke privileges from a user that has already had the privileges granted to them.

#### WM ERROR 353 instant can be specified only for a table with history option

Cause: The instant parameter was not null for a table that did not have the history option.

Action: Set the instant parameter to be null.

#### WM ERROR 354 only LATEST data is currently supported

Cause: An attempt was made to import or export non-LATEST data.

Action: Ensure the compatibility of the parameters specified for the operation.

### WM\_ERROR\_355 overlapping periods found for column wm\_valid of table 'string'

Cause: When version-enabling a table with validtime, a constraint violation was found within the table.

Action: Make sure that the primary key is unique for all time periods.

#### WM ERROR 356 referential constraint 'string' exists with another parent table

Cause: A foreign key constraint was unable to be created due to the existence of another constraint with the same name.

Action: Choose a new name for the constraint.

### WM\_ERROR\_357 referential constraint with a non-primary-key constraint 'string' detected

Cause: A referential integrity constraint was found within the table that referenced a column that was not part of the primary key.

Action: Disable the constraints or only include primary key columns.

#### WM ERROR 359 incompatible options specified

Cause: Options were specified that are incompatible with each other.

Action: Remove one of the incompatible options.

## WM\_ERROR\_360 this release only supports changing to the workspace type: DBMS\_WM.CR\_WORKSPACE\_TYPE

Cause: An attempt was made to change a workspace into a non-continually refreshed workspace.

Action: Do not attempt to modify continually refreshed workspaces with the ChangeWorkspaceType procedure.

### WM\_ERROR\_361 unable to import this table

Cause: An attempt was made to import a table that required unsupported operations.



Action: Do not specify either the <code>ancestor\_savepoint\_workspace</code> or <code>ancestor\_savepoint\_name</code> parameters when importing this table.

### WM\_ERROR\_362 unsupported options specified while multi-parent workspaces exist

Cause: The parameters specified for the PurgeTable procedure are not supported when a multiparent workspace exists.

Action: When a multiparent workspace exists, the following parameters must be set when executing Purgetable: workspace=>'LIVE', PurgeAfter=>true, savepoint name=>null, instant=>null.

### WM\_ERROR\_363 unable to create workspace with the same name as a workspace whose removal has been deferred

Cause: A workspace was removed using by specifying either 'FAST' or 'REMOVE\_LOCKS' for the defer\_option parameter. Until the workspace has been completely cleaned up, a new workspace with the same name cannot be created.

Action: Execute dbms\_wm.RemoveDeferredWorkspaces before creating the workspace.

### WM\_ERROR\_364 'string' not supported on a table with valid time

Cause: The operation was not supported for table with the validtime option.

Action: Do not execute the operation on a table that has the validtime option enabled.

### WM\_ERROR\_365 'string' and 'string' have an identical column name Cause: A nested table had a column with the same name as a column that is

Cause: A nested table had a column with the same name as a column contained in its parent table.

Action: Rename either the column in the nested table or the column in the parent table.

### WM\_ERROR\_366 'string' is already version enabled with valid time option Cause: An attempt was made to add the validtime option to a table that already has

Cause: An attempt was made to add the validtime option to a table that already has the option enabled.

Action: Do not use the ADD\_VALID\_TIME option of alterVersionedTable for a version-enabled table that already has the validtime option enabled.

#### WM ERROR 367 invalid active date for DML

Cause: An invalid time was specified when modifying a table.

Action: Contact Oracle Support Services to resolve the issue.

# WM\_ERROR\_368 a referential integrity constraint will be violated between 'string' and 'string' in the workspace 'string' or one of its descendants - child record found

Cause: The operation could not be completed due to a constraint violation of a foreign key constraint in the specified workspace (or one of its descendants).

Action: Fix the constraint violation before executing the operation.



# WM\_ERROR\_369 a referential integrity constraint will be violated between 'string' and 'string' in the workspace 'string' or one of its descendants - parent key not found

Cause: The operation could not be completed due to a constraint violation of a foreign key constraint in the specified workspace (or one of its descendants).

Action: Fix the constraint violation before executing the operation.

#### WM ERROR 370 invalid values contained in the wm valid column

Cause: When executing EnableVersioning, a row with an invalid  $wm_valid$  column was found.

Action: Fix all rows containing the wm\_valid column so that the validfrom column is non-null and the validtill column is not less than the validfrom column.

### WM\_ERROR\_371 privileges on 'string' policy must be granted using dbms\_wm.grantPrivsOnPolicy

Cause: A table with an OLS policy was being version-enabled before executing the grantPrivsOnPolicy procedure for the table.

Action: Execute the grantPrivsOnPolicy procedure on the table before executing EnableVersioning.

#### WM\_ERROR\_372 Workspace Manager is not properly installed

Cause: An import operation was being performed with an invalid installation of Workspace Manager.

Action: Make sure that Workspace Manager is in a valid state before importing the data.

#### WM ERROR 373 unsupported version of Workspace manager detected

Cause: An import operation was being performed with an incompatible version of Workspace Manager installed.

Action: Install a compatible version of Workspace Manager before importing the data.

### WM\_ERROR\_374 Datapump job did not successfully complete

Cause: An error was encountered during the Oracle Data Pump job.

Action: See the Data Pump log files for more details on the error.

#### WM ERROR 375 invalid datapump job specified

Cause: The specified Oracle Data Pump job could not be used for the operation due to incompatible options.

Action: Check the options specified when executing the dbms\_datapump.open procedure.

#### WM\_ERROR\_376 the 'string' schema does not contain the necessary data

Cause: The schema contained in the dump file did not contain the necessary data to complete the import schemas procedure.

Action: Only use dump files that have been generated by the export\_schemas procedure.

### WM\_ERROR\_377 Export and Import operations cannot be run simultaneously

Cause: An attempt was made to run simultaneous export and import operations.

Action: Only execute the export\_schemas and import\_schemas procedures so that they do not overlap.



## WM\_ERROR\_378 Removing a workspace that was a parent of a workspace whose removal has been referred is not supported

Cause:An attempt was made to remove a workspace that has a child workspace that had its removal deferred.

Action:Execute the dbms\_wm.RemoveDeferredWorkspaces procedure to finish the removal of the child workspace before removing its parent, or defer the removal of the parent workspace as well.

### WM\_ERROR\_379 a workspace with a 'string' lockmode cannot be merged or refreshed

Cause: An attempt was made to merge or refresh a workspace with the specified lockmode.

Action: Do not attempt to merge or refresh this workspace with that lockmode.

### WM\_ERROR\_380 the 'string' lockmode cannot be set for a continually refreshed workspace or the 'LIVE' workspace

Cause: An attempt was made to set the lockmode of a continually refreshed workspace or the 'LIVE' workspace to an unsupported mode.

Action: Do not set the lockmode of this workspace to an unsupported mode. Instead, specify one that is supported ('E', 'S', 'VE', 'WE').

# WM\_ERROR\_381 all child workspaces must have their lockmodes set to 'D' Cause: An attempt was made to set the lockmode of the specified workspace to 'D', even though a child workspace of the specified workspace had a different lockmode.

Action: For any workspace with the lockmode set to 'D', all child workspaces must also have the same lockmode. So, either update the lockmode of all of the child workspaces of the specified workspace to 'D' before changing the lockmode of the specified workspace, or use a different lockmode for this workspace.

# WM\_ERROR\_382 range partitioning is not supported for version enabled tables Cause: An attempt was made to version-enable a table that uses range partitioning.

Action: Either do not attempt to version-enable this table, or use a different partitioning scheme.

### WM\_ERROR\_383 Workspace Manager must first be uninstalled from each PDB prior to uninstalling from CDB\$ROOT

Cause: An attempt was made to uninstall Workspace Manager from CDB\$ROOT while it still exists in one or more PDBs.

Action: If Workspace Manager needs to be uninstalled, be sure to uninstall it in each PDB before attempting to uninstall it from CDB\$ROOT.

## WM\_ERROR\_384 This operation cannot be executed while the DEFAULT\_WORKSPACE system parameter is set to 'string'

Cause: An attempt was made to modify the workspace defined by the DEFAULT WORKSPACE system parameter in an unsupported manner.

Action: Either change the DEFAULT\_WORKSPACE system parameter to a different workspace, or avoid executing the procedure on this workspace.



## WM\_ERROR\_385 The workspace 'string' must have the ACCESS\_WORKSPACE privilege granted to PUBLIC

Cause: An attempt was made to change the DEFAULT\_WORKSPACE system parameter to a workspace that lacked access by PUBLIC..

Action:Grant the ACCESS\_WORKSPACE privilege to PUBLIC for the specified workspace, or choose a different workspace to be the default.

#### WM ERROR 386 Invisible columns are not supported

Cause: An attempt was made to version-enable a table that contained an invisible column.

Action: Either drop the invisible column from the table, or do not attempt to version-enable the table.

#### WM ERROR 387 This procedure has been deprecated

Cause: This procedure is no longer supported in this version of Workspace Manager.

Action:Do not use this procedure.

# WM\_ERROR\_388 Column value has been improperly modified within a user-defined trigger

Cause: Either a primary key column value was being updated by a user-defined trigger in an unsupported manner, or a :NEW value was being modified in a delete trigger.

Action: Avoid doing such modifications, either by updating the trigger definition or by executing dbms\_wm.SetTriggerEvents to specify when the trigger is executed.

## WM\_ERROR\_389 Only identity columns defined as "always" or "by default on null" are supported

Cause: An attempt was made to version-enable a table that contained an identity column that was not one of the listed types. (For example, it might have been a "generated always" identity column, which is not supported for version-enabling.)

Action: Either change the type of identity column, or do not attempt to version-enable the table.

### WM\_ERROR\_390 Redaction policies are not currently supported for version-enabled tables

Cause: An attempt was made to version-enable a table that has a redaction policy defined on it.

Action:Remove the redaction policy from the table, or do not attempt to version-enable the table.

#### WM ERROR 391 The isTopology parameter is required for the 'string' table

Cause: Either enableversioning or disableversioning was executed on a table that is part of a topology.

Action:Set the table\_name parameter to the name of the topology and the isTopology parameter to true in order to include this table.

# WM\_ERROR\_392 A virtual column that is part of the primary key cannot reference non-primary key columns

Cause: EnableVersioning failed due to a virtual column that is included in the primary key and references unsupported columns.



Action:Either redefine the virtual column or remove the column as part of the primary key prior to executing EnableVersioning.

# WM\_ERROR\_393 A virtual column that is part of the primary key cannot reference non-primary key columns

Cause: The LIVE workspace cannot be the source or target workspace Cause: When executing CopyWorkspace, either the source workspace or the target workspace parameters was set to the 'LIVE' workspace.

Action: Choose a different workspace.

### WM\_ERROR\_394 Virtual column expression cannot be modified because a constraint is defined on the column

Cause: A DDL operation attempted to modify the virtual column expression of a column that has a referential integrity constraint defined on it.

Action:Remove the constraint or do not modify the virtual column expression.

### WM\_ERROR\_395 Deferrable constraints are not supported

Cause:EnableVersioning or a DDL operation was executed on a table containing a deferrable constraint.

Action: Redefine the constraint so that it is no longer deferrable.

### WM\_ERROR\_396 Deferrable constraints are not supported

Cause: When executing CopyWorkspace, both the source workspace and the target workspace parameters were specified to be the same workspace.

Action: Specify distinct workspaces for the source and target of a CopyWorkspace operation.



# Glossary

#### active version

See current version.

### child workspace

A workspace created from its parent workspace.

See also parent workspace and workspace hierarchy.

#### conflicts

Differences in data values resulting from changes to rows in the child and parent workspace. Conflicts are detected at merge time and presented to the user in conflict views.

See also merging (a workspace).

#### context

Information about the workspace that determines what data the session can see in the workspace. The context can be retrieved using the GetSessionInfo procedure

### current version

The version in which the changes are currently being made.

### exclusive locking

A Workspace Manager lock mode that prevents any other user from changing a locked row.

See also locks.

### explicit savepoint

A savepoint that is explicitly created. It can later be used to perform partial rollbacks in workspaces.

See also savepoint, implicit savepoint, and removable savepoint.



### freezing (a workspace)

Causing the condition in which no changes can be made to data in version-enabled rows in a workspace, and access to the workspace is restricted.

#### implicit savepoint

A savepoint that is created automatically whenever a new workspace is created.

See also savepoint, explicit savepoint, and removable savepoint.

#### **LATEST**

The name of the logical savepoint that refers to the latest version in the workspace.

See also savepoint.

#### LIVE

The name of the topmost workspace in the workspace hierarchy.

See also workspace hierarchy.

#### locks

Version locks provided by Workspace Manager, separate from locks provided by conventional Oracle database transactions. These locks are primarily intended to eliminate row conflicts between a parent workspace and a child workspace. Locking is enabled at a session level and is a session property independent of the workspace in which the session is. When locking is enabled for a session, it locks rows in all workspaces in which it participates.

### merging (a workspace)

Applying changes made in a workspace to its parent workspace.

#### nonwriter site

A master site in a multimaster group in a Workspace Manager replication environment that is not the writer site. A nonwriter site cannot perform any write operations, but can perform all read operations, such as CreateSavepoint or SELECT queries on version-enabled tables.

See also writer site.

#### parent workspace

A workspace from which another workspace (a child workspace) was created.



See also child workspace and workspace hierarchy.

#### privileges

A set of privileges for Workspace Manager that are separate from standard Oracle database privileges. Workspace-level privileges (with names in the form xxx\_WORKSPACE) that allow the user to affect a specified workspace. System-level privileges (with names in the form xxx\_ANY\_WORKSPACE) that allow the user to affect any workspace.

#### removable savepoint

A workspace that can be deleted by the CompressWorkspace, CompressWorkspaceTree, and DeleteSavepoint procedures. A savepoint is removable if it is an explicit savepoint or if it is an implicit savepoint that does not have any child dependencies.

See also savepoint, explicit savepoint, and implicit savepoint.

#### rolling back (a workspace)

Deleting either all changes made in the workspace or all changes made after a savepoint (that is, an explicit savepoint).

#### savepoint

A point in the workspace to which operations can be rolled back. It is analogous to a firewall, in that by creating a savepoint you can prevent any damage to the "other side" of the wall (that is, operations performed in the workspace before the savepoint was created).

See also explicit savepoint, implicit savepoint, and removable savepoint.

#### session context

See context.

### shared locking

A Workspace Manager lock mode that allows only users in the workspace in which the row was locked to modify the row.

See also locks.

### unfreezing (a workspace)

Reversing the effect of a freeze operation.

See also freezing (a workspace).



#### valid time

The time during which a record is valid, or the ability to specify the time for which a record is valid. Also called *effective dating*.

#### valid time filter

A time that is applied to queries against version-enabled tables that have valid time support. When a valid time filter is set for the current session, only rows that are valid for the specified time are returned.

#### version-enabled table

A table in the database in which all rows in the table can now support multiple versions of data. The versioning infrastructure is not visible to the database users. After a table has been version-enabled, users automatically see the correct version of the record in which they are interested.

#### workspace

A virtual environment that one or more users can share to make changes to the data in the database. Workspace management involves managing one or more workspaces that can be shared by many users.

#### workspace hierarchy

The hierarchy of workspaces in the database. For example, a workspace can be a parent to one or more workspaces. By default, when a workspace is created, it is created from the topmost, or LIVE, database workspace.

### workspace management

The ability of the database to hold different versions of the same record (that is, row) in one or more workspaces.

#### writer site

The master definition site in a Workspace Manager replication environment. Only the writer site can perform workspace operations and DML and DDL operations on version-enabled tables. All other sites in the multimaster group are nonwriter sites.

See also nonwriter site.



# Index

| Symbols                                 | auditing modifications  EnableVersioning history option, 4-44 |
|---|---|
| LT tables                               | history views (xxx HIST), 5-27                                |
| created for Workspace Manager           | auto_commit parameter, 1-9                                    |
| infrastructure, 1-12                    | autocommitting of operations, 1-9                             |
| getting name of, 4-60                   | date of minutes of epotations, 2 o                            |
| 3 3                                     | D   |
| A                                       | В   |
|   | base row, 1-8   |
| Add_Topo_Geometry_Layer procedure, 4-4  | BeginBulkLoading procedure, 4-13                              |
| AddAsParentWorkspace procedure, 4-5     | BeginDDL procedure, 4-15                                      |
| AddUserDefinedHint procedure, 4-7       | BeginResolve procedure, 4-16                                  |
| Advanced Queuing                        | bulk loading, 1-33  |
| and Workspace Manager events, 2-1       | BeginBulkLoading procedure, 4-13                              |
| ALL_MP_GRAPH_WORKSPACES view, 5-3       | CommitBulkLoading procedure, 4-18                             |
| ALL_MP_PARENT_WORKSPACES view, 5-4      | RollbackBulkLoading procedure, 4-109                          |
| ALL_REMOVED_WORKSPACES view, 5-4        |   |
| ALL_VERSION_HVIEW view, 5-5             | С   |
| ALL_WM_CONS_COLUMNS view, 5-6           | <u></u>   |
| ALL_WM_CONSTRAINT_VIOLATIONS view, 5-6  | ChangeWorkspaceType procedure, 4-17                           |
| ALL_WM_CONSTRAINTS view, 5-7            | child row, 1-8  |
| ALL_WM_IND_COLUMNS view, 5-7            | child workspace, 1-4  |
| ALL_WM_IND_EXPRESSIONS view, 5-8        | as alternative to creating savepoint, 1-6                     |
| ALL_WM_LOCKED_TABLES view, 5-8          | merging, 4-86   |
| ALL_WM_MODIFIED_TABLES view, 5-9        | refreshing, 4-94, 4-95  |
| ALL_WM_POLICIES view, 5-9               | removing, 4-100   |
| ALL_WM_RIC_INFO view, 5-9               | CommitBulkLoading procedure, 4-18                             |
| ALL_WM_TAB_TRIGGERS view, 5-10          | CommitDDL procedure, 4-21                                     |
| ALL_WM_VERSIONED_TABLES view, 5-12      | CommitResolve procedure, 4-22                                 |
| ALL_WM_VT_ERRORS view, 5-13             | compressing   |
| ALL_WORKSPACE_PRIVS view, 5-14          | workspaces, <i>4-23</i> , <i>4-27</i>                         |
| ALL_WORKSPACE_SAVEPOINTS view, 5-14     | compression (Workspace Manager)                               |
| ALL_WORKSPACES view, 5-15               | SetCompressWorkspace procedure, 4-117                         |
| ALLOW_CAPTURE_EVENTS system             | WM_COMPRESS_BATCH_SIZES view,                                 |
| parameter, 2-3                          | 5-23  |
| altering                                | WM_COMPRESSIBLE_TABLES view, 5-24                             |
| savepoint description, 4-8              | CompressWorkspace procedure, 4-23                             |
| version-enabled table to add valid time | CompressWorkspaceTree procedure, 4-27                         |
| support, 4-9                            | conflict management, 1-47, 4-103                              |
| workspace description, 4-12             | beginning resolution, 4-16                                    |
| AlterSavepoint procedure, 4-8           | committing resolution, 4-22                                   |
| AlterVersionedTable procedure, 4-9      | rolling back resolution, 4-111                                |
| AlterWorkspace procedure, 4-12          | showing conflicts, 4-118                                      |
| asynchronous notification for Workspace | conflict resolution   |
| Manager events, 2-6                     | example, 5-25   |



| conflict views (xxx_CONF), 5-25               | DBMS_WM package (continued)            |  |
|---|--|--|
| constraints maximum name length for Workspace | EnableVersioning, 4-42<br>Export, 4-45 |  |
|   |  |  |
| support with Workspace Manager, 1-36          | FindRICSet, 4-51                       |  |
| context (session), 1-15                       | FreezeWorkspace, 4-52                  |  |
| GetSessionInfo function, 4-61                 | GetBulkLoadVersion, 4-54               |  |
| context of current operation                  | GetConflictWorkspace, 4-56             |  |
| getting, 4-58                                 | GetDiffVersions, 4-56                  |  |
| continually refreshed workspaces, 1-10        | GetLockMode, 4-57                      |  |
| changing workspace type, 4-17                 | GetMultiWorkspaces, 4-57               |  |
| creating, 4-35                                | GetOpContext, 4-58                     |  |
| CopyForUpdate procedure, 4-31                 | GetOriginalDDL, 4-59                   |  |
| copying                                       | GetPhysicalTableName, 4-60             |  |
| workspace, 4-32                               | GetPrivs, 4-61                         |  |
| CopyWorkspace procedure, 4-32                 | GetSessionInfo, 4-61                   |  |
| CreateSavepoint procedure, 4-33               | GetSystemParameter, 4-63               |  |
| CreateWorkspace procedure, 4-34               | GetValidFrom, 4-63                     |  |
| creating                                      | GetValidTill, 4-64                     |  |
| savepoints, 4-33                              | GetVersion, 4-65                       |  |
| workspaces, 4-34                              | GetWMMetadataSpace, 4-65               |  |
| ·   | GetWorkspace, 4-66                     |  |
| D   | GotoDate, 4-66                         |  |
|   | GotoSavepoint, 4-68                    |  |
| DBA_REMOVED_WORKSPACES view, 5-17             | GotoWorkspace, 4-69                    |  |
| DBA_WM_SYS_PRIVS view, 5-17                   | GrantGraphPriv, 4-69                   |  |
| DBA_WM_VERSIONED_TABLES view, 5-17            | GrantPrivsOnPolicy, 4-71               |  |
| DBA_WM_VT_ERRORS view, 5-17                   | GrantSystemPriv, 4-72                  |  |
| DBA_WORKSPACE_PRIVS view, 5-18                | GrantWorkspacePriv, 4-73               |  |
| DBA_WORKSPACE_SAVEPOINTS view, 5-18           | Import, 4-75                           |  |
| DBA_WORKSPACE_SESSIONS view, 5-18             | Import_Schemas, 4-78                   |  |
| DBA_WORKSPACES view, 5-18                     | Initialize_After_Import, 4-80          |  |
| DBMS_WM package, 1-15                         | IsWorkspaceOccupied, 4-81              |  |
| Add_Topo_Geometry_Layer, 4-4                  | LockRows, 4-82                         |  |
| AddAsParentWorkspace, 4-5                     | MergeTable, 4-84                       |  |
| AddUserDefinedHint, 4-7                       | MergeWorkspace, 4-86                   |  |
| AlterSavepoint, 4-8                           | Move_Proc, 4-88                        |  |
| AlterVersionedTable, 4-9                      | PurgeTable, 4-89                       |  |
| AlterWorkspace, 4-12                          | RecoverAllMigratingTables, 4-90        |  |
| BeginBulkLoading, 4-13                        | RecoverFromDroppedUser, 4-91           |  |
| BeginDDL, 4-15                                | RecoverMigratingTable, 4-93            |  |
| BeginResolve, 4-16                            | RefreshTable, 4-94                     |  |
| ChangeWorkspaceType, 4-17                     | RefreshWorkspace, 4-95                 |  |
| CommitBulkLoading, 4-18                       | RemoveAsParentWorkspace, 4-96          |  |
| CommitDDL, 4-21                               | RemoveDeferredWorkspaces, 4-98         |  |
| CommitResolve, 4-22                           | RemoveUserDefinedHint, 4-99            |  |
| CompressWorkspace, 4-23                       | RemoveWorkspace, 4-99                  |  |
| CompressWorkspaceTree, 4-27                   | RemoveWorkspaceTree, 4-100             |  |
| CopyForUpdate, 4-31                           | RenameSavepoint, 4-102                 |  |
| CopyWorkspace, 4-32                           | RenameWorkspace, 4-102                 |  |
| CreateSavepoint, 4-33                         | ResolveConflicts, 4-103                |  |
| CreateWorkspace, 4-34                         | RevokeGraphPriv, 4-105                 |  |
| Delete_Topo_Geometry_Layer, 4-36              | RevokeSystemPriv, 4-107                |  |
| DeleteSavepoint, 4-37                         | RevokeWorkspacePriv, 4-108             |  |
| DisableVersioning, 4-39                       | RollbackBulkLoading, 4-109             |  |
| <u> </u>                                      |  |  |



| DBMS_WM package (continued)                | example   |
|--|---|
| RollbackDDL, 4-110                         | conflict resolution, 5-25                             |
| RollbackResolve, 4-111                     | using Workspace Manager (Oracle sample                |
| RollbackTable, 4-112                       | schemas), <i>1-52</i>                                 |
| RollbackToSP, 4-113                        | exclusive locks, 1-16, 4-121                          |
| RollbackWorkspace, 4-114                   | explicit savepoints, 1-5                              |
| SetCaptureEvent, 4-115                     | export considerations, 1-31                           |
| SetCompressWorkspace, 4-117                | Export procedure, 4-45                                |
| SetConflictWorkspace, 4-118                | Export_Schemas procedure, 4-48                        |
| SetDiffVersions, 4-119                     | · = ' '   |
| SetLockingOFF, 4-120                       | Г   |
| SetLockingON, 4-121                        | F   |
| SetMultiWorkspaces, 4-122                  | FindRICSet procedure, 4-51                            |
| SetSystemParameter, 4-123                  | foreign keys with version-enabled tables, <i>1-36</i> |
| SetTriggerEvents, 4-124                    | FreezeWorkspace procedure, 4-52                       |
| SetValidTime, 4-126                        | freezing  |
| SetValidTimeFilterOFF, 4-126               | · ·   |
| SetValidTimeFilterON, 4-127                | workspace changes, 1-8, 4-52                          |
| SetWMValidUpdateModeOFF, 4-128             |   |
| SetWMValidUpdateModeON, 4-128              | G   |
| SetWoOverwriteOFF, 4-129                   |   |
| SetWoOverwriteON, 4-130                    | GetBulkLoadVersion function, 4-54                     |
| SetWorkspaceLockModeOFF, 4-130             | GetConflictWorkspace function, 4-56                   |
| SetWorkspaceLockModeON, 4-131              | GetDiffVersions function, 4-56                        |
| UnfreezeWorkspace, 4-133                   | GetLockMode function, 4-57                            |
| UnlockRows, 4-134                          | GetMultiWorkspaces function, 4-57                     |
| UseDefaultValuesForNulls, 4-136            | GetOpContext function, 4-58                           |
| DDL (data definition language) operations  | GetOriginalDDL procedure, 4-59                        |
| requirements and restrictions, 1-34        | GetPhysicalTableName function, 4-60                   |
| Delete_Topo_Geometry_Layer procedure, 4-36 | GetPrivs function, 4-61                               |
|  | GetSessionInfo procedure, 4-61                        |
| DeleteSavepoint procedure, 4-37            | GetSystemParameter function, 4-63                     |
| deleting                                   | GetValidFrom function, 4-63                           |
| deferred workspace, 4-98                   | GetValidTill function, 4-64                           |
| savepoints, 4-37                           | GetVersion function, 4-65                             |
| workspace, 1-9, 4-99                       | GetWMMetadataSpace function, 4-65                     |
| difference views (xxx_DIFF), 5-26          | GetWorkspace function, 4-66                           |
| DisableVersioning procedure, 4-39          | GotoDate procedure, 4-66                              |
| disabling                                  | GotoSavepoint procedure, 4-68                         |
| workspace changes, 4-52                    | GotoWorkspace procedure, 4-69                         |
|  | grant option, 1-25                                    |
| E  | GrantGraphPriv procedure, 4-69                        |
|  | granting  |
| effective dating                           | Workspace Manager privileges                          |
| See valid time support                     | multiparent graph workspaces, 4-69                    |
| EnableVersioning procedure, 4-42           | OLS-related, 4-71                                     |
| event parameters, 2-2                      | system, 4-72  |
| events (Workspace Manager), 2-1            | workspace, 4-73                                       |
| ALLOW_CAPTURE_EVENTS system                | GrantPrivsOnPolicy procedure, 4-71                    |
| parameter, 2-3                             | GrantSystemPriv procedure, 4-72                       |
| asynchronous notification, 2-6             | GrantWorkspacePriv procedure, 4-73                    |
| capturing, 4-115                           | , , , , , ,   |
| event parameters, 2-2                      |   |
| list of events, 2-2                        |   |
| listening for, 2-6                         |   |
| WM_EVENTS_INFO view, 5-24                  |   |



| H   | LT tables created for Workspace Manager                          |  |
|---|--|--|
| hierarchy   | infrastructure, 1-12   |  |
| removing, 4-100   | getting name of _LT (physical) table, 4-60                       |  |
| workspaces, 1-4   |  |  |
| historical data, 1-13   | M  |  |
| history option  | ···  |  |
| EnableVersioning procedure, 4-42                                | materialized views   |  |
| history views (xxx_HIST), 5-27                                  | version management with, 1-41                                    |  |
|   | MergeTable procedure, 4-84                                       |  |
|   | MergeWorkspace procedure, 4-86                                   |  |
|   | merging  |  |
| implicit savepoints, 1-6  | table changes, 4-84  |  |
| import considerations, 1-31                                     | workspaces, 1-7, 4-86  |  |
| Import procedure, 4-75  | metadata space   |  |
| Import_Schemas procedure, 4-78                                  | getting, 4-65  |  |
| infrastructure for version-enabling of tables, <i>1-12</i>      | Move_Proc procedure, 4-88  |  |
| Initialize_After_Import procedure, 4-80                         | multilevel referential integrity constraints, 1-37               |  |
| invisible index supported on version-enabled table, <i>1-35</i> | multiparent workspaces, 1-11 multiworkspace views (xxx MW), 5-29 |  |
| IsWorkspaceOccupied function, 4-81                              | mulliworkspace views (xxx_ivivv), 5-29                           |  |
| 1   | N  |  |
| J   | name length of database objects                                  |  |
| join index  | maximums for Workspace Manager, 1-12                             |  |
| cannot be created or dropped on version-                        | nonsequenced update operations, 3-15                             |  |
| enabled table, 1-35   | null values  |  |
|   | using default values for, 4-136                                  |  |
| L   |  |  |
|   | 0  |  |
| LATEST savepoint, 1-6   |  |  |
| length of object names  | OE.WAREHOUSES table  |  |
| maximums for Workspace Manager, 1-12                            | Workspace Manager example, 1-52                                  |  |
| LOB columns with versioned tables, 4-31                         | OLS (Oracle Label Security)                                      |  |
| lock management, 1-16, 1-46                                     | DDL operations on version-enabled tables,                        |  |
| with DML operations on tables with                              | 1-35   |  |
| referential integrity constraints, 1-38                         | granting privileges related to, 4-71                             |  |
| lock mode   | operation context  |  |
| getting, 4-57   | getting, 4-58  |  |
| lock views (xxx_LOCK), 5-28                                     | operators for valid time support, 3-5                            |  |
| locking table rows, 4-82  | WM_CONTAINS, 3-6   |  |
| LockRows procedure, 4-82 locks                                  | WM_EQUALS, 3-7<br>WM_GREATERTHAN, 3-8                            |  |
| disabling, 4-120  | WM INTERSECTION, 3-8   |  |
| enabling, 4-121   | WM_LDIFF, 3-9  |  |
| exclusive, 1-16   | WM_LESTHAN, 3-10   |  |
| shared, <i>1-16</i>   | WM_EESSTHAN, 5 10<br>WM_MEETS, 3-11                              |  |
| version-exclusive, 1-16   | WM_OVERLAPS, 3-12  |  |
| workspace-exclusive, 1-16                                       | WM RDIFF, 3-12   |  |
| logging of modifications  | Oracle Label Security (OLS)                                      |  |
| EnableVersioning history option, 4-44                           | DDL operations on version-enabled tables,                        |  |
| history views (xxx_HIST), 5-27                                  | 1-35   |  |
| long transactions, 1-1  | granting privileges related to, 4-71                             |  |
|   | -  |  |



| Oracle sample schemas Workspace Manager example, 1-52 OWM_VERSION Workspace Manager version number, 5-24 | RenameSavepoint procedure, 4-102 RenameWorkspace procedure, 4-102 renaming savepoint, 4-102 workspace, 4-102 |
|--|--|
| Р  | reserved words and characters with Workspace<br>Manager, <i>1-42</i>   |
| parent row, 1-8  | ResolveConflicts procedure, 4-103  |
| parent workspace, 1-4  | resolving conflicts, 4-103   |
| conflicts with, 4-118  | beginning, 4-16  |
| partitioned index  | committing, 4-22   |
| cannot be created or dropped on version-   | rolling back, 4-111  |
| enabled table, 1-35  | RETURNING clause   |
| physical table name  | not supported for INSERT or UPDATE on  |
| and Workspace Manager infrastructure, 1-12   | version-enabled tables, 1-13   |
| getting, <i>4-60</i>   | reverse index  |
| privilege management, 1-46   | supported on version-enabled table, 1-35   |
| privileges   | RevokeGraphPriv procedure, 4-105 RevokeSystemPriv procedure, 4-107   |
| description, 1-24  | RevokeWorkspacePriv procedure, 4-107  RevokeWorkspacePriv procedure, 4-108                                   |
| getting, 4-61  | revoking privileges, 1-25, 4-107, 4-108  |
| grant option, 1-25   | multiparent graph workspaces, 4-105  |
| granted to PUBLIC user group, 1-15   | ROLE WM PRIVS view, 5-20   |
| granting, 4-72, 4-73   | RollbackBulkLoading procedure, 4-109   |
| multiparent graph workspaces, 4-69 OLS-related, 4-71   | RollbackDDL procedure, <i>4-110</i>  |
| managing, 1-24   | RollbackResolve procedure, 4-111   |
| revoking, 1-25, 4-107, 4-108   | RollbackTable procedure, 4-112   |
| multiparent graph workspaces, 4-105  | RollbackToSP procedure, 4-113  |
| viewing users having Workspace Manager   | RollbackWorkspace procedure, 4-114   |
| system-level privileges, 5-17  | rolling back   |
| PurgeTable procedure, 4-89   | changes in a table, 4-112  |
| Talgorable procedure, 7 CC   | workspace changes, 1-7, 4-114  |
| П  | workspaces to savepoint, 4-113   |
| R  | row versions   |
| RecoverAllMigratingTables procedure, 4-90  | creation of, 1-13  |
| RecoverFromDroppedUser procedure, 4-91   | row-level security (VPD)   |
| RecoverMigratingTable procedure, 4-93  | Workspace Manager considerations, 1-40   |
| referential integrity constraints  | rows   |
| finding affected tables, 4-51  | locking, 4-82  |
| lock management with DML operations, 1-38  | unlocking, 4-134   |
| referential integrity support, 1-36  | rule-based subscription for Workspace Manager  |
| multilevel constraints, 1-37   | events, 2-5  |
| refreshing   |  |
| tables, 4-94   | S  |
| workspaces, 4-95   | <del></del>  |
| RefreshTable procedure, 4-94   | sample schemas   |
| RefreshWorkspace procedure, 4-95   | Workspace Manager example, 1-52  |
| removable savepoints, 1-6  | savepoint management, 1-46   |
| RemoveAsParentWorkspace procedure, 4-96  | savepoints, 1-3  |
| RemoveDeferredWorkspaces procedure, 4-98   | altering description of, 4-8   |
| RemoveUserDefinedHint procedure, 4-99  | as alternative to creating child workspaces,   |
| RemoveWorkspace procedure, 4-99  | 1-6  |
| RemoveWorkspaceTree procedure, 4-100   | creating, 4-33   |
| removing deferred workspaces, 4-98   | deleting, 4-37   |
| removing workspaces, 1-9, 4-99   | explicit, 1-5  |



| savepoints (continued) going to, 4-68 implicit, 1-6 removable, 1-6 renaming, 4-102 rolling back to, 4-113 sequenced delete operations, 3-15 disabling, 4-128   | table name (continued) getting physical table name, 4-60 maximum length for Workspace Manager, 1-12 table synonyms, 1-40 topologies version management with, 1-41 topology geometry layer  |
|--|--|
| enabling, 4-128 sequenced update operations, 3-14 disabling, 4-128 enabling, 4-128 session context, 1-15 GetSessionInfo function, 4-61   | adding, 4-4 deleting, 4-36 trigger events setting, 4-124 triggers on version-enabled tables, 1-40  |
| SET NULL constraints not supported for version-enabled tables, 1-40  | U  |
| SetCaptureEvent procedure, 4-115 SetCompressWorkspace procedure, 4-117 SetConflictWorkspace procedure, 4-118 SetDiffVersions procedure, 4-119 SetLockingOFF procedure, 4-120 SetLockingON procedure, 4-121 SetMultiWorkspaces procedure, 4-122 SetSystemParameter procedure, 4-123 SetTriggerEvents procedure, 4-124 SetValidTime procedure, 4-126 SetValidTimeFilterOFF procedure, 4-127 SetWMValidUpdateModeOFF procedure, 4-128 SetWMValidUpdateModeOFF procedure, 4-128 SetWoOverwriteOFF procedure, 4-129 SetWoOverwriteOFF procedure, 4-130 SetWorkspaceLockModeOFF procedure, 4-130 SetWorkspaceLockModeOFF procedure, 4-131 shared locks, 1-16, 4-121 skeleton tables, 1-34 spatial topologies version management with, 1-41 subscription (rule-based) for Workspace Manager events, 2-5 synonyms support for, 1-40 system parameters for Workspace Manager, 1-25 shown in WM_INSTALLATION view, 5-24 system privileges, 4-72 viewing users having Workspace Manager system-level privileges, 5-17 | UnfreezeWorkspace procedure, 4-133 unfreezing workspaces, 1-8, 4-133 unique constraints support with Workspace Manager, 1-39 unlocking table rows, 4-134 UnlockRows procedure, 4-134 UseDefaultValuesForNulls procedure, 4-136 USER_MP_GRAPH_WORKSPACES view, 5-20 USER_MP_PARENT_WORKSPACES view, 5-20 USER_MP_CONS_COLUMNS view, 5-21 USER_WM_CONS_COLUMNS view, 5-21 USER_WM_IND_COLUMNS view, 5-21 USER_WM_IND_EXPRESSIONS view, 5-21 USER_WM_MODIFIED_TABLES view, 5-21 USER_WM_MODIFIED_TABLES view, 5-21 USER_WM_POLICIES view, 5-21 USER_WM_PRIVS view, 5-22 USER_WM_TAB_TRIGGERS view, 5-22 USER_WM_VERSIONED_TABLES view, 5-22 USER_WM_VT_ERRORS view, 5-23 USER_WORKSPACE_PRIVS view, 5-23 USER_WORKSPACE_SAVEPOINTS view, 5-23 USER_WORKSPACES view, 5-23 user-defined hints adding, 4-7 removing, 4-126 |
|  | setting, 4-127   |
| table management, 1-43 table name and Workspace Manager infrastructure, 1-12   | valid time support, 3-1 altering version-enabled table to add valid time support, 4-9  |

| Workspace Manager (OWM_VERSION), 5-24  version-enabled tables definition, 1-3 maximum name length for Workspace Manager, 1-12 version-exclusive locks, 1-16 versioning disabling, 4-39 enabling, 4-42 infrastructure created for, 1-12 VIEW_WO_OVERWRITE mode disabling, 4-130 virtual private databases with Workspace Manager, 1-40 VPD (virtual private database) with Workspace Manager, 1-40  WM_ADMIN_ROLE role, 1-25 WM_COMPRESS_IBATCH_SIZES view, 5-24 WM_CONTAINS operator, 3-6 WM_EVENTS_INFO view, 5-24 WM_INSTALLATION view, 5-24 WM_INSTALLATION view, 5-24 WM_INSTALLATION view, 5-24 WM_INSTALLATION view, 5-24 WMSYS schema and user, 1-15 workspace lock mode disabling, 4-130 workspace lock mode disabling, 4-130 workspace Manager metadata space getting, 4-65 workspace exclusive locks, 1-16 workspace exclusive locks, 1-16 workspaces altering description of, 4-12 changing type, 4-17 changing type, 4-17 compressing, 4-23, 4-27 continually refreshed, 1-10, 4-17, 4-35 copying, 4-32 creating, 4-34 freezing, 1-8 management of, 1-3, 1-44 merging, 1-7 multiparent, 1-11 renaming, 4-102 rolling back, 1-7 unfreezing, 1-8, 4-133  | valid time support (continued)        | WM_LDIFF operator, 3-9                     |
|--|---------------------------------------|--|
| version number  Workspace Manager (OWM_VERSION),  5-24  version-enabled tables  definition, 1-3  maximum name length for Workspace  Manager, 1-12  version-exclusive locks, 1-16  versioning  disabling, 4-39  enabling, 4-42  infrastructure created for, 1-12  VIEW_WO_OVERWRITE mode  disabling, 4-130  virtual private databases  with Workspace Manager, 1-40  VPD (virtual private database)  with Workspace Manager, 1-40  WM_ADMIN_ROLE role, 1-25  WM_COMPRESS_BATCH_SIZES view, 5-23  WM_COMPRESS_IBLE_TABLES view, 5-24  WM_GORATERTHAN operator, 3-8  WM_INSTALLATION view, 5-24  WM_OONTAINS operator, 3-12  WMR_OVERLAPS operator, 3-12  WMR_OVERLAPS operator, 3-12  WMR_OVERLAPS operator, 3-12  WMR_OVERLAPS operator, 3-12  WMR_DIFF operator, 3-12  WMSYS schema and user, 1-15  workspace lock mode disabling, 4-130  enabling, 4-130  workspace Manager metadata space getting, 4-65  workspace Manager version getting, 4-65  workspace-exclusive locks, 1-16  workspaces altering description of, 4-12 changing type, 4-17 child  as alternative to creating savepoints, 1-6 compressing, 4-23, 4-27 continually refreshed, 1-10, 4-17, 4-35 copying, 4-32 creating, 4-34 freezing, 1-3, 4-52 getting, 4-66 going to, 4-69 poing to, 4-61 point and to the first operator, 3-12 point and user, 1-15 point and user, 1-10 point and u | operators, 3-5                        | WM_LESSTHAN operator, 3-10                 |
| Workspace Manager (OWM_VERSION), 5-24  version-enabled tables definition, 1-3 maximum name length for Workspace Manager, 1-12 version-exclusive locks, 1-16 versioning disabling, 4-39 enabling, 4-42 infrastructure created for, 1-12 VIEW_WO_OVERWRITE mode disabling, 4-130 virtual private databases with Workspace Manager, 1-40 VPD (virtual private database) with Workspace Manager, 1-40  WM_ADMIN_ROLE role, 1-25 WM_COMPRESS_IBATCH_SIZES view, 5-24 WM_CONTAINS operator, 3-6 WM_EVENTS_INFO view, 5-24 WM_INSTALLATION view, 5-24 WM_INSTALLATION view, 5-24 WM_INSTALLATION view, 5-24 WM_INSTALLATION view, 5-24 WMSYS schema and user, 1-15 workspace lock mode disabling, 4-130 workspace lock mode disabling, 4-130 workspace Manager metadata space getting, 4-65 workspace exclusive locks, 1-16 workspace exclusive locks, 1-16 workspaces altering description of, 4-12 changing type, 4-17 changing type, 4-17 compressing, 4-23, 4-27 continually refreshed, 1-10, 4-17, 4-35 copying, 4-32 creating, 4-34 freezing, 1-8 management of, 1-3, 1-44 merging, 1-7 multiparent, 1-11 renaming, 4-102 rolling back, 1-7 unfreezing, 1-8, 4-133  | setting valid time for session, 4-126 | WM_MEETS operator, 3-11                    |
| version-enabled tables definition, 1-3 maximum name length for Workspace Manager, 1-12 version-exclusive locks, 1-16 wersioning disabling, 4-39 enabling, 4-42 infrastructure created for, 1-12 versioning disabling, 4-130 virtual private databases with Workspace Manager, 1-40 VPD (virtual private database) with Workspace Manager, 1-40  WM_ADMIN_ROLE role, 1-25 WM_COMPRESSIBLE_TABLES view, 5-24 WM_CONTAINS operator, 3-6 WM_EVENTS_INFO view, 5-24 WM_INSTALLATION view, 5-24 WM_INSTALLATION view, 5-24 WM_INSTALLATION view, 5-24 WM_INSTALLATION view, 5-24 Workspace lock mode disabling, 4-130 workspace lock mode disabling, 4-130 workspace Manager metadata space getting, 4-65 workspace Manager version getting, 4-65 workspace exclusive locks, 1-16 workspace Manager version getting, 4-65 workspace-exclusive locks, 1-16 workspace Manager version getting, 4-65 workspace Manager version getting, 4-66 going to, 4-17 management of, 1-3, 1-44 merging, 1-7 multiparent, 1-11 renaming, 4-102 rolling back, 1-7 unfreezing, 1-8, 4-133  | version number                        | WM_OVERLAPS operator, 3-12                 |
| version-enabled tables definition, 1-3 maximum name length for Workspace Manager, 1-12 version-exclusive locks, 1-16 versioning disabling, 4-39 enabling, 4-42 infrastructure created for, 1-12 VIEW_WO_OVERWRITE mode disabling, 4-130 virtual private databases with Workspace Manager, 1-40 VPD (virtual private database) with Workspace Manager, 1-40  WM_ADMIN_ROLE role, 1-25 WM_COMPRESS_BATCH_SIZES view, 5-24 WM_CONTAINS operator, 3-6 WM_EQUALS operator, 3-7 WM_EVENTS_INFO view, 5-24 WM_INSTALLATION view, 5-24 WM_INSTALLATION view, 5-24 WM_INSTALLATION view, 5-24 WM_INSTALLATION view, 5-24 Wasspace lock mode disabling, 4-130 enabling, 4-131 Workspace Manager metadata space getting, 4-65 Workspace Manager version getting, 4-65 workspace-exclusive locks, 1-16 workspace-exclusive locks, 1-16 workspace-exclusive locks, 1-16 workspace-exclusive locks, 1-16 workspace Manager version getting, 4-65 workspace-exclusive locks, 1-16 workspace Manager version getting, 4-65 workspace-exclusive ordinal space getting, 4-65 workspace Manager version getting, 4-65 workspace-exclusive ordinal space getting, 4-65 workspace Manager version getting, 4-65 workspace Manager getting, 4-65 workspace alternative ocreating savepoints, 1-6 compressing, 4-22 compressing, 4-22 compressing, 4-23, 4-27 continually refreshed, 1-10, 4-17, 4-35 copying, 4-32 creating, 4-34 freezing, 1-8, 4-52 getting, 4-66 going to, 4-69 hierarchy, 1-4 management of, 1-3, 1-44 merging, 1-7 multiparent, 1-11 renaming, 4-102 rolling back, 1-7 unfreezing, 1-8, 4-133   | Workspace Manager (OWM_VERSION),      | WM_RDIFF operator, 3-12                    |
| definition, 1-3 maximum name length for Workspace Manager, 1-12 version-exclusive locks, 1-16 versioning disabling, 4-39 enabling, 4-42 infrastructure created for, 1-12 VIEW_WO_OVERWRITE mode disabling, 4-130 virtual private databases with Workspace Manager, 1-40 VPD (virtual private database) with Workspace Manager, 1-40  WM_ADMIN_ROLE role, 1-25 WM_COMPRESS_BATCH_SIZES view, 5-24 WM_CONTAINS operator, 3-6 WM_EQUALS operator, 3-7 WM_EVENTS_INFO view, 5-24 WM_INSTALLATION view, 5-24 Wassanger metadata space getting, 4-130 workspace Manager version getting, 4-65 workspace-exclusive locks, 1-16 workspace-exclusive lockering alternative or creating 4-12 compressing, 4-23, 4-27 continu | 5-24                                  | WMSYS schema and user, 1-15                |
| maximum name length for Workspace     Manager, 1-12 version-exclusive locks, 1-16 versioning     disabling, 4-39     enabling, 4-42     infrastructure created for, 1-12 VIEW_WO_OVERWRITE mode     disabling, 4-130 virtual private databases     with Workspace Manager, 1-40 VPD (virtual private database)     with Workspace Manager, 1-40  WM_ADMIN_ROLE role, 1-25 WM_COMPRESS_BATCH_SIZES view, 5-23 WM_COMPRESS_BATCH_SIZES view, 5-24 WM_CONTAINS operator, 3-6 WM_EQUALS operator, 3-7 WM_EVENTS_INFO view, 5-24 WM_INSTALLATION view, 5-24 WM_INSTALLATION view, 5-24 Werspace Manager metadata space getting, 4-65 Workspace Manager version getting, 4-66 workspace Manager version getting, 4-6 | version-enabled tables                | workspace lock mode                        |
| Workspace Manager metadata space getting, 4-65 versioning disabling, 4-39 enabling, 4-42 infrastructure created for, 1-12 VIEW_WO_OVERWRITE mode disabling, 4-129 enabling, 4-130 virtual private databases with Workspace Manager, 1-40 VPD (virtual private database) with Workspace Manager, 1-40  WM_ADMIN_ROLE role, 1-25 WM_COMPRESS_BATCH_SIZES view, 5-24 WM_CONTAINS operator, 3-6 WM_GREATERTHAN operator, 3-8 WM_INSTALLATION view, 5-24 WM_INSTALLATION view, 5-24 Workspace Manager version getting, 4-65 workspace Manager version getting, 4-65 workspace exclusive locks, 1-16 workspace Sattering description of, 4-12 changing type, 4-17 child as alternative to creating savepoints, 1-6 compressing, 4-23, 4-27 continually refreshed, 1-10, 4-17, 4-35 copying, 4-32 creating, 4-34 freezing, 1-8, 4-52 getting, 4-66 going to, 4-69 hierarchy, 1-4 management of, 1-3, 1-44 merging, 1-7 multiparent, 1-11 renaming, 4-102 rolling back, 1-7 unfreezing, 1-8, 4-133   | definition, 1-3                       | disabling, 4-130                           |
| version-exclusive locks, 1-16 versioning disabling, 4-39 enabling, 4-42 infrastructure created for, 1-12 VIEW_WO_OVERWRITE mode disabling, 4-129 enabling, 4-130 virtual private databases with Workspace Manager, 1-40 VPD (virtual private database) with Workspace Manager, 1-40  WM_ADMIN_ROLE role, 1-25 WM_COMPRESS_BATCH_SIZES view, 5-24 WM_CONTAINS operator, 3-6 WM_GREATERTHAN operator, 3-8 WM_INSTALLATION view, 5-24 WM_INSTALLATION view, 5-24 Workspace Manager version getting, 4-65 Workspace Manager version getting, 4-65 Workspace Manager version getting, 4-65 workspace-exclusive locks, 1-16 workspac | maximum name length for Workspace     | enabling, <i>4-131</i>                     |
| versioning disabling, 4-39 enabling, 4-42 infrastructure created for, 1-12 VIEW_WO_OVERWRITE mode disabling, 4-129 enabling, 4-130 virtual private databases with Workspace Manager, 1-40 VPD (virtual private database) with Workspace Manager, 1-40 VPD (virtual private database) with Workspace Manager, 1-40  WM_ADMIN_ROLE role, 1-25 WM_COMPRESS_BATCH_SIZES view, 5-23 WM_CONTAINS operator, 3-6 WM_EQUALS operator, 3-7 WM_EVENTS_INFO view, 5-24 WM_GREATERTHAN operator, 3-8 WM_INSTALLATION view, 5-24 WM_INSTALLATION view, 5-24 Workspace Manager version getting, 4-65 workspace Manager altering description of, 4-12 changing type, 4-17 child as alternative to creating savepoints, 1-6 compressing, 4-23, 4-27 continually refreshed, 1-10, 4-17, 4-35 copying, 4-32 creating, 4-34 freezing, 1-8, 4-52 getting, 4-66 going to, 4-69 hierarchy, 1-4 merging, 1-7 multiparent, 1-11 renaming, 4-102 rollid  | Manager, 1-12                         | Workspace Manager metadata space           |
| disabling, 4-39 enabling, 4-42 infrastructure created for, 1-12 VIEW_WO_OVERWRITE mode disabling, 4-129 enabling, 4-130 virtual private databases with Workspace Manager, 1-40 VPD (virtual private database) with Workspace Manager, 1-40  VPD (virtual private database) with Workspace Manager, 1-40  WM_ADMIN_ROLE role, 1-25 WM_COMPRESS_BATCH_SIZES view, 5-23 WM_COMPRESSIBLE_TABLES view, 5-24 WM_CONTAINS operator, 3-6 WM_EQUALS operator, 3-7 WM_EVENTS_INFO view, 5-24 WM_GREATERTHAN operator, 3-8 WM_INSTALLATION view, 5-24 WM_INSTALLATION view, 5-24 WM_INSTALLATION view, 5-24 Workspace exclusive locks, 1-16 workspace-exclusive locks, 1-16 workspaces altering description of, 4-12 changing type, 4-17 child as alternative to creating savepoints, 1-6 compressing, 4-23, 4-27 continually refreshed, 1-10, 4-17, 4-35 copying, 4-32 creating, 4-66 going to, 4-69 hierarchy, 1-4 management of, 1-3, 1-44 management of, 1-3, 1-44 management of, 1-3, 1-44 merging, 1-7 multiparent, 1-11 renaming, 4-102 rolling back, 1-7 unfreezing, 1-8, 4-133   | version-exclusive locks, 1-16         | getting, 4-65                              |
| enabling, 4-42 infrastructure created for, 1-12  VIEW_WO_OVERWRITE mode     disabling, 4-129     enabling, 4-130  virtual private databases     with Workspace Manager, 1-40  VPD (virtual private database)     with Workspace Manager, 1-40  VPD (virtual private database)     with Workspace Manager, 1-40  WM_ADMIN_ROLE role, 1-25  WM_COMPRESS_BATCH_SIZES view, 5-23  WM_COMPRESSIBLE_TABLES view, 5-24  WM_CONTAINS operator, 3-6  WM_EQUALS operator, 3-7  WM_EVENTS_INFO view, 5-24  WM_GREATERTHAN operator, 3-8  WM_INSTALLATION view, 5-24  workspace-exclusive locks, 1-16  workspace-exclusive locks, 1-12  changing type, 4-17  child  as alternative to creating savepoints, 1-6  compressing, 4-23, 4-27  continually refreshed, 1-10, 4-17, 4-35  copying, 4-32  creating, 4-34  freezing, 1-8, 4-52  getting, 4-66  going to, 4-69  hierarchy, 1-4  management of, 1-3, 1-44  merging, 1-7  multiparent, 1-11  renaming, 4-102  rolling back, 1-7  unfreezing, 1-8, 4-133  | versioning                            | Workspace Manager version                  |
| infrastructure created for, 1-12  VIEW_WO_OVERWRITE mode     disabling, 4-129     enabling, 4-130  virtual private databases     with Workspace Manager, 1-40  VPD (virtual private database)     with Workspace Manager, 1-40  VPD (virtual private database)     with Workspace Manager, 1-40  WM_ADMIN_ROLE role, 1-25  WM_COMPRESS_BATCH_SIZES view, 5-23  WM_COMPRESSIBLE_TABLES view, 5-24  WM_CONTAINS operator, 3-6  WM_EQUALS operator, 3-7  WM_EVENTS_INFO view, 5-24  WM_GREATERTHAN operator, 3-8  WM_INSTALLATION view, 5-24  WM_INSTALLATION view, 5-24  Workspaces  altering description of, 4-12  changing type, 4-17  child  as alternative to creating savepoints, 1-6  compressing, 4-23, 4-27  continually refreshed, 1-10, 4-17, 4-35  copying, 4-32  creating, 4-34  freezing, 1-8, 4-52  getting, 4-66  going to, 4-69  hierarchy, 1-4  management of, 1-3, 1-44  merging, 1-7  multiparent, 1-11  renaming, 4-102  rolling back, 1-7  unfreezing, 1-8, 4-133   | disabling, 4-39                       | getting, 4-65                              |
| VIEW_WO_OVERWRITE mode disabling, 4-129 enabling, 4-130 virtual private databases with Workspace Manager, 1-40 VPD (virtual private database) with Workspace Manager, 1-40  VPD (virtual private database) with Workspace Manager, 1-40  W  W  WM_ADMIN_ROLE role, 1-25 WM_COMPRESS_BATCH_SIZES view, 5-23 WM_COMPRESSIBLE_TABLES view, 5-24 WM_CONTAINS operator, 3-6 WM_EQUALS operator, 3-7 WM_EVENTS_INFO view, 5-24 WM_GREATERTHAN operator, 3-8 WM_INSTALLATION view, 5-24 WM_INSTALLATION view, 5-24  was altering description of, 4-12 changing type, 4-17 child as alternative to creating savepoints, 1-6 compressing, 4-23, 4-27 continually refreshed, 1-10, 4-17, 4-35 copying, 4-32 creating, 4-34 freezing, 1-8, 4-52 getting, 4-66 going to, 4-69 hierarchy, 1-4 management of, 1-3, 1-44 merging, 1-7 multiparent, 1-11 renaming, 4-102 rolling back, 1-7 unfreezing, 1-8, 4-133  | enabling, 4-42                        | workspace-exclusive locks, 1-16            |
| disabling, 4-129 enabling, 4-130 virtual private databases with Workspace Manager, 1-40 VPD (virtual private database) with Workspace Manager, 1-40  VPD (virtual private database) with Workspace Manager, 1-40  W  W  W  MADMIN_ROLE role, 1-25 WM_COMPRESS_BATCH_SIZES view, 5-23 WM_COMPRESSIBLE_TABLES view, 5-24 WM_CONTAINS operator, 3-6 WM_EQUALS operator, 3-7 WM_EVENTS_INFO view, 5-24 WM_GREATERTHAN operator, 3-8 WM_INSTALLATION view, 5-24  WM_INSTALLATION view, 5-24  changing type, 4-17 child as alternative to creating savepoints, 1-6 compressing, 4-23, 4-27 continually refreshed, 1-10, 4-17, 4-35 copying, 4-32 creating, 4-34 freezing, 1-8, 4-52 getting, 4-66 going to, 4-69 hierarchy, 1-4 management of, 1-3, 1-44 merging, 1-7 multiparent, 1-11 renaming, 4-102 rolling back, 1-7 unfreezing, 1-8, 4-133   | infrastructure created for, 1-12      | workspaces                                 |
| enabling, 4-130 virtual private databases with Workspace Manager, 1-40 VPD (virtual private database) with Workspace Manager, 1-40  VPD (virtual private database) with Workspace Manager, 1-40  W  W  WM_ADMIN_ROLE role, 1-25 WM_COMPRESS_BATCH_SIZES view, 5-23 WM_COMPRESSIBLE_TABLES view, 5-24 WM_CONTAINS operator, 3-6 WM_EQUALS operator, 3-7 WM_EVENTS_INFO view, 5-24 WM_GREATERTHAN operator, 3-8 WM_INSTALLATION view, 5-24  with Workspace Manager, 1-40 compressing, 4-23, 4-27 continually refreshed, 1-10, 4-17, 4-35 copying, 4-32 creating, 4-34 freezing, 1-8, 4-52 getting, 4-66 going to, 4-69 hierarchy, 1-4 management of, 1-3, 1-44 merging, 1-7 multiparent, 1-11 renaming, 4-102 rolling back, 1-7 unfreezing, 1-8, 4-133   | VIEW_WO_OVERWRITE mode                | altering description of, 4-12              |
| virtual private databases with Workspace Manager, 1-40  VPD (virtual private database) with Workspace Manager, 1-40  VPD (virtual private database) with Workspace Manager, 1-40  W  W  WM_ADMIN_ROLE role, 1-25 WM_COMPRESS_BATCH_SIZES view, 5-23 WM_COMPRESSIBLE_TABLES view, 5-24 WM_CONTAINS operator, 3-6 WM_EQUALS operator, 3-7 WM_EVENTS_INFO view, 5-24 WM_GREATERTHAN operator, 3-8 WM_INSTALLATION view, 5-24  WM_INSTALLATION view, 5-24  with Workspace Manager, 1-40  compressing, 4-23, 4-27 continually refreshed, 1-10, 4-17, 4-35 copying, 4-32 creating, 4-32 getting, 4-66 going to, 4-69 hierarchy, 1-4 management of, 1-3, 1-44 merging, 1-7 multiparent, 1-11 renaming, 4-102 rolling back, 1-7 unfreezing, 1-8, 4-133   | disabling, 4-129                      | changing type, 4-17                        |
| with Workspace Manager, 1-40  VPD (virtual private database) with Workspace Manager, 1-40  W  W  MADMIN_ROLE role, 1-25 WM_COMPRESS_BATCH_SIZES view, 5-23 WM_COMPRESSIBLE_TABLES view, 5-24  WM_CONTAINS operator, 3-6  WM_EQUALS operator, 3-7 WM_EVENTS_INFO view, 5-24 WM_INSTALLATION view, 5-24  WM_INSTALLATION view, 5-24  Compressing, 4-23, 4-27 Continually refreshed, 1-10, 4-17, 4-35 Copying, 4-32 Creating, 4-34 freezing, 1-8, 4-52 getting, 4-66 going to, 4-69 hierarchy, 1-4 management of, 1-3, 1-44 merging, 1-7 multiparent, 1-11 renaming, 4-102 rolling back, 1-7 unfreezing, 1-8, 4-133   | enabling, <i>4-130</i>                | child                                      |
| VPD (virtual private database) with Workspace Manager, 1-40  W  MADMIN_ROLE role, 1-25 WM_COMPRESS_BATCH_SIZES view, 5-23 WM_CONTAINS operator, 3-6 WM_EQUALS operator, 3-7 WM_EVENTS_INFO view, 5-24 WM_GREATERTHAN operator, 3-8 WM_INSTALLATION view, 5-24 WM_INSTALLATION view, 5-24  Continually refreshed, 1-10, 4-17, 4-35 copying, 4-32 creating, 4-34 freezing, 1-8, 4-52 getting, 4-66 going to, 4-69 hierarchy, 1-4 management of, 1-3, 1-44 merging, 1-7 multiparent, 1-11 renaming, 4-102 rolling back, 1-7 unfreezing, 1-8, 4-133  | virtual private databases             | as alternative to creating savepoints, 1-6 |
| with Workspace Manager, 1-40  Copying, 4-32  Creating, 4-34  freezing, 1-8, 4-52  getting, 4-66  WM_ADMIN_ROLE role, 1-25  WM_COMPRESS_BATCH_SIZES view, 5-23  WM_COMPRESSIBLE_TABLES view, 5-24  WM_CONTAINS operator, 3-6  WM_EQUALS operator, 3-7  WM_EVENTS_INFO view, 5-24  WM_GREATERTHAN operator, 3-8  WM_INSTALLATION view, 5-24  Copying, 4-32  Creating, 4-32  getting, 4-66  going to, 4-69  hierarchy, 1-4  management of, 1-3, 1-44  merging, 1-7  multiparent, 1-11  renaming, 4-102  rolling back, 1-7  unfreezing, 1-8, 4-133   | with Workspace Manager, 1-40          | compressing, 4-23, 4-27                    |
| Creating, 4-34 freezing, 1-8, 4-52 getting, 4-66 WM_ADMIN_ROLE role, 1-25 WM_COMPRESS_BATCH_SIZES view, 5-23 WM_COMPRESSIBLE_TABLES view, 5-24 WM_CONTAINS operator, 3-6 WM_EQUALS operator, 3-7 WM_EVENTS_INFO view, 5-24 WM_GREATERTHAN operator, 3-8 WM_INSTALLATION view, 5-24  Creating, 4-34 freezing, 1-8, 4-52 getting, 4-66 going to, 4-69 hierarchy, 1-4 management of, 1-3, 1-44 merging, 1-7 multiparent, 1-11 renaming, 4-102 rolling back, 1-7 unfreezing, 1-8, 4-133  | VPD (virtual private database)        | continually refreshed, 1-10, 4-17, 4-35    |
| WM_ADMIN_ROLE role, 1-25 WM_COMPRESS_BATCH_SIZES view, 5-23 WM_COMPRESSIBLE_TABLES view, 5-24 WM_CONTAINS operator, 3-6 WM_EQUALS operator, 3-7 WM_EVENTS_INFO view, 5-24 WM_GREATERTHAN operator, 3-8 WM_INSTALLATION view, 5-24  freezing, 1-8, 4-52 getting, 4-66 going to, 4-69 hierarchy, 1-4 management of, 1-3, 1-44 merging, 1-7 multiparent, 1-11 renaming, 4-102 rolling back, 1-7 unfreezing, 1-8, 4-133  | with Workspace Manager, 1-40          | copying, <i>4-32</i>                       |
| getting, 4-66  WM_ADMIN_ROLE role, 1-25  WM_COMPRESS_BATCH_SIZES view, 5-23  WM_COMPRESSIBLE_TABLES view, 5-24  WM_CONTAINS operator, 3-6  WM_EQUALS operator, 3-7  WM_EVENTS_INFO view, 5-24  WM_GREATERTHAN operator, 3-8  WM_INSTALLATION view, 5-24  getting, 4-66  going to, 4-69  hierarchy, 1-4  management of, 1-3, 1-44  merging, 1-7  multiparent, 1-11  renaming, 4-102  rolling back, 1-7  unfreezing, 1-8, 4-133  |                                       | creating, 4-34                             |
| WM_ADMIN_ROLE role, 1-25  WM_COMPRESS_BATCH_SIZES view, 5-23  WM_COMPRESSIBLE_TABLES view, 5-24  WM_CONTAINS operator, 3-6  WM_EQUALS operator, 3-7  WM_EVENTS_INFO view, 5-24  WM_GREATERTHAN operator, 3-8  WM_INSTALLATION view, 5-24  WM_INSTALLATION view, 5-24  getting, 4-66 going to, 4-69 hierarchy, 1-4 management of, 1-3, 1-44 merging, 1-7 multiparent, 1-11 renaming, 4-102 rolling back, 1-7 unfreezing, 1-8, 4-133   | \//                                   | freezing, 1-8, 4-52                        |
| WM_COMPRESS_BATCH_SIZES view, 5-23  WM_COMPRESSIBLE_TABLES view, 5-24  WM_CONTAINS operator, 3-6  WM_EQUALS operator, 3-7  WM_EVENTS_INFO view, 5-24  WM_GREATERTHAN operator, 3-8  WM_INSTALLATION view, 5-24  hierarchy, 1-4  management of, 1-3, 1-44  merging, 1-7  multiparent, 1-11  renaming, 4-102  rolling back, 1-7  unfreezing, 1-8, 4-133  |                                       | getting, 4-66                              |
| WM_COMPRESSIBLE_TABLES view, 5-24  WM_CONTAINS operator, 3-6  WM_EQUALS operator, 3-7  WM_EVENTS_INFO view, 5-24  WM_GREATERTHAN operator, 3-8  WM_INSTALLATION view, 5-24  management of, 1-3, 1-44  merging, 1-7  multiparent, 1-11  renaming, 4-102  rolling back, 1-7  unfreezing, 1-8, 4-133  | WM_ADMIN_ROLE role, 1-25              |  |
| WM_CONTAINS operator, 3-6  WM_EQUALS operator, 3-7  WM_EVENTS_INFO view, 5-24  WM_GREATERTHAN operator, 3-8  WM_INSTALLATION view, 5-24  merging, 1-7  multiparent, 1-11  renaming, 4-102  rolling back, 1-7  unfreezing, 1-8, 4-133   | WM_COMPRESS_BATCH_SIZES view, 5-23    | •  |
| WM_EQUALS operator, 3-7 multiparent, 1-11 WM_EVENTS_INFO view, 5-24 renaming, 4-102 WM_GREATERTHAN operator, 3-8 rolling back, 1-7 WM_INSTALLATION view, 5-24 unfreezing, 1-8, 4-133   | WM_COMPRESSIBLE_TABLES view, 5-24     |  |
| WM_EVENTS_INFO view, 5-24  WM_GREATERTHAN operator, 3-8  WM_INSTALLATION view, 5-24  renaming, 4-102  rolling back, 1-7  unfreezing, 1-8, 4-133  | WM_CONTAINS operator, 3-6             |  |
| WM_GREATERTHAN operator, 3-8 rolling back, 1-7 wm_INSTALLATION view, 5-24 unfreezing, 1-8, 4-133   | WM_EQUALS operator, 3-7               |  |
| WM_INSTALLATION view, 5-24 unfreezing, 1-8, 4-133  | WM_EVENTS_INFO view, 5-24             |  |
|  | WM_GREATERTHAN operator, 3-8          |  |
| WM_INTERSECTION operator, 3-8  | WM_INSTALLATION view, 5-24            | unfreezing, 1-8, 4-133                     |
|  | WM_INTERSECTION operator, 3-8         |  |

