Oracle® VM Server for SPARC 3.6 Security Guide



Oracle VM Server for SPARC 3.6 Security Guide

Part No: E93619

Copyright © 2007, 2021, Oracle and/or its affiliates.

License Restrictions Warranty/Consequential Damages Disclaimer

This software and related documentation are provided under a license agreement containing restrictions on use and disclosure and are protected by intellectual property laws. Except as expressly permitted in your license agreement or allowed by law, you may not use, copy, reproduce, translate, broadcast, modify, license, transmit, distribute, exhibit, perform, publish, or display any part, in any form, or by any means. Reverse engineering, disassembly, or decompilation of this software, unless required by law for interoperability, is prohibited.

Warranty Disclaimer

The information contained herein is subject to change without notice and is not warranted to be error-free. If you find any errors, please report them to us in writing.

Restricted Rights Notice

If this is software or related documentation that is delivered to the U.S. Government or anyone licensing it on behalf of the U.S. Government, then the following notice is applicable:

U.S. GOVERNMENT END USERS: Oracle programs (including any operating system, integrated software, any programs embedded, installed or activated on delivered hardware, and modifications of such programs) and Oracle computer documentation or other Oracle data delivered to or accessed by U.S. Government end users are "commercial computer software" or "commercial computer software documentation" pursuant to the applicable Federal Acquisition Regulation and agency-specific supplemental regulations. As such, the use, reproduction, duplication, release, display, disclosure, modification, preparation of derivative works, and/or adaptation of i) Oracle programs (including any operating system, integrated software, any programs embedded, installed or activated on delivered hardware, and modifications of such programs), ii) Oracle computer documentation and/or iii) other Oracle data, is subject to the rights and limitations specified in the license contained in the applicable contract. The terms governing the U.S. Government's use of Oracle cloud services are defined by the applicable contract for such services. No other rights are granted to the U.S. Government.

Hazardous Applications Notice

This software or hardware is developed for general use in a variety of information management applications. It is not developed or intended for use in any inherently dangerous applications, including applications that may create a risk of personal injury. If you use this software or hardware in dangerous applications, then you shall be responsible to take all appropriate fail-safe, backup, redundancy, and other measures to ensure its safe use. Oracle Corporation and its affiliates disclaim any liability for any damages caused by use of this software or hardware in dangerous applications.

Trademark Notice

Oracle and Java are registered trademarks of Oracle and/or its affiliates. Other names may be trademarks of their respective owners.

Intel and Intel Inside are trademarks or registered trademarks of Intel Corporation. All SPARC trademarks are used under license and are trademarks or registered trademarks of SPARC International, Inc. AMD, Epyc, and the AMD logo are trademarks or registered trademarks of Advanced Micro Devices. UNIX is a registered trademark of The Open Group.

Third-Party Content, Products, and Services Disclaimer

This software or hardware and documentation may provide access to or information about content, products, and services from third parties. Oracle Corporation and its affiliates are not responsible for and expressly disclaim all warranties of any kind with respect to third-party content, products, and services unless otherwise set forth in an applicable agreement between you and Oracle. Oracle Corporation and its affiliates will not be responsible for any loss, costs, or damages incurred due to your access to or use of third-party content, products, or services, except as set forth in an applicable agreement between you and Oracle.

Revenue Recognition Notice

If this document is in private pre-General Availability status:

The information contained in this document is for informational sharing purposes only and should be considered in your capacity as a customer advisory board member or pursuant to your pre-General Availability trial agreement only. It is not a commitment to deliver any material, code, or functionality, and should not be relied upon in making purchasing decisions. The development, release, timing, and pricing of any features or functionality described in this document may change and remains at the sole discretion of Oracle.

This document in any form, software or printed matter, contains proprietary information that is the exclusive property of Oracle. Your access to and use of this confidential material is subject to the terms and conditions of your Oracle Master Agreement, Oracle License and Services Agreement, Oracle PartnerNetwork Agreement, Oracle distribution agreement, or other license agreement which has been executed by you and Oracle and with which you agree to comply. This document and information contained herein may not be disclosed, reproduced, or distributed to anyone outside Oracle without prior written consent of Oracle. This document is not part of your license agreement nor can it be incorporated into any contractual agreement with Oracle or its subsidiaries or affiliates.

Documentation Accessibility

For information about Oracle's commitment to accessibility, visit the Oracle Accessibility Program website at http://www.oracle.com/pls/topic/lookup?ctx=acc&id=docacc.

Access to Oracle Support

Oracle customers that have purchased support have access to electronic support through My Oracle Support. For information, visit http://www.oracle.com/pls/topic/lookup?ctx=acc&id=info or visit http://www.oracle.com/pls/topic/lookup?ctx=acc&id=trs if you are hearing impaired.

Référence: E93619

Copyright © 2007, 2021, Oracle et/ou ses affiliés.

Restrictions de licence/Avis d'exclusion de responsabilité en cas de dommage indirect et/ou consécutif

Ce logiciel et la documentation qui l'accompagne sont protégés par les lois sur la propriété intellectuelle. Ils sont concédés sous licence et soumis à des restrictions d'utilisation et de divulgation. Sauf stipulation expresse de votre contrat de licence ou de la loi, vous ne pouvez pas copier, reproduire, traduire, diffuser, modifier, accorder de licence, transmettre, distribuer, exposer, exécuter, publier ou afficher le logiciel, même partiellement, sous quelque forme et par quelque procédé que ce soit. Par ailleurs, il est interdit de procéder à toute ingénierie inverse du logiciel, de le désassembler ou de le décompiler, excepté à des fins d'interopérabilité avec des logiciels tiers ou tel que prescrit par la loi.

Exonération de garantie

Les informations fournies dans ce document sont susceptibles de modification sans préavis. Par ailleurs, Oracle Corporation ne garantit pas qu'elles soient exemptes d'erreurs et vous invite, le cas échéant, à lui en faire part par écrit.

Avis sur la limitation des droits

Si ce logiciel, ou la documentation qui l'accompagne, est livré sous licence au Gouvernement des Etats-Unis, ou à quiconque qui aurait souscrit la licence de ce logiciel pour le compte du Gouvernement des Etats-Unis, la notice suivante s'applique :

U.S. GOVERNMENT END USERS: Oracle programs (including any operating system, integrated software, any programs embedded, installed or activated on delivered hardware, and modifications of such programs) and Oracle computer documentation or other Oracle data delivered to or accessed by U.S. Government end users are "commercial computer software" or "commercial computer software documentation" pursuant to the applicable Federal Acquisition Regulation and agency-specific supplemental regulations. As such, the use, reproduction, duplication, release, display, disclosure, modification, preparation of derivative works, and/or adaptation of i) Oracle programs (including any operating system, integrated software, any programs embedded, installed or activated on delivered hardware, and modifications of such programs), ii) Oracle computer documentation and/or iii) other Oracle data, is subject to the rights and limitations specified in the license contained in the applicable contract. The terms governing the U.S. Government's use of Oracle cloud services are defined by the applicable contract for such services. No other rights are granted to the U.S. Government.

Avis sur les applications dangereuses

Ce logiciel ou matériel a été développé pour un usage général dans le cadre d'applications de gestion des informations. Ce logiciel ou matériel n'est pas conçu ni n'est destiné à être utilisé dans des applications à risque, notamment dans des applications pouvant causer un risque de dommages corporels. Si vous utilisez ce logiciel ou matériel dans le cadre d'applications dangereuses, il est de votre responsabilité de prendre toutes les mesures de secours, de sauvegarde, de redondance et autres mesures nécessaires à son utilisation dans des conditions optimales de sécurité. Oracle Corporation et ses affiliés déclinent toute responsabilité quant aux dommages causés par l'utilisation de ce logiciel ou matériel pour des applications dangereuses.

Marques

Oracle et Java sont des marques déposées d'Oracle Corporation et/ou de ses affiliés. Tout autre nom mentionné peut correspondre à des marques appartenant à d'autres propriétaires qu'Oracle.

Intel et Intel Inside sont des marques ou des marques déposées d'Intel Corporation. Toutes les marques SPARC sont utilisées sous licence et sont des marques ou des marques déposées de SPARC International, Inc. AMD, Epyc, et le logo AMD sont des marques ou des marques déposées d'Advanced Micro Devices. UNIX est une marque déposée de The Open Group.

Avis d'exclusion de responsabilité concernant les services, produits et contenu tiers

Ce logiciel ou matériel et la documentation qui l'accompagne peuvent fournir des informations ou des liens donnant accès à des contenus, des produits et des services émanant de tiers. Oracle Corporation et ses affiliés déclinent toute responsabilité ou garantie expresse quant aux contenus, produits ou services émanant de tiers, sauf mention contraire stipulée dans un contrat entre vous et Oracle. En aucun cas, Oracle Corporation et ses affiliés ne sauraient être tenus pour responsables des pertes subies, des coûts occasionnés ou des dommages causés par l'accès à des contenus, produits ou services tiers, ou à leur utilisation, sauf mention contraire stipulée dans un contrat entre vous et Oracle.

Avis sur la reconnaissance du revenu

Si ce document est fourni dans la Version préliminaire de Disponibilité Générale ("Pre-GA") à caractère privé :

Les informations contenues dans ce document sont fournies à titre informatif uniquement et doivent être prises en compte en votre qualité de membre du customer advisory board ou conformément à votre contrat d'essai de Version préliminaire de Disponibilité Générale ("Pre-GA") uniquement. Ce document ne constitue en aucun cas un engagement à fournir des composants, du code ou des fonctionnalités et ne doit pas être retenu comme base d'une quelconque décision d'achat. Le développement, la publication, les dates et les tarifs des caractéristiques ou fonctionnalités décrites sont susceptibles d'être modifiés et relèvent de la seule discrétion d'Oracle.

Ce document contient des informations qui sont la propriété exclusive d'Oracle, qu'il s'agisse de la version électronique ou imprimée. Votre accès à ce contenu confidentiel et son utilisation sont soumis aux termes de vos contrats, Contrat-Cadre Oracle (OMA), Contrat de Licence et de Services Oracle (OLSA), Contrat Réseau Partenaires Oracle (OPN), contrat de distribution Oracle ou de tout autre contrat de licence en vigueur que vous avez signé et que vous vous engagez à respecter. Ce document et son contenu ne peuvent en aucun cas être communiqués, copiés, reproduits ou distribués à une personne extérieure à Oracle sans le consentement écrit d'Oracle. Ce document ne fait pas partie de votre contrat de licence. Par ailleurs, il ne peut être intégré à aucun accord contractuel avec Oracle ou ses filiales ou ses affiliés.

Accessibilité de la documentation

Pour plus d'informations sur l'engagement d'Oracle pour l'accessibilité de la documentation, visitez le site Web Oracle Accessibility Program, à l'adresse : http://www.oracle.com/pls/topic/lookup?ctx=acc&id=docacc.

Accès aux services de support Oracle

Les clients Oracle qui ont souscrit un contrat de support ont accès au support électronique via My Oracle Support. Pour plus d'informations, visitez le site http://www.oracle.com/pls/topic/lookup?ctx=acc&id=info ou le site http://www.oracle.com/pls/topic/lookup?ct

Contents

U	sing This Documentation	. 7
1	Oracle VIM Server for SDADC Security Oversions	c
1	Oracle VM Server for SPARC Security Overview	
	Security Features Used by Oracle VM Server for SPARC	
	Oracle VM Server for SPARC Product Overview	
	Applying General Security Principles to Oracle VM Server for SPARC	
	Security in a Virtualized Environment	15
	Execution Environment	15
	Securing the Execution Environment	16
	Defending Against Attacks	17
	Operational Environment	19
	Execution Environment	24
	Oracle ILOM	27
	Hypervisor	29
	Control Domain	
	Logical Domains Manager	31
	Service Domain	
	I/O Domain	
	Guest Domains	
		υ,
2	Secure Installation and Configuration of Oracle VM Server for SPARC	39
	Installation	39
	Postinstallation Configuration	39
2	Security Considerations for Developers	<i>1</i> 1
J	Oracle VM Server for SPARC XML Interface	
	Oracle vivi server for SPARC AIVIL IIIlerrace	41
Α	Secure Deployment Checklist	43

Using This Documentation

- Overview Provides information about using the Oracle VM Server for SPARC 3.6 software in a secure manner.
- **Audience** System administrators who manage security on virtualized SPARC servers
- Required knowledge System administrators on these servers must have a working knowledge of UNIX systems and the Oracle Solaris operating system (Oracle Solaris OS)

Product Documentation Library

Documentation and resources for this product and related products are available at http://www.oracle.com/technetwork/documentation/vm-sparc-194287.html.

Feedback

Provide feedback about this documentation at http://www.oracle.com/goto/docfeedback.

· · · CHAPTER 1

Oracle VM Server for SPARC Security Overview

Although the number of security recommendations in this document might give a different impression, the typical Oracle VM Server for SPARC installation is already well secured against unauthorized use. A small attack surface exists and some degree of risk remains, even if exploitation is unlikely. Just as you might choose to add a burglar alarm to the protection of your home to supplement standard deterrents like locks on your doors, additional network security measures can help reduce the chance of unanticipated problems occurring or minimize the potential damage.

This chapter covers the following Oracle VM Server for SPARC security topics:

- "Security Features Used by Oracle VM Server for SPARC" on page 9
- "Oracle VM Server for SPARC Product Overview" on page 10
- "Applying General Security Principles to Oracle VM Server for SPARC" on page 13
- "Security in a Virtualized Environment" on page 15
- "Defending Against Attacks" on page 17

Security Features Used by Oracle VM Server for SPARC

The Oracle VM Server for SPARC software is a virtualization product that permits multiple Oracle Solaris virtual machines (VMs) to run on one physical system, each with its own Oracle Solaris 10 or Oracle Solaris 11 OS installed. Each VM is also called a *logical domain*. Domains are independent instances and can run different versions of the Oracle Solaris OS as well as different application software. For example, domains might have different package revisions installed, different services enabled, and system accounts with different passwords. See *Oracle Solaris 10 Security Guidelines* and *Oracle Solaris 11 Security Guidelines* for information about Oracle Solaris security.

The ldm command invokes the Logical Domains Manager and must be run on the control domain to configure domains and to retrieve state information. Limiting access to the control domain and to the ldm command is critical for the security of the domains that run on the system. To limit access to domain configuration data, use the Oracle VM Server for SPARC

security features such as Oracle Solaris rights for consoles and solaris.ldoms authorizations. See "Logical Domains Manager Profile Contents" in *Oracle VM Server for SPARC 3.6 Administration Guide*.

The Oracle VM Server for SPARC software uses the following security features:

- The security features that are available in the Oracle Solaris 10 OS and the Oracle Solaris 11 OS are also available on domains that run the Oracle VM Server for SPARC software. See *Oracle Solaris 10 Security Guidelines* and *Oracle Solaris 11 Security Guidelines*.
- The Oracle Solaris OS security features can be applied to the Oracle VM Server for SPARC software. For comprehensive information about ensuring Oracle VM Server for SPARC security, see "Security in a Virtualized Environment" on page 15 and "Defending Against Attacks" on page 17.
- The Oracle Solaris 10 OS and the Oracle Solaris 11 OS include security fixes that are available for your system. Obtain Oracle Solaris 10 OS fixes as security patches or updates. Obtain Oracle Solaris 11 OS fixes as Support Repository Updates (SRUs).
- For information about how to limit access to the Oracle VM Server for SPARC administration commands and domain consoles, see Chapter 2, "Oracle VM Server for SPARC Security" in Oracle VM Server for SPARC 3.6 Administration Guide.

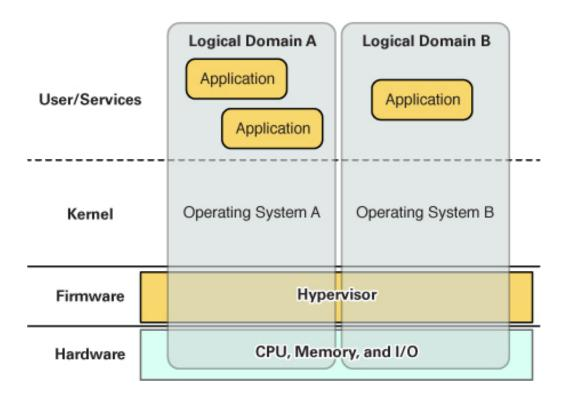
Oracle VM Server for SPARC Product Overview

Oracle VM Server for SPARC provides highly efficient, enterprise-class virtualization capabilities for Oracle's SPARC T-series servers as well as the SPARC M5 server and Fujitsu M10 servers. Using the Oracle VM Server for SPARC software, you can create many virtual servers, called logical domains, on a single system. This kind of configuration enables you to take advantage of the massive thread scale offered by these SPARC servers and the Oracle Solaris OS.

A *logical domain* is a virtual machine that contains a discrete logical grouping of resources. A logical domain has its own operating system and identity within a single computer system. Each logical domain can be created, destroyed, reconfigured, and rebooted independently, without requiring you to perform a power cycle of the server. You can run a variety of application software in different logical domains and keep them independent for performance and security purposes.

For information about using the Oracle VM Server for SPARC software, see *Oracle VM Server for SPARC 3.6 Administration Guide* and *man pages section 8: System Administration Commands*. For information about the required hardware and software, see *Oracle VM Server for SPARC 3.6 Installation Guide*.

FIGURE 1 Hypervisor Supporting Two Logical Domains



The Oracle VM Server for SPARC software uses the following components to provide system virtualization:

■ **Hypervisor.** The hypervisor is a small firmware layer that provides a stable virtualized machine architecture to which an operating system can be installed. Oracle's Sun servers that use the hypervisor provide hardware features to support the hypervisor's control over the operating system activities on a logical domain.

The number of domains and the capabilities of each domain that a specific SPARC hypervisor supports are server-dependent features. The hypervisor can allocate subsets of the server's CPU, memory, and I/O resources to a given logical domain. This allocation enables the support of multiple operating systems simultaneously, each within its own logical domain. Resources can be rearranged between separate logical domains with an arbitrary granularity. For example, CPUs are assignable to a logical domain with the granularity of a CPU thread.

The *service processor* (SP), also known as the *system controller* (SC), monitors and runs the physical machine. The Logical Domains Manager, and not the SP, manages the logical domains themselves.

- **Control domain.** The Logical Domains Manager runs in this domain and enables you to create and manage other logical domains and to allocate virtual resources to other domains. You can have only one control domain per server. The control domain is the first domain that is created when you install the Oracle VM Server for SPARC software. The control domain is named primary.
- **Service domain.** A service domain provides virtual device services to other domains such as a virtual switch, a virtual console concentrator, and a virtual disk server. Any domain can be configured as a service domain.
- I/O domain. An I/O domain has direct access to physical I/O devices such as a network card in a PCI EXPRESS (PCIe) controller. An I/O domain can own a PCIe root complex or it can own a PCIe slot or on-board PCIe device by using the direct I/O (DIO) feature. See "Creating an I/O Domain by Assigning PCIe Endpoint Devices" in *Oracle VM Server for SPARC 3.6 Administration Guide*.
 - An I/O domain can share physical I/O devices with other domains in the form of virtual devices when the I/O domain is also used as a service domain.
- Root domain. A root domain has a PCIe root complex assigned to it. This domain owns the PCIe fabric of that root complex and provides all fabric-related services such as fabric error handling. A root domain is also an I/O domain, as it owns and has direct access to physical I/O devices.
 - The number of root domains that you can have depends on your platform architecture. For example, if you are using a SPARC T4-4 server from Oracle, you can have up to four root domains.
- Guest domain. A guest domain is a non-I/O domain that consumes virtual device services
 that are provided by one or more service domains. A guest domain does not have any
 physical I/O devices. It has only virtual I/O devices such as virtual disks and virtual network
 interfaces.

Often, an Oracle VM Server for SPARC system has only a control domain that provides the services that are performed by I/O domains and service domains. To improve redundancy and platform serviceability, consider configuring more than one I/O domain on your Oracle VM Server for SPARC system.

Applying General Security Principles to Oracle VM Server for SPARC

You can configure guest domains in a variety of ways to provide varying levels of guest domain isolation, hardware sharing, and domain connectivity. These factors contribute to the security level of the overall Oracle VM Server for SPARC configuration. For recommendations about deploying the Oracle VM Server for SPARC software in a secure manner, see "Security in a Virtualized Environment" on page 15 and "Defending Against Attacks" on page 17.

You can apply some of the following general security principles:

Minimize the attack surface.

- Minimize unintentional configuration errors by creating operational guidelines that enable you to regularly evaluate the security of the system. See "Countermeasure: Creating Operational Guidelines" on page 20.
- Carefully plan the architecture of the virtual environment to maximize the isolation of the domains. See the countermeasures described for "Threat: Errors in the Architecture of the Virtual Environment" on page 20.
- Carefully plan which resources to assign and whether they are to be shared. See "Countermeasure: Carefully Assigning Hardware Resources" on page 23 and "Countermeasure: Carefully Assigning Shared Resources" on page 23.
- Ensure that the logical domains are protected from manipulation by applying the countermeasures described for "Threat: Manipulation of the Execution Environment" on page 24 and "Countermeasure: Securing the Guest Domain OS" on page 37.
 - "Countermeasure: Securing Interactive Access Paths" on page 25.
 - "Countermeasure: Minimizing the Oracle Solaris OS" on page 25.
 - "Countermeasure: Hardening the Oracle Solaris OS" on page 25.
 - "Countermeasure: Hardening the Logical Domains Manager" on page 32.
 - "Countermeasure: Using Role Separation and Application Isolation" on page 25 describes the importance of assigning functionality roles to the various domains and ensuring that the control domain runs software that provides the infrastructure that is required to host guest domains. You should run applications that can be run by other systems on guest domains that are designed for this purpose.
 - "Countermeasure: Configuring a Dedicated Management Network" on page 26 describes a more advanced network configuration that connects servers with SPs to a dedicated management network to shield the SP from network access.
- Expose a guest domain to the network *only* when necessary. You can use virtual switches to limit a guest domain's network connectivity to *only* the appropriate networks.

- Follow the steps to minimize the attack surface for Oracle Solaris 10 and Oracle Solaris 11 as described in *Oracle Solaris 10 Security Guidelines* and *Oracle Solaris 11 Security Guidelines*.
- Protect the core of the hypervisor as described by "Countermeasure: Validating Firmware and Software Signatures" on page 29 and "Countermeasure: Validating Kernel Modules" on page 29.
- Protect the control domain against denial-of-service attacks. See "Countermeasure: Securing Console Access" on page 31.
- Ensure that the Logical Domains Manager cannot be run by unauthorized users. See "Threat: Unauthorized Use of Configuration Utilities" on page 31.
- Ensure that the service domain cannot be accessed by unauthorized users or processes.
 See "Threat: Manipulation of a Service Domain" on page 33.
- Protect an I/O domain or a service domain against denial-of-service attacks.
 See "Threat: Experiencing a Denial-of-Service of an I/O Domain or a Service Domain" on page 35.
- Ensure that an I/O domain cannot be accessed by unauthorized users or processes. See "Threat: Manipulation of an I/O Domain" on page 36.
- Disable unnecessary domain manager services. The Logical Domains Manager provides network services for domain access, monitoring, and migration. See "Countermeasure: Hardening the Logical Domains Manager" on page 32 and "Countermeasure: Securing the Oracle ILOM" on page 28.
- Provide the least privilege to perform an operation.
 - Isolate systems into security classes, which are groups of individual guest systems that share the same security requirements and privileges. By assigning only guest domains from a single security class to a single hardware platform, you create an isolation barrier, which prevents the domains from crossing into a different security class. See "Countermeasure: Carefully Assigning Guests to Hardware Platforms" on page 20.
 - Use rights to restrict the capability to manage domains with the ldm command. Only those users who must administer domains should be given this capability. Assign a role that uses the LDoms Management rights profile to users who require access to all of the ldm subcommands. Assign a role that uses the LDoms Review rights profile to users who only require access to the list-related ldm subcommands. See "Using Rights Profiles and Roles" in Oracle VM Server for SPARC 3.6 Administration Guide.
 - Use rights to restrict access to the console of *only* those domains that you, as the administrator of Oracle VM Server for SPARC, administer. Do *not* permit general access to all domains. See "Controlling Access to a Domain Console by Using Rights" in *Oracle VM Server for SPARC 3.6 Administration Guide*.

Security in a Virtualized Environment

To effectively secure your Oracle VM Server for SPARC virtualized environment, secure the operating system and each service that runs in each domain. To reduce the effects of a successful breach, separate services by deploying them to different domains.

The Oracle VM Server for SPARC environment uses a hypervisor to virtualize CPU, memory, and I/O resources for logical domains. Each domain is a discrete virtualized server that you must secure against potential attacks.

A virtualized environment enables you to consolidate several servers into one server by means of hardware resource sharing. In Oracle VM Server for SPARC, CPU and memory resources are allocated exclusively to each domain, which prevents abuse through excessive CPU usage or memory allocation. Disk and network resources are typically provided by service domains to many guest domains.

When evaluating security, *always* assume that your environment has a flaw that an attacker can exploit. For example, an attacker might exploit a weakness in the hypervisor to hijack the entire system, including its guest domains. So, *always* deploy systems to minimize the risk of damage in the case of a breach.

Execution Environment

The execution environment includes the following components:

- **Hypervisor** Platform-specific firmware that virtualizes hardware and relies heavily on the hardware support that is built into the CPU.
- Control domain A specialized domain that configures the hypervisor and runs the Logical Domains Manager, which manages the logical domains.
- **I/O domain or root domain** A domain that owns some or all of the platform's available I/O devices and shares them with other domains.
- **Service domain** A domain that offers services to other domains. A service domain might provide console access to other domains or provide virtual disks. A service domain that provides virtual disk access to other domains is also an I/O domain.

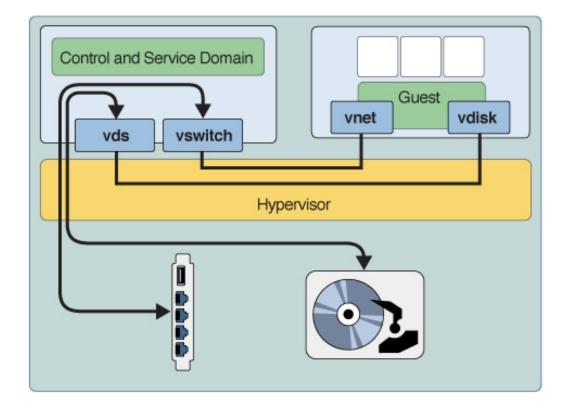
For more information about these components, see Figure 1, "Hypervisor Supporting Two Logical Domains," on page 11 and the more detailed component descriptions.

You can improve serviceability for redundant I/O configurations by configuring a second I/O domain. You can also use a second I/O domain to isolate the hardware from security breaches. For information about configuration options, see *Oracle VM Server for SPARC 3.6 Administration Guide*.

Securing the Execution Environment

Oracle VM Server for SPARC has several attack targets in the execution environment. Figure 2, "Sample of Oracle VM Server for SPARC Environment," on page 16 shows a simple Oracle VM Server for SPARC configuration where the control domain provides network and disk services to a guest domain. These services are implemented by means of daemons and kernel modules that run in the control domain. The Logical Domains Manager assigns Logical Domain Channels (LDCs) for each service and a client to facilitate a point-to-point communication between them. An attacker might exploit an error in any of the components to break the isolation of the guest domains. For example, an attacker might execute arbitrary code in the service domain or might disrupt normal operations on the platform.

FIGURE 2 Sample of Oracle VM Server for SPARC Environment



Defending Against Attacks

The following figure shows the virtualization components that form the Oracle VM Server for SPARC "execution environment." These components are not strictly separated. The most simple configuration is to combine all of these functions in a single domain. The control domain might also act as an I/O domain and a service domain for other domains.

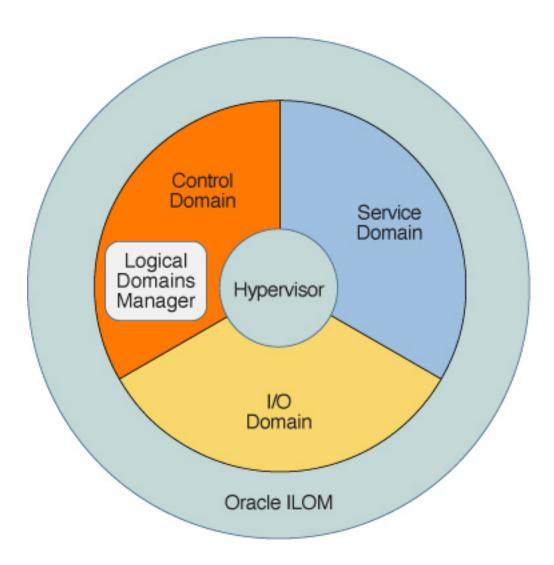


FIGURE 3 Components of the Execution Environment

Suppose an attacker attempts to break system isolation and then manipulate the hypervisor or another component of the execution environment to reach a guest domain. You must protect each guest domain as you would any stand-alone server.

The rest of this chapter presents threat possibilities and the various measures that you can take to counter them. Each of these attacks attempt to overcome or eliminate the isolation of the

different domains that run on a single platform. The following sections describe the threats to each part of an Oracle VM Server for SPARC system:

- "Operational Environment" on page 19
- "Execution Environment" on page 24
- "Oracle ILOM" on page 27
- "Hypervisor" on page 29
- "Control Domain" on page 30
- "Logical Domains Manager" on page 31
- "I/O Domain" on page 35
- "Service Domain" on page 33
- "Guest Domains" on page 37

Operational Environment

The operational environment includes physical systems and their components, datacenter architects, administrators, and members of the IT organization. A security breach can occur at any point in the operational environment.

Virtualization places a layer of software between the actual hardware and the guest domains that run the production services, which increases complexity. As a result, you must carefully plan and configure the virtual system and beware of human error. Also, beware of attempts by attackers to gain access to the operational environment by using "social engineering."

The following sections describe the distinctive threats that you can counter at the operational environment level.

Threat: Unintentional Misconfiguration

The primary security concern for a virtualized environment is to sustain server isolation by separating network segments, segregating administrative access, and deploying servers to security classes, which are groups of domains that have the same security requirements and privileges.

Carefully configure virtual resources to avoid some of the following errors:

- Creating unnecessary communication channels between production guest domains and the execution environment
- Creating unnecessary access to network segments
- Creating unintentional connections between discrete security classes

- Unintentionally migrating a guest domain to the wrong security class
- Allocating insufficient hardware, which might lead to unexpected resource overloading
- Assigning disks or I/O devices to the wrong domain

Countermeasure: Creating Operational Guidelines

Before you begin, carefully define the operational guidelines for your Oracle VM Server for SPARC environment. These guidelines describe the following tasks to perform and how to perform them:

- Managing patches for all components of the environment
- Enabling the well-defined, traceable, and secure implementation of changes
- Checking log files at a regular interval
- Monitoring the integrity and availability of the environment

Regularly perform checks to ensure that these guidelines remain up to date and adequate, and to verify that these guidelines are being followed in everyday operations.

In addition to these guidelines, you can take several more technical measures to reduce the risk of unintentional actions. See "Logical Domains Manager" on page 31.

Threat: Errors in the Architecture of the Virtual Environment

When moving a physical system to a virtualized environment, you can usually keep the storage configuration as-is by reusing the original LUNs. However, the network configuration must be adapted to the virtualized environment and the resulting architecture might differ considerably from the architecture used on the physical system.

You must consider how to maintain the isolation of the discrete security classes and their needs. Also, consider the shared hardware of the platform and shared components such as network switches and SAN switches.

To maximize security for your environment, ensure that you maintain the isolation of guest domains and security classes. When you design the architecture, anticipate possible errors and attacks and implement lines of defense. A good design helps to confine potential security issues while managing complexity and cost.

Countermeasure: Carefully Assigning Guests to Hardware Platforms

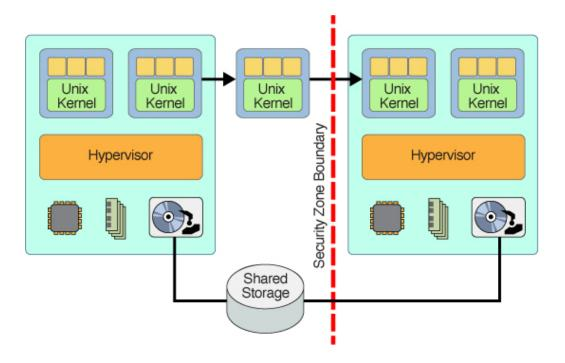
Use security classes, which are groups of domains that have the same security requirements and privileges, to isolate individual domains from each other. By assigning guest domains that are

in the same security class to a certain hardware platform, even a breach of isolation prevents the attack from crossing into another security class.

Countermeasure: Planning an Oracle VM Server for SPARC Domain Migration

The live domain migration feature has the potential to break isolation if a guest domain is inadvertently migrated to a platform that is assigned to a different security class as shown in the following figure. So, carefully plan guest domain migration to ensure that a migration across security class boundaries is not permitted.

FIGURE 4 Domain Migration Across Security Boundaries



To minimize or eliminate the security vulnerability that the migration operation poses, you must manually exchange and install ldmd-generated host certificates out-of-band between each source machine and target machine pair. For information about how to set up the SSL certificates, see "Configuring SSL Certificates for Migration" in *Oracle VM Server for SPARC 3.6 Administration Guide*.

Countermeasure: Correctly Configuring Virtual Connections

Losing track of all of the virtual network connections might lead to a domain gaining erroneous access to a network segment. For example, such access might circumvent the firewall or a security class.

To reduce the risk of implementation errors, carefully plan and document all of the virtual and physical connections in your environment. Optimize the domain connection plan for simplicity and manageability. Clearly document your plan and verify the correctness of your implementation against your plan before going into production. Even after your virtual environment is in production, verify the implementation against the plan at regular intervals.

Countermeasure: Using VLAN Tagging

You can use VLAN tagging to consolidate several Ethernet segments onto a single physical network. This feature is also available for virtual switches. To mitigate the risks involved with software errors in the implementation of virtual switches, configure one virtual switch per physical NIC and VLAN. To further protect against errors in the Ethernet driver, refrain from using tagged VLANs. However, the probability for such errors is low as this tagged VLAN vulnerability is well known. Intrusion tests on Oracle's Sun SPARC T-series server with the Oracle VM Server for SPARC software have not shown this vulnerability.

Countermeasure: Using Virtual Security Appliances

Security appliances such as packet filters and firewalls are instruments of isolation and protect the isolation of security classes. These appliances are subject to the same threats as any other guest domain, so using them does not guarantee complete protection against an isolation breach. Therefore, carefully consider all aspects of risk and security before you decide to virtualize such a service.

Threat: Side Effects of Sharing Resources

Resource sharing in a virtualized environment might lead to denial-of-service (DoS) attacks, which overload a resource until it negatively affects another component such as another domain.

In a Oracle VM Server for SPARC environment, only some resources might be affected by a DoS attack. CPU and memory resources are assigned exclusively to each guest domain, which

prevents most DoS attacks. Even the exclusive assignment of these resources might slow down a guest domain in the following ways:

- Thrashing the cache areas that are shared between strands and are assigned to two guest domains
- Overloading memory bandwidth

Unlike CPU and memory resources, disk and network services are usually shared between guest domains. These services are provided to the guest domains by one or more service domains. Carefully consider how to assign and distribute these resources to guest domains. Note that any configuration that permits maximum performance and resource utilization simultaneously minimizes the risk of side effects.

Evaluation: Side Effects Through Shared Resources

A network link can be saturated or a disk can be overloaded whether exclusively assigned to a domain or shared among domains. Such attacks affect the availability of a service for the duration of the attack. The target of the attack is not compromised and no data is lost. You can easily minimize the effects of this threat, but you should keep it in mind even though it is limited to network and disk resources on Oracle VM Server for SPARC.

Countermeasure: Carefully Assigning Hardware Resources

Ensure that you assign only required hardware resources to guest domains. Be sure to unassign an unused resource after the resource is no longer required, for example, a network port or DVD drive required only during an installation. By following this practice, you minimize the number of possible entry points for an attacker.

Countermeasure: Carefully Assigning Shared Resources

Shared hardware resources such as physical network ports, present a possible target for DoS attacks. To limit the impact of DoS attacks to a single group of guest domains, carefully determine which guest domains share which hardware resources.

For example, guest domains that share hardware resources could be grouped by the same availability or security requirements. Beyond grouping, you can apply different kinds of resource controls.

You must consider how to share disk and network resources. You can mitigate issues by separating disk access through dedicated physical access paths or through dedicated virtual disk services.

Summary: Side Effects Through Shared Resources

All the countermeasures described in this section require that you understand the technical details of your deployment and their security implications. Plan carefully, document well, and keep your architecture as simple as possible. Ensure that you understand the implications of virtualized hardware so that you can prepare to securely deploy the Oracle VM Server for SPARC software.

Logical domains are robust against the effects of sharing CPUs and memory, as little sharing actually occurs. Nevertheless, it is best to apply resource controls such as Solaris resource management within the guest domains. Using these controls protect against bad application behavior for either a virtual or a non-virtualized environment.

Execution Environment

Figure 3, "Components of the Execution Environment," on page 18 shows the components of the execution environment. Each component provides certain services that together form the overall platform on which to run the production guest domains. Properly configuring the components is vitally important for the integrity of the system.

All of the execution environment components are potential targets for an attacker. This section describes the threats that might affect each component in the execution environment. Some threats and countermeasures might apply to more than one component.

Threat: Manipulation of the Execution Environment

By manipulating the execution environment, you can gain control in numerous ways. For example, you might install manipulated firmware in the Oracle ILOM to snoop on all guest domain I/O from within an I/O domain. Such an attack can access and change the system's configuration. An attacker that takes control of the Oracle VM Server for SPARC control domain can reconfigure the system in any way, and an attacker that takes control of an I/O domain can make changes to attached storage, such as to boot disks.

Evaluation: Manipulation of the Execution Environment

An attacker who successfully breaks in to either the Oracle ILOM or to any domain in the execution environment can read and manipulate all data that is available to that domain. This access might be gained over the network or by means of an error in the virtualization stack. Such an attack is difficult to perform as usually the Oracle ILOM and the domains cannot be attacked directly.

The countermeasures to protect against the manipulation of the execution environment are standard security practice and should be implemented on any system. Standard security practices present an additional layer of protection around the execution environment that further reduces the risk of intrusion and manipulation.

Countermeasure: Securing Interactive Access Paths

Ensure that you *only* create accounts that are required for the applications that run on the system.

Ensure that accounts that are required for administration are secured by using either key-based authentication or strong passwords. These keys or passwords should not be shared among different domains. Also, consider implementing two-factor authentication or a "two-person rule" for taking certain actions.

Do *not* use anonymous logins for accounts such as root to ensure that you have complete traceability and accountability of the commands run on the system. Instead, use rights to grant individual administrators access *only* to those functions that they are permitted to perform. Ensure that administrative network access always uses encryption such as SSH and that an administrator's workstation is treated as a high-security system.

Countermeasure: Minimizing the Oracle Solaris OS

Any software that is installed on a system can be compromised, so ensure that you install *only* the required software to minimize the breach window.

Countermeasure: Hardening the Oracle Solaris OS

In addition to installing a minimized Oracle Solaris OS, configure software packages to "harden" the software against attack. First, run limited network services to effectively disable all network services except for SSH. This policy is the default behavior on Oracle Solaris 11 systems. For information about how to secure the Oracle Solaris OS, see *Oracle Solaris 10 Security Guidelines* and *Oracle Solaris 11 Security Guidelines*.

Countermeasure: Using Role Separation and Application Isolation

By necessity, production applications are connected to other systems and as a result are more exposed to external attacks. Do *not* deploy production applications to a domain that is part of the execution environment. Instead, ensure that you deploy them *only* to guest domains that have no further privileges.

The execution environment should provide only the necessary infrastructure for these guest domains. Separating the execution environment from the production applications enables you to implement granularity in administration privileges. A production guest domain administrator does not require access to the execution environment and an execution environment administrator does not require access to the production guest domains. If possible, assign the different roles of the execution environment, such as the control domain and I/O domain, to different domains. This type of configuration reduces the amount of damage that can be done if any one of these domains is compromised.

You can also extend role separation to the network environment that is used to connect your different servers.

Countermeasure: Configuring a Dedicated Management Network

Connect all servers that are equipped with service processors (SPs) to a dedicated management network. This configuration is also recommended for the domains of the execution environment. If networked at all, host these domains on their own dedicated network. Do *not* connect the execution environment domains directly to those networks that are assigned to the production domains. While you can perform all administrative work through the single console connection that is made available by the Oracle ILOM SP, this configuration makes administration sufficiently cumbersome to be impracticable. By separating the production and administration networks, you protect against both eavesdropping and manipulation. This type of separation also eliminates the possibility of an attack on the execution environment from the guest domains over the shared network.

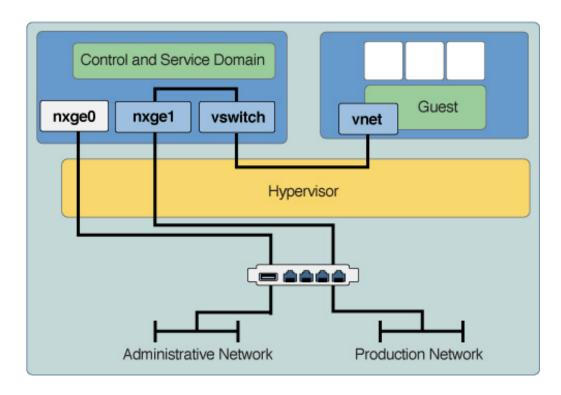


FIGURE 5 Dedicated Management Network

Oracle ILOM

All current Oracle SPARC systems include a built-in system controller (Oracle ILOM), which has the following capabilities:

- Manages basic environmental controls such as fan speed and chassis power
- Enables firmware upgrades
- Provides the system console for the control domain

You can access the Oracle ILOM through a serial connection or use SSH, HTTP, HTTPS, SNMP, or IPMI to access it through a network port. The Fujitsu M10 servers use XSCF instead of Oracle ILOM to perform similar functions.

Threat: Complete System Denial-of-Service

An attacker that gains control of the Oracle ILOM can compromise the system in many ways, including the following:

- Removing power from all running guests
- Installing manipulated firmware to gain access to at least one guest domain

These scenarios apply to any system that has such a controller device. In a virtualized environment, the damage can be that much greater than in a physical environment because many domains that are housed in the same system enclosure are at risk.

Likewise, an attacker that gains control over the control domain or an I/O domain can easily disable all dependent guest domains by shutting down the corresponding I/O services.

Evaluation: Complete System Denial-of-Service

The Oracle ILOM is usually connected to an administrative network that must be well protected and isolated from normal production networks.

Likewise, an attacker can breach a service domain from the network or through an error in the virtualization stack, and then block guest I/O or perform a system shutdown. While the damage is limited as data is neither lost nor compromised, the damage can affect a large number of guest domains. So, ensure that you protect against the possibility of this threat to limit the potential damage.

Countermeasure: Securing the Oracle ILOM

As the system service processor, the Oracle ILOM controls critical features such as chassis power, Oracle VM Server for SPARC startup configurations, and console access to the control domain. The following measures enable you to secure the Oracle ILOM:

- Placing the network port of the Oracle ILOM in a network segment that is separate from the administrative network, which is used for the domains in the execution environment.
- Disabling all services that are not required for operation, such as HTTP, IPMI, SNMP, HTTPS, and SSH.
- Configuring dedicated and personal administrator accounts that grant only the required rights. To maximize accountability of the actions taken by administrators, ensure that you create personal administrator accounts. This type of access is especially important for console access, firmware upgrades, and managing startup configurations.

Hypervisor

The hypervisor is the firmware layer that implements and controls the virtualization of real hardware. The hypervisor includes the following components:

- Actual hypervisor, which is implemented in firmware and supported by the systems' CPUs.
- Kernel modules that run in the control domain to configure the hypervisor.
- Kernel modules and daemons that run in I/O domains and service domains to provide virtualized I/O, as well as the kernel modules that communicate by means of Logical Domain Channels (LDCs).
- Kernel modules and device drivers that run in the guest domains to access virtualized I/O devices as well as the kernel modules that communicate by means of LDCs.

Threat: Breaking the Isolation

An attacker can hijack guest domains or the entire system by breaking out of the isolated runtime environment provided by the hypervisor. Potentially, this threat can cause the most severe damage to a system.

Evaluation: Breaking the Isolation

A modular system design can improve isolation by granting different levels of privileges to guest domains, the hypervisor, and the control domain. Each functional module is implemented in a separate and configurable kernel module, device driver, or daemon. This modularity requires clean APIs and simple communication protocols, reducing the overall risk for error.

Even if exploitation of an error seems unlikely, the potential damage can lead to the attacker controlling the entire system.

Countermeasure: Validating Firmware and Software Signatures

Even though you can download system firmware and OS patches directly from an Oracle web site, these patches can be manipulated. Before you install the software, ensure that you verify the MD5 checksums of the software packages. The checksums of all downloadable software is published by Oracle.

Countermeasure: Validating Kernel Modules

Oracle VM Server for SPARC uses several drivers and kernel modules to implement the overall virtualization system. All kernel modules and most binaries that are distributed with the Oracle

Solaris OS carry a digital signature. Use the elfsign utility to check the digital signature for each kernel module and driver. You can use the Oracle Solaris 11 pkg verify command to check the integrity of Oracle Solaris binary.

First, you must establish the integrity of the elfsign utility. Use the basic audit and reporting tool (BART) to automate digital signature verification process. Integrating BART and the Solaris Fingerprint Database in the Solaris 10 Operating System (http://www.oracle.com/technetwork/articles/systems-hardware-architecture/oll-005-bart-solaris-fp-db-276999.pdf) describes how to combine BART and the Solaris Fingerprint Database to automatically perform similar integrity checks. Although the fingerprint database has been discontinued, the concepts described in this document can be carried over to use elfsign and BART in a similar manner.

You can use the verified boot feature as a countermeasure for validating kernel modules. To configure the automated validation of kernel modules at boot time, set the verified boot policies in Oracle ILOM. See the documents for your specific platform at http://docs.oracle.com/en/hardware/. To validate kernel modules in the control domain, set the verified boot policies in Oracle ILOM. To validate kernel modules in guest domains, use the Logical Domains Manager to set the verified boot policies.

Control Domain

The control domain, which often has the roles of an I/O domain and a service domain, must be kept safe as it can modify the configuration of the hypervisor, which controls all attached hardware resources.

Threat: Control Domain Denial-of-Service

The shutdown of the control domain can result in a denial of service of the configuration tools. Because the control domain is required only for configuration changes, the guest domains are unaffected if they access their network and disk resources through other service domains.

Evaluation: Control Domain Denial-of-Service

Attacking the control domain over the network is equivalent to attacking any other properly protected Oracle Solaris OS instance. The damage of a shutdown or similar denial of service of the control domain is relatively low. However, guest domains are affected if the control domain also acts as a service domain for these guest domains.

Countermeasure: Securing Console Access

Avoid configuring administrative network access to the execution environment's domains. This scenario requires that you use the Oracle ILOM console service to the control domain to perform all administration tasks. Console access to all other domains is still possible by using the vntsd service running on the control domain.

Consider this option carefully. Although this option reduces the risk of being attacked over the administrative network, only one administrator can access the console at a time.

For information about securely configuring vntsd, see "How to Enable the Virtual Network Terminal Server Daemon" in *Oracle VM Server for SPARC 3.6 Administration Guide*.

Logical Domains Manager

The Logical Domains Manager runs in the control domain and is used to configure the hypervisor, and create and configure all domains and their hardware resources. Ensure that Logical Domains Manager use is logged and monitored.

Threat: Unauthorized Use of Configuration Utilities

An attacker might take control of an administrator's user ID or an administrator from a different group might gain unauthorized access to another system.

Evaluation: Unauthorized Use of Configuration Utilities

Ensure that an administrator does not have unnecessary access to a system by implementing well-maintained identity management. Also, implement strict, fine-grained access control and other measures such as the two-person rule.

Countermeasure: Applying the Two-Person Rule

Consider implementing a two-person rule for Logical Domains Manager and other administrative tools by using rights. This rule protects against social engineering attacks, compromised administrative accounts, and human error.

Countermeasure: Using Rights for the Logical Domains Manager

By using rights for the ldm command, you can implement fine-grained access control and maintain complete retraceability. For information about configuring rights, see *Oracle VM Server for SPARC 3.6 Administration Guide*. Using rights helps safeguard against human errors because not all features of the ldm command are available to all administrators.

Countermeasure: Hardening the Logical Domains Manager

Disable unnecessary domain manager services. The Logical Domains Manager provides network services for domain access, monitoring, and migration. Disabling network services reduces the attack surface of Logical Domains Manager to the minimum required to operate it normally. This scenario counters denial of service attacks and other attempts to misuse these network services.

Note - While disabling domain manager services help to minimize the attack surface, all of the side effects of doing so in any particular configuration cannot be known before hand.

Disable any of the following network services when they are not being used:

- Migration service on TCP port 8101
 To disable this service, see the description of the ldmd/incoming_migration_enabled and ldmd/outgoing migration enabled properties in the ldmd(8) man page.
- Extensible Messaging and Presence Protocol (XMPP) support on TCP port 6482
 For information about how to disable this service, see "XML Transport" in *Oracle VM Server for SPARC 3.6 Developer's Guide*.
 - Disabling XMPP prevents some management tools and key Oracle VM Server for SPARC features from working. See "Oracle VM Server for SPARC XML Interface" on page 41.
- Simple Network Management Protocol (SNMP) on UDP port 161
 Determine whether you want to use the Oracle VM Server for SPARC Management
 Information Base (MIB) to observe domains. This feature requires that the SNMP service is enabled. Based on your choice, do one of the following:
 - Enable the SNMP service to use the Oracle VM Server for SPARC MIB. Securely install the Oracle VM Server for SPARC MIB. See "How to Install the Oracle VM Server for SPARC MIB Software Package" in Oracle VM Server for SPARC 3.6 Management Information Base User's Guide.
 - **Disable the SNMP service.** For information about how to disable this service, see "How to Remove the Oracle VM Server for SPARC MIB Software Package" in *Oracle VM Server for SPARC 3.6 Management Information Base User's Guide.*
- Discovery service on multicast address 239.129.9.27 and port 64535

Note - Note that this discovery mechanism is also used by the ldmd daemon to detect collisions when automatically assigning MAC addresses. If you disable the discovery service, MAC address collision detection will not work, and automatic MAC address allocation will therefore not work correctly.

You cannot disable this service while the Logical Domains Manager daemon, ldmd, is running. Instead, use the IP Filter feature of Oracle Solaris to block access to this service, which minimizes the attack surface of the Logical Domains Manager. Blocking access prevents unauthorized use of the utility, which effectively counters denial-of-service attacks and other attempts to misuse these network services. See Chapter 20, "IP Filter in Oracle Solaris (Overview)" in Oracle Solaris Administration: IP Services and "Using IP Filter Rule Sets" in Oracle Solaris Administration: IP Services.

Also see "Countermeasure: Securing the Oracle ILOM" on page 28.

Service Domain

A service domain provides some virtual services to guest domains on the system. Services might include a virtual switch, virtual disk, or virtual console service.

Figure 6, "Service Domain Example," on page 34 shows an example service domain that offers console services. Often the control domain hosts the console services, and thus is also a service domain. The execution environment domains often combine the functions of a control domain, I/O domain, and service domain in one or two domains.

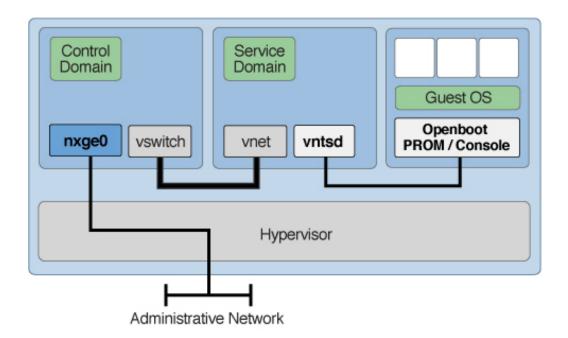
Threat: Manipulation of a Service Domain

An attacker who gains control of a service domain can manipulate data or listen to any communication that occurs through the offered services. This control might include console access to guest domains, access to network services, or access to disk services.

Evaluation: Manipulation of a Service Domain

While the attack strategies are the same as for an attack on the control domain, the possible damage is less because the attacker cannot modify the system configuration. The resulting damage might include the theft or manipulation of data that is being offered by the service domain but not manipulation of any data sources. Depending on the service, an attacker might be required to exchange kernel modules.

FIGURE 6 Service Domain Example



Countermeasure: Granularly Segregating Service Domains

If possible, have each service domain offer only *one* service to its clients. This configuration guarantees that only one service can be compromised if a service domain is breached. However, be sure to weigh the importance of this type of configuration against the additional complexity. Note that having redundant I/O domains is highly recommended.

Countermeasure: Isolating Service Domains and Guest Domains

You can isolate both Oracle Solaris 10 and Oracle Solaris 11 service domains from guest domains. The following solutions are shown in the preferred order of implementation:

Ensure that the service domain and the guest domain do not share the same network port. Also, do not plumb any virtual switch interface on the service domain. For Oracle Solaris 11 service domains, do not plumb any VNICs on the physical ports that are used for virtual switches.

- If you must use the same network port for both the Oracle Solaris 10 OS and Oracle Solaris 11 OS, place the I/O domain traffic in a VLAN that is not used by guest domains.
- If you cannot implement either of the previous solutions, do not plumb the virtual switch in the Oracle Solaris 10 OS and apply IP filters in the Oracle Solaris 11 OS.

Countermeasure: Restricting Access to Virtual Consoles

Ensure that access to individual virtual consoles is limited to *only* those users that must access them. This configuration ensures that no single administrator has access to all consoles, which prevents access to consoles other than those assigned to a compromised account. See "How to Create Default Services" in *Oracle VM Server for SPARC 3.6 Administration Guide*.

I/O Domain

Any domain that has direct access to physical I/O devices such as network ports or disks is an I/O domain. For information about configuring I/O domains, see Chapter 6, "Configuring I/O Domains" in *Oracle VM Server for SPARC 3.6 Administration Guide*.

An I/O domain also might be a service domain if it provides I/O services to guest domains, which gives the domains access to the hardware.

Threat: Experiencing a Denial-of-Service of an I/O Domain or a Service Domain

An attacker who blocks the I/O services of an I/O domain ensures that all dependent guest domains are equally blocked. A successful DoS attack might be achieved by overloading the back-end network or disk infrastructure or by injecting a fault into the domain. Either attack might force the domain to hang or panic. Likewise, an attacker who suspends a service domain's services causes any guest domain that depends on these services to immediately hang. If the guest domain hangs, it will resume operation when the I/O service resumes.

Evaluation: Experiencing a Denial-of-Service of an I/O Domain or a Service Domain

DoS attacks are commonly made over the network. Such an attack can be successful because network ports are open for communication and can be overwhelmed by network traffic. A resulting loss of service blocks dependent guest domains. A similar attack on disk resources might be made by means of the SAN infrastructure or by attacking the I/O domain. The only damage is a temporary halt of all dependent guest domains. While the impact of DoS tasks

might be substantial, data is neither compromised nor lost, and the system configuration remains intact.

Countermeasure: Granularly Configuring I/O Domains

Configuring multiple I/O domains reduces the impact of one domain failing or being compromised. You can assign individual PCIe slots to a guest domain to give it I/O domain capabilities. If the root domain that owns the PCIe bus crashes, that bus is reset, which leads to a subsequent crash of the domain that was assigned the individual slot. This feature does not fully eliminate the need for two root domains that each own a separate PCIe bus.

Countermeasure: Configuring Redundant Hardware and Root Domains

High availability also contributes to enhanced security because it ensures that services can withstand denial-of-service attacks. The Oracle VM Server for SPARC implements high availability methodologies such as using redundant disk and network resources in redundant I/O domains. This configuration option enables rolling upgrades of the I/O domains and protects against the impact of a failed I/O domain due to a successful DoS attack. With the advent of SR-IOV, guest domains can have direct access to individual I/O devices. However, when SR-IOV is not an option, consider creating redundant I/O domains. See "Countermeasure: Granularly Segregating Service Domains" on page 34.

Threat: Manipulation of an I/O Domain

An I/O domain has direct access to back-end devices, usually disks, which it virtualizes and then offers to guest domains. A successful attacker has full access to these devices and can read sensitive data or manipulate software on the boot disks of the guest domains.

Evaluation: Manipulation in an I/O Domain

An I/O domain attack is as likely as a successful attack on a service domain or the control domain. The I/O domain is an attractive target given the potential access to a large number of disk devices. Therefore, consider this threat when dealing with sensitive data in a guest domain that runs on virtualized disks.

Countermeasure: Protecting Virtual Disks

When an I/O domain is compromised, the attacker has full access to the guest domain's virtual disks.

Protect the contents of the virtual disks by doing the following:

- Encrypting the contents of the virtual disks. On Oracle Solaris 10 systems, you might use an application that can encrypt its own data, such as pgp/gpg or Oracle 11g encrypted tablespaces. On Oracle Solaris 11 systems, you might use ZFS encrypted datasets to provide transparent encryption of all data stored in the file system.
- **Distributing the data over several virtual disks across different I/O domains.** A guest domain might create a striped (RAID 1/RAID 5) volume that stripes over several virtual disks that are obtained from two I/O domains. If one of these I/O domains is compromised, the attacker would have difficulty making use of the portion of the data that is available.

Guest Domains

While guest domains are not part of the execution environment, they are the most likely target for an attack because they are connected to the network. An attacker who breaches a virtualized system can launch attacks on the execution environment.

Countermeasure: Securing the Guest Domain OS

The operating system on the guest domain is often the first line of defense against any attack. With the exception of attacks that originate within the datacenter, an attacker must break into a guest domain that has external connections before attempting to break guest domain isolation and capture the complete environment. Therefore, you must harden the guest domain's OS.

To further harden the OS, you can deploy your application in Solaris Zones, which place an additional layer of isolation between the application's network service and the operating system of the guest domain. A successful attack on the service compromises only the zone and not the underlying operating system, which prevents the attacker from expanding control beyond the resources that are allocated to the zone. As a result, eventually breaking guest isolation is more difficult. For more information about securing the guest OS, see *Oracle Solaris 10 Security Guidelines* and *Oracle Solaris 11 Security Guidelines*.



Secure Installation and Configuration of Oracle VM Server for SPARC

This chapter describes the security considerations that are related to installing and configuring the Oracle VM Server for SPARC software.

Installation

The Oracle VM Server for SPARC software is automatically installed securely as an Oracle Solaris 11 package. After installation finishes, you must have administrator privileges to configure the domains with the rights and authorization features. These features are not enabled by default.

Postinstallation Configuration

Perform the following tasks after you install the Oracle VM Server for SPARC software to maximize secure usage:

- Configure the control domain with the required virtual I/O services such as the virtual switch, virtual disk server, and virtual console concentrator services. See Chapter 3, "Setting Up Services and the Control Domain" in *Oracle VM Server for SPARC 3.6 Administration Guide*.
- Configure guest domains. See Chapter 4, "Setting Up Guest Domains" in *Oracle VM Server* for SPARC 3.6 Administration Guide.

You can use a virtual switch to configure guest domains by means of an administrative network and a production network. In this case, a virtual switch is created by using the production network interface as the virtual switch network device. See "Countermeasure: Configuring a Dedicated Management Network" on page 26.

The security of a guest domain becomes compromised when any of its virtual disks are compromised. So, ensure that virtual disks (network-attached storage, locally stored disk image files, or physical disks) are stored in a secure location.

The vntsd daemon is disabled by default. When this daemon is enabled, any user who is logged in to the control domain is permitted to connect to a guest domain's console. To prevent this type of access, ensure that the vntsd daemon is disabled, or use rights to limit console connectivity access *only* to sanctioned users. See "Controlling Access to a Domain Console by Using Rights" in *Oracle VM Server for SPARC 3.6 Administration Guide*.

■ The service processor (SP) is configured securely by default. For information about using the Oracle Integrated Lights Out Management (Oracle ILOM) software to manage the SP, see the documentation for your platform at http://www.oracle.com/technetwork/documentation/sparc-tseries-servers-252697.html.



Security Considerations for Developers

This chapter provides information for developers who produce applications for the Oracle VM Server for SPARC software.

Oracle VM Server for SPARC XML Interface

You can create external programs that interact with the Oracle VM Server for SPARC software by means of the Extensible Markup Language (XML) communication mechanism. XML uses the Extensible Messaging and Presence Protocol (XMPP). The XML interface only supports Transport Layer Security (TLS) protocol version 1.2.

An attacker might attempt to exploit this network protocol to access a system, so consider disabling XMPP. For information about disabling XMPP, see "XML Transport" in *Oracle VM Server for SPARC 3.6 Developer's Guide*. For information about the security mechanisms that Logical Domains Manager uses, see "XMPP Server" in *Oracle VM Server for SPARC 3.6 Developer's Guide*.

Disabling XMPP prevents Oracle VM Manager or Ops Center from managing the system and prevents you from using some key Oracle VM Server for SPARC features such as the following commands:

- ldm migrate-domain
- ldm init-system
- ldm remove-core -g
- ldm add-memory
- ldm set-memory
- Idm remove-memory
- ldm grow-socket
- ldm shrink-socket
- ldm set-socket
- ldm list-socket

+++ APPENDIX A

Secure Deployment Checklist

This checklist summarizes the steps that you can take to harden your Oracle VM Server for SPARC environment. The details are provided in other documents such as the following:

- Oracle VM Server for SPARC 3.6 Administration Guide
- Oracle Solaris 10 Security Guidelines
- Oracle Solaris 11 Security Guidelines

Oracle VM Server for SPARC Security Checklist

- Perform the Oracle Solaris OS hardening steps to your guest domains as you would in a non-virtualized environment.
- Use the LDoms Management and LDoms Review rights profiles to delegate the appropriate privileges to users.
- Use rights to restrict access to the console of domains that *only* you, as the administrator of Oracle VM Server for SPARC, must access.
- Disable unnecessary domain manager services.
- Only deploy guest domains of the same security class to one physical platform.
- Ensure that there are no network connections between the administration network of the execution environment and the guest domains.
- Only assign required resources to guest domains.